

ORCA - Online Research @ Cardiff

This is an Open Access document downloaded from ORCA, Cardiff University's institutional repository:https://orca.cardiff.ac.uk/id/eprint/104437/

This is the author's version of a work that was submitted to / accepted for publication.

Citation for final published version:

Calabrese, Erminia, Hlozek, Renée, Battaglia, Nick, Bond, J. Richard, de Bernardis, Francesco, Devlin, Mark J., Hajian, Amir, Henderson, Shawn, Hil, J. Colin, Kosowsky, Arthur, Louis, Thibaut, McMahon, Jeff, Moodley, Kavilan, Newburgh, Laura, Niemack, Michael D., Page, Lyman A., Partridge, Bruce, Sehgal, Neelima, Sievers, Jonathan L., Spergel, David N., Staggs, Suzanne T., Switzer, Eric R., Trac, Hy and Wollack, Edward J. 2014. Precision epoch of reionization studies with next-generation CMB experiments. Journal of Cosmology and Astroparticle Physics 2014 (08), 010. 10.1088/1475-7516/2014/08/010

Publishers page: http://dx.doi.org/10.1088/1475-7516/2014/08/010

Please note:

Changes made as a result of publishing processes such as copy-editing, formatting and page numbers may not be reflected in this version. For the definitive version of this publication, please refer to the published source. You are advised to consult the publisher's version if you wish to cite this paper.

This version is being made available in accordance with publisher policies. See http://orca.cf.ac.uk/policies.html for usage policies. Copyright and moral rights for publications made available in ORCA are retained by the copyright holders.



PRECISION EPOCH OF REIONIZATION STUDIES WITH NEXT-GENERATION CMB EXPERIMENTS

Erminia Calabrese¹, Renée Hložek², Nick Battaglia³, J. Richard Bond⁴, Francesco de Bernardis⁵, Mark J. Devlin⁶, Amir Hajian⁴, Shawn Henderson⁵, J. Colin Hill², Arthur Kosowsky⁷, Thibaut Louis¹, Jeff McMahon⁸, Kavilan Moodley⁹, Laura Newburgh¹⁰, Michael D. Niemack⁵, Lyman A. Page¹¹, Bruce Partridge¹², Neelima Sehgal¹³, Jonathan L. Sievers¹⁴, David N. Spergel², Suzanne T. Staggs¹¹, ERIC R. SWITZER^{15,4}, HY TRAC³, EDWARD J. WOLLACK¹⁵

Draft version August 6, 2014

ABSTRACT

Future arcminute resolution polarization data from ground-based Cosmic Microwave Background (CMB) observations can be used to estimate the contribution to the temperature power spectrum from the primary anisotropies and to uncover the signature of reionization near $\ell=1500$ in the small angular-scale temperature measurements. Our projections are based on combining expected small-scale E-mode polarization measurements from Advanced ACTPol in the range $300 < \ell < 3000$ with simulated temperature data from the full Planck mission in the low and intermediate ℓ region, $2 < \ell < 2000$. We show that the six basic cosmological parameters determined from this combination of data will predict the underlying primordial temperature spectrum at high multipoles to better than 1% accuracy. Assuming an efficient cleaning from multi-frequency channels of most foregrounds in the temperature data, we investigate the sensitivity to the only residual secondary component, the kinematic Sunyaev-Zel'dovich (kŠZ) term. The CMB polarization is used to break degeneracies between primordial and secondary terms present in temperature and, in effect, to remove from the temperature data all but the residual kSZ term. We estimate a 15σ detection of the diffuse homogeneous kSZ signal from expected AdvACT temperature data at $\ell > 1500$, leading to a measurement of the amplitude of matter density fluctuations, σ_8 , at 1% precision. Alternatively, by exploring the reionization signal encoded in the patchy kSZ measurements, we bound the time and duration of the reionization with $\sigma(z_{\rm re}) = 1.1$ and $\sigma(\Delta z_{\rm re}) = 0.2$. We find that these constraints degrade rapidly with large beam sizes, which highlights the importance of arcminute-scale resolution for future CMB surveys.

Subject headings: CMB Experiments, CMB Polarization, Sunyaev-Zeldovich Effect, Reionization

1. INTRODUCTION

¹ Sub-department of Astrophysics, University of Oxford, Keble Road, Oxford OX1 3RH, UK

Department of Astrophysical Science, Peyton Hall, 4 Ivy Lane, Princeton NJ 08544, USA

McWilliams Center for Cosmology, Carnegie Mellon University, Pittsburgh PA 15213, USA

Canadian Institute for Theoretical Astrophysics, University

of Toronto, Toronto, ON, Canada M5S 3H8
⁵ Department of Physics, Cornell University, Ithaca, NY 14853, USA

⁶ Department of Physics and Astronomy, University of Pennsylvania, 209 South 33rd Street, Philadelphia, PA, USA 19104 ⁷ Department of Physics and Astronomy, University of Pitts-

burgh, Pittsburgh, PA, USA 15260

Department of Physics, University of Michigan Ann Arbor, MI 48109, USA

Astrophysics and Cosmology Research Unit, School of Mathematics, Statistics and Computer Science, University of KwaZulu-Natal, Durban 4041, South Africa

Dunlap Institute for Astronomy and Astrophysics, University of Toronto, 50 St. George St., Toronto, ON, M5S 3H4,

¹¹ Joseph Henry Laboratories of Physics, Jadwin Hall, Princeton University, Princeton, NJ 08544, USA

Department of Physics and Astronomy, Haverford College, Hayerford, PA 19041, USA

¹³ Physics and Astronomy Department, Stony Brook University, Stony Brook, NY USA 11794

Astrophysics and Cosmology Research Unit, School of Chemistry and Physics, University of KwaZulu-Natal, Durban 4041, South Africa

¹⁵ NASA/Goddard Space Flight Center, Greenbelt, MD, USA 20771

The Cosmic Microwave Background (CMB) anisotropies have proven to be some of the most powerful probes of the early universe. Most recently, the standard cosmological model has been constrained with high precision by data from the Planck mission (Planck Collaboration I 2013; Planck Collaboration XV 2013; Planck Collaboration XVI 2013), the 9-year data release from the Wilkinson Microwave Anisotropy Probe (WMAP, Bennett et al. 2013; Hinshaw et al. 2013), and high-resolution measurements from the Atacama Cosmology Telescope (ACT, Das et al. 2013; Dunkley et al. 2013; Sievers et al. 2013; Calabrese et al. 2013) and the South Pole Telescope (SPT, Story et al. 2013; Hou et al. 2014). While the CMB temperature anisotropies, both the primordial contributions and the late-time secondary components, have been measured with high precision over a wide range of angular scales, we are entering a new and challenging phase devoted to characterizing the CMB polarization signal. date, the even-parity E-mode polarization signal has been fixed by WMAP low- ℓ data (Bennett et al. 2013) followed at degree scales by DASI (Kovac et al. 2002), BOOMERanG (Montroy et al. 2003, 2006), CBI (Readhead et al. 2004), CAPMAP (CAPMAP Collaboration 2008), QUAD (Brown et al. 2009), QUIET (QUIET Collaboration 2012), BICEP1 (BICEP1 Collaboration 2013), BICEP2 (BICEP2 Collaboration 2014), POLARBEAR (POLARBEAR Collaboration 2014) and ACTPol (Naess et al. 2014) measurements. More precise characterization of the large and intermediate scale (2 < ℓ < 2500) E-modes is expected soon from the Planck team. Evidence for the B-modes, the most challenging observable to measure, was presented recently by BICEP2 (BICEP2 Collaboration 2014) at low multipoles, characterizing primordial polarization, and by the SPTPol and POLARBEAR collaborations (Hanson et al. 2014; POLARBEAR Collaboration 2013a,b, 2014) at intermediate-to-high multipoles, who presented a measurement of the B-modes produced by gravitational lensing.

The next decade will see further improvements in ground-based instruments designed to measure the polarization of the microwave sky with high precision. These observations would be complemented by a future space mission (e.g., Bock et al. 2009; COrE Collaboration 2011; Kogut et al. 2011; Matsumura et al. 2013; PRISM Collaboration 2014) expected to supply cosmic variance limited measurements of the polarization spectrum at very large scales. As recently highlighted in Galli et al. (2014), CMB polarization will provide an important consistency test for temperature observations and will help to pin down cosmological parameters.

In this work we estimate the constraining power of arcminute resolution polarization data and make use of it to break degeneracies between primordial and secondary terms present in temperature anisotropies. We investigate how, by estimating the primordial cosmology with expected small-scale polarization data, one can for the first time use the measured temperature fluctuations at $\ell > 1500$ to directly probe the wide range of astrophysical processes affecting the temperature spectrum after the epoch of decoupling. In particular, we focus on the only source of secondary temperature anisotropies degenerate in frequency space with the CMB, namely the kinematic Sunyaev-Zel'dovich (kSZ) effect (Sunyaev & Zel'dovich 1980). This method can be more generally applied to any non-parametric component which does not correlate between temperature and polarization.

We anticipate many small-scale measurements of CMB polarization in the coming years. As an example, we discuss Advanced ACTPol (AdvACT), a new receiver for the Atacama Cosmology Telescope designed to probe small-scale polarization. ACT is a 6-meter off-axis Gregorian telescope located on Cerro Toco in the Atacama desert of northern Chile, at an elevation of 5190 meters. The ACT temperature survey operated from 2008 until 2010 (Swetz et al. 2011). The instrument was subsequently upgraded and is currently observing with the ACTPol receiver (Niemack et al. 2010). Based on projected improvements of the existing ACTPol camera we consider a possible extension of the ACTPol project, AdvACT, providing a combination of high resolution and sensitivity, and wide frequency and sky coverage. AdvACT is designed to address a wide range of cosmological goals from primordial B-modes to SZ science. A complete description will appear in a future paper, in this work we concentrate on the science coming from enabling a cosmic variance limited measurement of the E-mode polarization spectrum out to $\ell \approx 2000$.

The paper is organized as follows. In Sec. 2 we review the basic physics of CMB polarization and its coupling with CMB temperature. In Sec. 3 we describe simulations of temperature and polarization observations based on predictions of the full-mission Planck sensitivity and

the expected AdvACT EE sensitivity. Sec. 4 reports the derived prediction of the high- ℓ temperature power spectrum. In Sec. 5 we investigate the sensitivity of the temperature data at high multipoles to constrain secondary anisotropies, focusing on the kinematic Sunyaev-Zel'dovich component, and using it to probe the reionization history of the universe. We discuss the results and conclude in Sec. 6.

2. CMB TEMPERATURE-POLARIZATION COUPLING

The balance between gravity and photon pressure generates acoustic oscillations in the photon-baryon plasma in the early universe. According to the gravitational instability paradigm, the CMB temperature anisotropies caused by the acoustic oscillations are sourced by primordial fluctuations in the density of the early universe. The anisotropies we observe at the recombination epoch then encode integrated information about the density perturbations that are produced at reheating and grow until decoupling. In addition, the variations in the plasma velocities at decoupling leads, via Thomson scattering, to a pattern of linear polarization on the CMB anisotropies themselves (e.g., Bond & Efstathiou 1984; Zaldarriaga & Harari 1995; Kamionkowski et al. 1997; Seljak & Zaldarriaga 1996; Zaldarriaga & Seljak 1997; Hu & White 1997a,b). The degree of linear polarization is proportional to the local quadrupole anisotropy of the incident photons when they last scatter (Zaldarriaga & Harari 1995; Hu & White 1997a,b).

As long as the CMB photons are tightly coupled to the charged electrons, only monopole and dipole fluctuations are generated. A quadrupole moment arises later through free-streaming as photons begin to decouple very near the surface of last scattering. CMB polarization therefore probes a narrow redshift window, directly characterizing the time and duration of the decoupling epoch. The evolution of the free electron density during late-time cosmic reionization also imprints an anisotropy in the CMB polarization pattern (see e.g. Hu & White 1997b).

In contrast toobservations of temperature anisotropies, CMB polarization measurements have the power to isolate and characterize specific epochs, such as the epochs of recombination and late-time reionization, because the polarization depends on the free-electron density at that epoch. Measurements of CMB polarization will then help in constraining cosmological parameters affecting those epochs and hence break degeneracies present when considering only temperature data, increasing the precision of cosmological estimates (see Galli et al. 2014, and references therein). Moreover, the exact properties of the polarization pattern depend on the mechanism that produced the temperature anisotropies, which aids in distinguishing the scalar, vector, or tensor nature of the primordial fluctuations.

In the presence of scalar perturbations, only temperature anisotropies and E-modes of polarization are produced. A non-zero coupling then holds only between the T and E field, while the curl-type B-mode component vanishes. The temperature and E polarization spectra are given by (see Zaldarriaga & Seljak (1997) and refer-

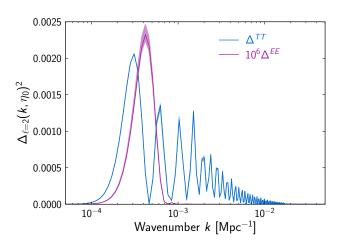


FIG. 1.— Temperature (blue) and polarization (purple) quadrupole transfer functions. The solid lines show the transfer functions corresponding to the Planck 2013 base_planck_lowLike_highL best-fit cosmological model, while the bands show the transfer functions computed for $\Omega_b h^2$ at the left- and right-most 2σ range allowed by the Planck dato. This shows how particularly the polarization transfer function constrains the cosmological model, allowing one to predict the temperature transfer function (and thus the angular power spectrum) using EE data.

ences therein)

$$C_{\ell}^{TT} = (4\pi)^2 \int k^2 dk P(k) \left[\Delta_{\ell}^{TT}(k, \eta_0) \right]^2$$

$$C_{\ell}^{EE} = (4\pi)^2 \int k^2 dk P(k) \left[\Delta_{\ell}^{EE}(k, \eta_0) \right]^2, \qquad (1)$$

where P(k) is the primordial three-dimensional power spectrum in terms of wavenumber k. $\Delta_{\ell}^{TT}(k,\eta_0)$ and $\Delta_{\ell}^{EE}(k,\eta_0)$ are the transfer functions at the present conformal time η_0 , written as

$$\Delta_{\ell}^{TT}(k,\eta_0) = \int_0^{\eta_0} d\eta S_T(k,\eta) j_{\ell}(k(\eta_0 - \eta))$$

$$\Delta_{\ell}^{EE}(k,\eta_0) = \sqrt{\frac{(\ell+2)!}{(\ell-2)!}} \int_0^{\eta_0} d\eta S_E(k,\eta) j_{\ell}(k(\eta_0 - \eta)),$$
(2)

with geometric dependence encoded by the j_{ℓ} spherical Bessel functions. Cosmological dependence is encoded by $S_T(k,\eta), S_E(k,\eta)$, the source terms of the temperature and E-mode polarization respectively.

The temperature and polarization transfer functions are themselves strong functions of the underlying cosmological parameters, and hence each independently constrains the underlying cosmology.

Each source term in Eq. 2 is the same for all multipoles and only depends on photon moments up to $\ell=4$ (Seljak & Zaldarriaga 1996). Specifically, the derivation in Zaldarriaga & Harari (1995) shows that in the tight coupling approximation $S_E(k,\eta)$ can be directly related to the temperature quadrupole which is, in turn, produced by the free-streaming of the temperature dipole in the last few photon-electron scatterings, and is proportional to the temperature dipole and the width of the last scattering surface. By constraining the polarization transfer functions one then can in fact 'reverse' this process and

Experiment	Channel	Θ_{FWHM}	Map Noise
	[GHz]	[arcmin]	$[\mu K-arcmin]$
Planck	70	14	180 a
	100	10	65
	143	7.1	43
	217	5.0	65
$f_{\rm sky} = 0.8$			
AdvACT	90	2.2	7.8
	150	1.3	6.9
	230	0.9	25
$f_{sky}=0.5$			

^aPlanck nominal mission map noise. We use scaled versions of Planck's pre-launch estimates of sensitivity, well aware that the full mission, in flight, values may differ from them to some degree.

TABLE 1
PROJECTED PLANCK AND ADVACT PROPERTIES USED FOR THE
ESTIMATES IN THIS PAPER.

use the CMB E-mode polarization pattern as a tracer of the underlying primordial temperature anisotropies. That is, the cosmology determined from the polarization power spectrum in effect predicts the temperature power spectrum. Fig. 1 shows the TT and EE quadrupole transfer functions, both fully specified by a given cosmological model.

An advantage of this method is that, although several galactic and extragalactic foregrounds contribute significantly to temperature anisotropies, a small fraction of sources is polarized leading to polarization measurements, and a cosmological reconstruction, that are less contaminated.

3. SIMULATED DATA

It is anticipated that AdvACT will report a cosmic variance-limited measurement of the E-mode polarization spectrum out to $\ell\approx 2000$ observing half the sky (see Fig. 2). In this work we consider AdvACT EE measurements in the range $300<\ell<3000$ and supplement this data with the expected full mission Planck temperature measurements in the range $2<\ell<2000$. We do not include Planck polarization data as this work focuses on the power of arcminute-resolution EE data to predict the small-scale temperature spectrum.

We simulate the Planck full mission TT and AdvACT EE polarization spectra, using a reference fiducial cosmology based on the base_planck_lowl_lowLike_highL from the Planck 2013 results (Planck Collaboration XVI We rescale the Planck nominal sensitivities (Planck Collaboration 2006) to the expected full mission performances considering ~30 months of observation (Planck Collaboration I 2013); we consider only the combination of frequency channels optimal for cosmological analyses: 70, 100, 143 and 217 GHz, and we adopt a sky coverage of 80%. For the AdvACT E-mode projected data we assume a total scan area of 20000 deg² (corresponding to a sky fraction $f_{\rm sky}=0.5$) across the cosmological frequency channels 90, 150 and 230 GHz. To evaluate the AdvACT polarization sensitivities we rescale the temperature sensitivities by a factor of $\sqrt{2}$. The experimental specifications for both experiments are reported in Table 1, while Fig. 2 shows the spectra and the noise levels for the simulated data. For a single frequency, the

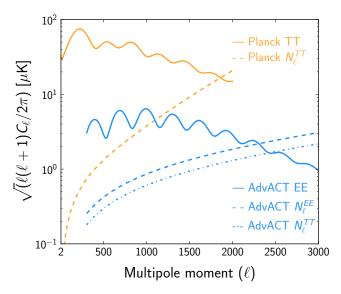


Fig. 2.— Simulated Planck temperature and AdvACT polarization observations with relative noise levels.

error for the $\ell^{\rm th}$ bin is

$$N_{\ell} = \sigma_0^2 \exp(\ell(\ell+1)\Theta_{\text{FWHM}}^2/(8\ln 2))/(4\pi)$$
 (3)

where σ_0 is the map noise and $\Theta_{\rm FWHM}$ is the beam full width half-maximum.

While there is a non-negligible overlap in sky coverage between the two experiments, we estimate the correlations between the AdvACT EE and Planck TT spectra to be less than 10% and neglect them in this analysis. Moreover, ignoring correlations between TT and EE is in fact more conservative as those correlations would reduce the cosmic variance and may lead to tighter constraints.

In Sec. 5 we will introduce simulated AdvACT TT observations, selecting $300 < \ell < 3000$. The corresponding temperature noise for AdvACT is then also shown in Fig. 2.

4. PREDICTING TEMPERATURE FROM POLARIZATION

Assuming that multi-frequency observations will provide a foreground cleaned temperature dataset and that the small-scale polarization data will contain negligible contamination from foregrounds, in this Section we constrain the contribution to the TT power spectrum from primordial anisotropies without accounting for residual foreground levels. That is, we predict a foregroundfree temperature spectrum from a measured polarization spectrum. Our assumption is further supported by the selected ℓ range in both temperature and polarization data. The primary CMB temperature fluctuations dominate the microwave measurements at $\ell < 2000$ (Reichardt et al. 2012; Dunkley et al. 2013; Planck Collaboration XVI 2013). In polarization we instead expect polarized galactic dust contamination at very low multipoles ($\ell < 300$) and emission from polarized Poisson sources at very high multipoles ($\ell > 3000$) (Naess et al. 2014).

We consider a spatially flat Λ CDM base model described by six cosmological parameters: the baryon and cold dark matter densities, $\Omega_b h^2$ and $\Omega_c h^2$; the angular scale of the acoustic horizon at decoupling, θ_A ; the reionization optical depth, τ ; and the amplitude and the

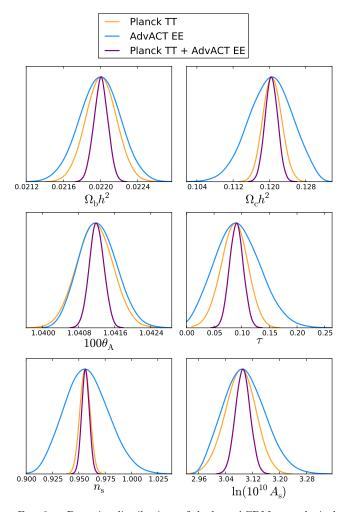


Fig. 3.— Posterior distributions of the base ΛCDM cosmological parameters derived from simulated Planck temperature data alone (orange), AdvACT EE data (blue), and their combination (purple).

scalar spectral index of primordial adiabatic density perturbations, $A_{\rm s}$ and $n_{\rm s}$ at a pivot scale $k_0=0.05~{\rm Mpc}^{-1}$. We use the dataset described above to estimate the aforementioned cosmological parameters, using the standard MCMC technique and calling the exact likelihood routine implemented in the publicly available cosmomc (Lewis & Bridle 2002) package.

In Fig. 3 we compare the estimated posterior distributions of the base cosmological parameters. Note that since we do not include low- ℓ polarization data, the EE data alone do not constrain n_s and $\Omega_c h^2$ well. However, the clean measurement of the high-order acoustic peaks in EE traces out the overall shape of the spectrum well and is thus especially good in constraining θ_A , fixed by the positions of the peaks. Notably, the accurate measurement of the high- ℓ damping region of the spectrum, and hence of the CMB gravitational lensing effect, helps in breaking the degeneracy between A_s and τ , for both Planck and AdvACT. More generally, considering both datasets leads to a factor of roughly $\sqrt{2}$ improvement in parameter constraints, because most parameters are dominated by cosmic variance at these sensitivities. Similar conclusions were drawn in Rocha et al. (2003) and Galli et al. (2014).

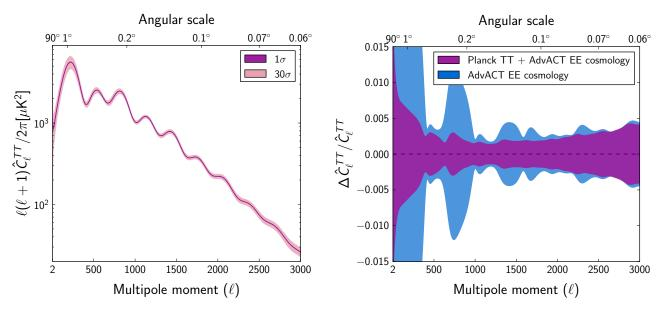


Fig. 4.— Left: Predicted contribution to the temperature power spectrum from primordial anisotropies obtained from the Planck TT + AdvACT EE cosmology. We report the 1σ band uncertainty of the mean extracted temperature and, for a better visualization, the same band enlarging the errors by a factor of 30. Right: zoom on the 1σ band uncertainty after subtracting the mean extracted \hat{C}_{ℓ}^{TT} per \hat{C}_{ℓ}^{TT} , i.e. the fractional error in the recovered \hat{C}_{ℓ}^{TT} . We compare the Planck TT + AdvACT EE predicted error on \hat{C}_{ℓ}^{TT} with the same error band obtained using AdvACT EE only cosmology. At small scales, $\ell > 2200$, the estimate is dominated by AdvACT.

4.1. Predicting the underlying primary TT power

In addition to simply constraining cosmological parameters we take a further step and use the inferred cosmology to predict the underlying primary temperature power that a small-scale polarization experiment should see. We generate a predicted temperature spectrum, \hat{C}_{ℓ}^{TT} , by estimating the primordial temperature spectrum for each ℓ at each step in the MCMC Planck TT + AdvACT EE chain. We then extract the mean and covariance of the \hat{C}_{ℓ}^{TT} chain, as shown in Fig. 4. The mean \hat{C}_{ℓ}^{TT} is shown with a 1σ band of uncertainty (the diagonal of the covariance) in the left panel; the constraint is so tight that it can only be seen by enlarging the error band, as shown with the 30σ band. The covariance between the \hat{C}_{ℓ}^{TT} at adjacent ℓ values vanishes, given that we are using a large fraction of the sky. In the right panel we zoom on the 1σ band uncertainty by presenting the mean-subtracted band per \hat{C}_{ℓ}^{TT} . The predicted underlying CMB temperature is bounded within a 0.5% uncertainty region at high multipoles, where AdvACT dominates the constraints.

In the right hand panel of Fig. 4 we compare the 1σ uncertainty band described above with the equivalent band obtained using a cosmological model derived from the AdvACT EE measurements only (e.g., ignoring Planck TT data). As expected the \hat{C}_{ℓ}^{TT} spectrum is poorly constrained at low multipoles ($\ell < 300$), due to the fact that we do not consider EE data on large scales 16. The constraining power of AdvACT increases with multipole, at high multipoles, $\ell > 2200$, the spectrum uncertainty is dominated by the EE polarization constraints.

4.2. Tests of robustness

 16 AdvACT is expected to report data below $\ell=300$ but in this paper we considered only small-scale measurements.

In order to confirm the robustness of our technique, we consider different combinations of data and theoretical assumptions made in performing the \hat{C}_{ℓ}^{TT} prediction.

- As mentioned above we tested for the dependence of the extraction on the Planck dataset. We have shown in the right panel of Fig. 4 that the TT small-scale predictions are dominated by AdvACT EE data at multipoles \(\ell > 2200. \)
- We checked for the dependence of the extraction on gravitational lensing of the CMB by analysing only unlensed scalar power spectra. Assuming a perfect de-lensing pre-processing of the data, one would expect a more definite measurement of the amplitude and position of the acoustic peaks. However, when assuming unlensed spectra in our extraction of \hat{C}_{ℓ}^{TT} , we find a negligible improvement in the extracted spectrum over the whole angular range. The error on the predicted power spectrum increases at most by 0.2σ when including the effects of lensing. Switching the lensing smearing of the acoustic peaks on or off will increase or decrease the error band slightly but will not bias the reconstructed spectrum.
- We checked for the dependence of the extracted spectrum on the cosmological model.
 - In addition to the base Λ CDM model, we considered a one parameter extension by letting the effective number of relativistic species, $N_{\rm eff}$, vary. The relativistic particle content affects the CMB high- ℓ damping tail and hence will increase the uncertainty in the AdvACT-dominated region. In this case, the 1σ estimated uncertainty band broadens by about

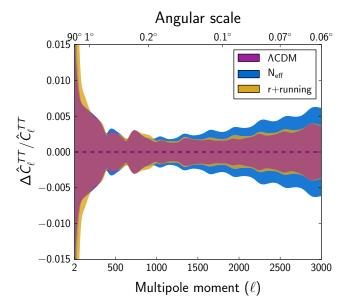


FIG. 5.— Fractional error band on the predicted \hat{C}_{ℓ}^{TT} from the Planck TT + AdvACT EE cosmology comparing the predicted \hat{C}_{ℓ}^{TT} assuming the standard Λ CDM model (purple band) or: varying the effective number of relativistic species N_{eff} (blue band); varying the tensor-to-scalar ratio r and the running of the spectral index (orange band).

10-30% for multipoles in the range $1000 < \ell < 3000$ (see the blue band in Fig. 5).

– In light of the recent results from BICEP2 (BI-CEP2 Collaboration 2014) we also opened the parameter space allowing the tensor-to-scalar ratio r and the running of the spectral index to vary. As expected (see the orange band in Fig. 5), adding these two parameters increases the uncertainty at very low multipoles ($\ell < 200$), with no effect on the science case at high- ℓ as investigated in this paper.

5. REVEALING THE KINEMATIC SUNYAEV-ZEL'DOVICH SPECTRUM

Estimating the contribution to the temperature power spectrum from primordial anisotropies that a small-scale CMB experiment would infer from its polarization data allows one to break degeneracies between primordial and secondary contributions present in temperature observations, and to directly probe the wide range of astrophysical processes affecting the temperature spectrum at high multipoles. Broad frequency coverage is a feature of both the Planck and expected AdvACT results, and is crucial to reduce the contamination from astrophysical foregrounds, such as the cosmic infrared background (CIB, e.g., Puget et al. 1996), radio point sources, the thermal Sunyaev-Zel'dovich (tSZ) effect (Sunyaev & Zel'dovich 1970), and galactic dust and synchrotron emission. All these foregrounds can be separated out from the primordial CMB anisotropies because they have spectral signatures that differ from the CMB. The only residual component completely degenerate in frequency space with the CMB is the diffuse kinematic Sunyaev-Zel'dovich (kSZ) emission (Sunyaev & Zel'dovich 1980), which has a blackbody spectrum with a predicted contribution at $\ell = 3000$

of a few μ K² (Reichardt et al. 2012; Dunkley et al. 2013; Sievers et al. 2013; Planck Collaboration XVI 2013).

The SZ effect is caused by the inverse-Compton scattering of low energy CMB photons off the high energy electrons in galaxy clusters. While the tSZ effect results from scattering off hot electrons and depends on integrated electron pressure along the line of sight, the kSZ effect is due to the peculiar motion of the electrons and scales with the electron momentum. The kSZ power is expected to have a low-redshift contribution, namely the homogeneous kSZ, sourced by perturbations in the free electron density after reionization and caused by the peculiar velocity of the intergalactic medium and unresolved galaxy clusters (Ostriker & Vishniac 1986). An additional high-redshift component is sourced by fluctuations in the ionized fraction as well as the electron density during reionization. We call this high-redshift component the patchy kSZ (e.g., Knox et al. 1998; Gruzinov & Hu 1998; McQuinn et al. 2005; Iliev et al. 2007).

$5.1. \ kSZ \ extraction$

We now want to extend our temperature dataset to investigate secondary anisotropies affecting the TT spectrum at high multipoles. Using the specifications introduced in Sec. 4 we then take as temperature measurements the expected small-scale AdvACT TT data, in the range $300 < \ell < 3000$. As we are using higher multipoles, we also consider foreground contamination in the TT spectrum and include emission from the kSZ effect. As mentioned before, assuming efficient cleaning from observations at many frequencies, the kSZ is the only residual secondary component present in the data. To reveal the kSZ power present in small-scale temperature measurements we: i) consider the kSZ to give a negligible contribution to the polarization and assume that the EE spectrum predicts the primary high- ℓ TT as shown in the previous Section; ii) constrain at the same time the primary CMB fluctuations and the kSZ contributions using simulated AdvACT temperature and polarization observations. The constraining power for primordial CMB coming from EE will break degeneracies between primordial and secondary temperature anisotropies and then unveil the kSZ terms. The kSZ extraction is possible given that the remaining underlying primary CMB uncertainty is negligible in power compared to kSZ at $\ell > 1500$. We show this in Fig. 6, where we report the residual power between one realization of the AdvACT TT spectrum and the kSZ signal (allowing for two models) with respect to the predicted primary CMB-only TT power extracted from the Planck TT + AdvACT EE cosmology. The kSZ clearly dominates over the CMB-only at high multipoles.

We include two contributions for the kSZ, namely:

1. $Homogeneous\ kSZ$

This first low-redshift component assumes a model with instantaneous reionization, presented in Battaglia et al. (2010) and derived from hydrodynamic simulations described in Battaglia et al. (2012). The predicted amplitude of the signal in $\ell(\ell+1)C_{\ell}/2\pi$ at $\ell=3000$ from the simulations is h-A_{kSZ} = 1.5 μ K² for homogeneous reionization at z=10 in a $\sigma_8=0.8$ cosmology, the value of σ_8 assumed in our simulations. We note that the

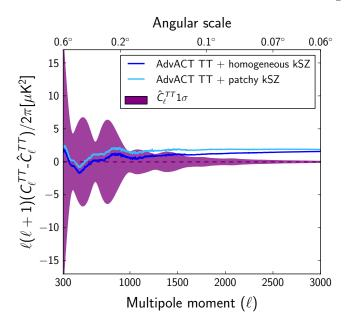


FIG. 6.— Residual power in the simulated AdvACT TT + kSZ components with respect to the predicted TT from the Planck TT + AdvACT EE cosmology. The blue lines are one realization of the data including homogeneous (dark blue) or patchy (light blue) terms, while the purple band is the error on the predicted TT spectrum derived in the previous Section. At multipoles $\ell > 1500$ the kSZ signal is well above the error on the predicted primordial TT spectrum.

amplitude of this template is sensitive to the characteristics and assumptions of the simulations. For example, if we follow the scaling relations derived in Shaw et al. (2012), which account for simulation box size and for a change in the instantaneous redshift of reionization (from z=10 down to z=5.5), then we find h-A_{kSZ} = 1.65 μ K² for this particular homogeneous kSZ template.

2. Patchy kSZ

We also consider the patchy kSZ signal at high redshift described in Battaglia et al. (2013) where the assumption of instantaneous reionization is relaxed. The patchy template has a predicted amplitude at $\ell=3000$ of p-A_{kSZ} = 1.8 μ K², which accounts for all the z>5.5 kSZ contributions, and no additional scaling is needed.

The actual kSZ constraining power of small-scale temperature data is shown in Fig. 7, where we report the total power expected in 150 GHz CMB maps assuming most foregrounds have been cleaned out, computed as

$$C_{\ell}^{\text{meas}} = C_{\ell}^{\text{CMB}} + C_{\ell}^{\text{kSZ}} + C_{\ell}^{\text{Dust}} + N_{\ell}, \qquad (4)$$

where the CMB contribution is the Planck 2013 base_planck_lowLike_highL cosmology. For the kSZ signal we account for homogeneous and patchy components contributing jointly with a combined amplitude of 1.5 $\mu \rm K^2 + 1.8~\mu \rm K^2 = 3.3~\mu \rm K^2$ at $\ell = 3000$. We assume the cleaning using dusty high frequency channels leaves a residual Poisson dust power of 1 $\mu \rm K^2$ at $\ell = 2500$ (Spergel et al. 2013), and the noise level is obtained assuming a map noise of 8 $\mu \rm K$ -arcmin for a beam resolution $\Theta_{\rm FWHM} = 1.3'$ after foreground cleaning.

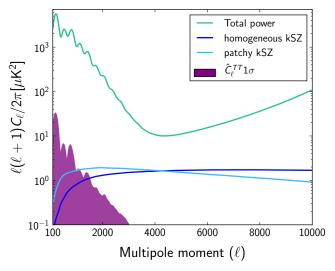


Fig. 7.— The expected measured power at 150 GHz (green line) given by Eq. 4 and computed from Planck 2013 base_planck_lowL_lowLike_highL cosmology, a combined kSZ signal contributing a total of 3.3 $\mu\rm K^2$ at $\ell=3000$, residual dust power at a level of 1 $\mu\rm K^2$ at $\ell=2500$, and map noise of 8 $\mu\rm K$ -arcmin after foreground cleaning for a beam resolution of 1.3′. It is compared to the 1σ uncertainty on the CMB temperature predicted by the combined Planck TT + AdvACT EE cosmology (purple band) and the theoretical kSZ signals (blue and cyan curves). The kSZ models are above the CMB uncertainty for $\ell>1500$ and, after subtracting the primordial CMB, are the main terms in the power in the region $2000 < \ell < 6000$, before noise starts to dominate.

Fixing the cosmology with small-scale polarization data, we in effect remove the primordial CMB contribution from temperature fluctuations. Then the high multipoles of the expected AdvACT TT data should provide a clean and definitive measurement of the kSZ signal, particularly in the minimum variance region $2000 < \ell < 6000$. At $\ell > 1500$ the kSZ contributions are the main terms in the total power before noise starts to dominate.

5.2. Measuring homogeneous kSZ

To quantify this detection of the kSZ signal, we add the homogeneous kSZ signal to the simulated CMB signal, and an additional amplitude for the kSZ power at $\ell = 3000$ to the fitted parameters in the MCMC analysis. We report the constraint on the homogeneous kSZ amplitude in Fig. 8 and in particular we investigate the impact of the beam size on the detection. The constraint on the amplitude of the kSZ signal degrades considerably as one deviates from the projected beams of AdvACT, moving from a 15σ detection with the assumed beams, $\sigma(h-A_{kSZ})=0.1$, to a completely unconstrained amplitude with beams that are 4 times larger than the baseline values. Indeed, a larger beam will raise the tail of the total power significantly in the regime where the CMB TT signal is decaying, removing the minimum variance window in multipole space where the kSZ can be constrained $(2000 < \ell < 6000, \text{ see Fig. 7})$ entirely.

Independence of the amplitude constraint on the cosmological model was tested by varying $N_{\rm eff}$: we found nearly identical limits.

The h-kSZ modelling is dependent on the underlying cosmology used in the simulations (Shaw et al. 2012). Following the scaling relations and applying the cosmological corrections derived in Shaw et al. (2012) we can

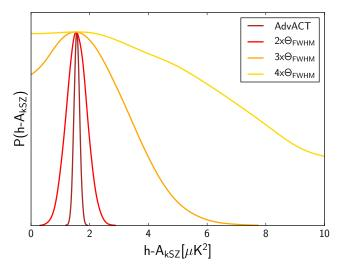


FIG. 8.— Marginalized 1D posteriors of the homogeneous kSZ power at $\ell=3000$ plotted for an expected AdvACT beam, and for instruments with comparable sensitivity but 2, 3, and 4 times larger beam sizes. Larger beams dramatically reduce constraints on secondary foreground parameters.

translate the h-kSZ power at $\ell=3000$ into cosmological constraints. In particular, the amplitude of matter fluctuations on 8 h^{-1} Mpc scales, σ_8 , varies the overall amplitude of the h-kSZ signal. For the template used in this work

h-A_{kSZ}
$$\propto 1.65 \left(\frac{\sigma_8}{0.8}\right)^{4.46} \mu K^2$$
. (5)

Analysing the simulated AdvACT data (including a h-kSZ component) results in a relative error on the matter fluctuations of $\sigma(\sigma_8)/\sigma_8 = 0.01$.

5.3. Measuring patchy kSZ

The patchy kSZ power spectrum amplitude and multipole shape depends on the time and duration of reionization. Limits on the reionization epoch from kSZ were first reported from SPT (Zahn et al. 2012) and ACT (Sievers et al. 2013) small-scale temperature data.

If current theoretical models are correct, this reionization signal should be detectable at high significance with future ground-based CMB probes. Removing the homogeneous contribution we can translate the p-kSZ amplitude, as we expect it to be measured by AdvACT with $\sigma(\text{p-A}_{kSZ})$ =0.1, into a limit on the mean redshift and duration of reionization, z_{re} and Δz_{re} respectively, following Battaglia et al. (2013)

$$\text{p-A}_{\rm kSZ} = 2.03 \Big[\Big(\frac{1+z_{\rm re}}{11} \Big) - 0.12 \Big] \Big(\frac{\Delta z_{\rm re}}{1.05} \Big)^{0.51} \mu \text{K}^2 \,. \eqno(6)$$

The definitions for the duration of reionization and redshift of reionization are $\Delta z_{\rm re} \equiv z(x_{\rm i}=25\%)-z(x_{\rm i}=75\%)$ and $z_{\rm re} \equiv z(x_{\rm i}=50\%)$, respectively. Here $x_{\rm i}$ is the ionization fraction of hydrogen. We note that Eq. 6 is specific to the models in Battaglia et al. (2013) and is valid for $\Delta z_{\rm re}>0.2$; other models of reionization that produce large asymmetries in $x_{\rm i}$ will deviate from this scaling relation (Park et al. 2013). Additionally, the shape of the patchy kSZ power spectrum is affected by $\Delta z_{\rm re}$ (Zahn et al. 2012; Mesinger et al. 2012; Battaglia et al. 2013). This precise power spectrum shape is model

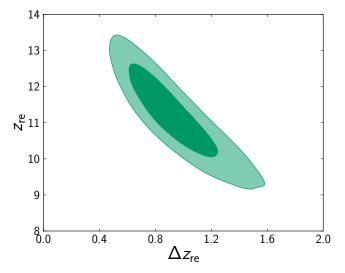


Fig. 9.— Marginalized 2D contours at the 68 and 95% confidence level in the $\Delta z_{\rm re} - z_{\rm re}$ plane as expected from AdvACT temperature and polarization observations in the range 300 $< \ell <$ 3000.

dependent, but to first order it is a function of the angular size of the ionized regions at $z_{\rm re}$. In general, for smaller $\Delta z_{\rm re}$ values these ionized regions are larger, thus, the power spectrum peaks on larger scales. The opposite follows for larger $\Delta z_{\rm re}$ values.

Fig. 9 shows the derived limits on the reionization parameters; the constraints on the optical depth from expected AdvACT data bound the reionization redshift with uncertainty $\sigma(z_{\rm re})=1.1$, while p-A_{kSZ} gives $\sigma(\Delta z_{\rm re})=0.2$. The figure is constructed by using Eq. 6 and converting the optical depth, τ , and p-A_{kSZ} into the quantities shown. For a fixed amplitude of p-A_{kSZ}, an extension of the duration of the reionization can be compensated with a decrement in the reionization redshift. Information on the optical depth breaks the degeneracy since τ is very sensitive to the mean redshift of reionization but not to its duration.

A significant kSZ detection will allow us to place constraints on the physics of reionization, opening up the window on the universe at intermediate epochs. This will be independent and complementary to the other reionization experiments such as those which are optimized to observe the hyperfine transition of neutral hydrogen (known as the 21 cm emission). In principal the measurements of the redshifted 21-cm power spectrum will provide tomographic measurements of reionization. However, due to the non-trivial complications of foreground removal, the current 21-cm experiments have placed upper limits on the power spectrum (e.g. Paciga et al. 2013; Parson et al. 2013) that are an order of magnitude higher than theoretical predictions. Thus, high-resolution polarized CMB experiments are well-positioned to improve on the constraints already in place from CMB temperature-only constraints (Zahn et al. 2012; Sievers et al. 2013).

5.4. Going to lower multipoles

The combination of small-scale temperature and polarization data as considered in this work constrains the optical depth with a $\sigma(\tau)=0.011$, comparable to current WMAP measurement ($\sigma(\tau)=0.013$) from low- ℓ polarization. If the proposed AdvACT measurements can be

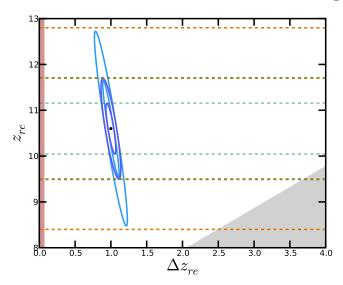


Fig. 10.— 2D contours at the 68 and 95% confidence level in the $\Delta z_{\rm re}-z_{\rm re}$ plane as expected from AdvACT TT including patchy kSZ in combination with WMAP (light blue), or $10 < \ell < 3000$ AdvACT EE (dark blue) τ estimates. The orange and light green dashed lines report the 1 and 2σ limits on $z_{\rm re}$ from WMAP and AdvACT EE respectively. The brown and grey excluded regions are obtained from 21-centimetre line of atomic hydrogen and Gunn-Peterson Lyman- α absorption lines observations, respectively.

extended in multipole space down to $\ell = 10$, we estimate an uncertainty in τ of 0.006, although measuring such large scales may be challenging. This factor of 2 reduction in the uncertainty in τ informs our understanding of the epoch of reionization yielding $\sigma(z_{\rm re}) = 0.5$ and $\sigma(\Delta z_{\rm re}) = 0.07$, as shown in Fig. 10. We report in Fig. 10 Fisher matrix calculations propagating the shape and amplitude of the patchy kSZ model in combination with priors on the optical depth. The light blue contours report the region bounded by a τ estimate from WMAP (i.e. assuming $\sigma(\tau) = 0.013$) in combination with AdvACT TT patchy kSZ, while the dark blue region shows the better limits that would result from measuring τ using AdvACT EE data at $10 < \ell < 3000$. The dashed curves project the 1 and 2σ errors on $z_{\rm re}$ from WMAP (orange) and AdvACT (light green). We compare with other astrophysical limits reporting the excluded regions by the 21-centimetre line of atomic hydrogen (Bowman & Rogers 2010) (brown band) and Gunn-Peterson Lyman- α absorption lines (Fan et al. 2006) (grey band).

6. DISCUSSION

The upcoming measurements of CMB polarization will provide both an independent confirmation of the gravitational instability picture for structure formation and a useful consistency check on the temperature observations; it will also offer constraining power for the cosmological model. Future small-scale CMB experiments will build on the successes of the current suite of ground-based CMB probes such as ACT to provide high resolution and sensitivity measurements of the small-scale

CMB polarization over a wide frequency and sky coverage. In this paper we illustrated the power of future arcminute resolution polarization data, using as an example expected data from a possible extension of the ACTPol project, AdvACT, in predicting the contribution to the high- ℓ tail of the CMB temperature spectrum from primordial anisotropies. In addition, combining future AdvACT EE data with expected full mission Planck temperature data yields tight constraints on the cosmological model, bounding the damping tail of the CMB to exquisite precision.

The expected precision with which a future experiment like AdvACT will measure the EE polarization spectrum will usher in a new epoch for CMB cosmology. By estimating the primordial cosmology with small-scale polarization measurements, one can also use the measured small-scale temperature to probe the wide range of astrophysical processes affecting the temperature spectrum in the high multipole region directly. The broad frequency coverage provided by Planck observations and future AdvACT data will separate out most of the secondary galactic and extra-galactic emissions contributing to the temperature data. The bound on the primordial power coming from polarization data will then unveil residual emissions. In this work we have assumed an efficient cleaning of all foregrounds except the only secondary component degenerate in frequency space with the lensed primary fluctuations and hence left after cleaning, namely the kSZ term. We note that a non-perfect cleaning will increase the uncertainty of the kSZ signal measurement, however we have shown that a window in the multiple space region $2000 < \ell < 6000$ where the kSZ dominates the total power will provide a definitive measurement of this signal.

We estimate a 15σ detection of the diffuse, homogeneous kSZ signal from AdvACT small-scale temperature data leading to a measurement of the amplitude of matter density fluctuations, σ_8 , at 1% precision. Alternatively, using the reionization signal encoded in the patchy kSZ measurements we also predict bounds on the time and duration of reionization, with uncertainty $\sigma(z_{\rm re})=1.1$ and $\sigma(\Delta z_{\rm re})=0.2$ respectively. We find that these kSZ detections are strongly dependent on sensitivity and beam size, highlighting the importance of future CMB surveys with arcminute-scale resolution.

We acknowledge Graeme Addison and Sigurd Naess for useful discussions. This work was supported by the U.S. National Science Foundation through awards AST-0408698 and AST-0965625 for the ACT project, as well as awards PHY-0855887 and PHY-1214379. Funding was also provided by Princeton University, the University of Pennsylvania, and a Canada Foundation for Innovation (CFI) award to UBC. ACT operates in the Parque Astronómico Atacama in northern Chile under the auspices of the Comisión Nacional de Investigación Científica y Tecnológica de Chile (CONICYT). Funding from ERC grant 259505 supports EC and TL. HT is supported by grants NASA ATP NNX14AB57G and NSF AST-1312991. EC thanks Princeton Astrophysics for hospitality during this work.

REFERENCES

Battaglia, N., Natarajan, A., Trac, H., Cen, R., and Loeb, A., ApJ, 776, 83 (2013), arXiv:1211.2832

Bennett, C.L., et al. [WMAP Collaboration], Astrophys. J. Suppl. 208, 20 (2013), arXiv:1212.5225

BICEP1 Collaboration (2013), arXiv:1310.1422

BICEP2 Collaboration (2014), arXiv:1403.3985

Bock, J., et al. [EPIC-IM Collaboration], (2009) arXiv:0906.1188 Bond, J.R., & Efstathiou, G., ApJ, 285, L45 (1984)

Bowman, J. D., & Rogers, A. E. E., Nature, 468, 796 (2010), arXiv:1209.1117

Brown, M. L., et al. [QUaD Collaboration], ApJ, 705, 978 (2009), arXiv:0906.1003

Calabrese, E., Hlozek, R., et al., Phys. Rev. D, 87, 10, 103012 (2013), arXiv:1302.1841

CAPMAP Collaboration ApJ, 684, 771-789 (2008), arXiv:0802.0888

COrE Collaboration, arXiv:1102.2181

Das, S., Louis, T., Nolta M. R., et al., arXiv:1301.1037

Dunkley, J., Calabrese, E., Sievers, J. L., et al., JCAP 07, 025, (2013), arXiv:1301.0776

Fan, X.-H., Carilli, C. L., and Keating, B. G., Ann. Rev. Astron. Astrophys. 44 (2006) 415, arXiv:0602375

Galli, S., Benabed, K., Bouchet, F., Cardoso, J.-F., Elsner, F., Hivon, E., Mangilli, A., Prunet, S, Wandelt, B., (2014), arXiv:1403.5271

Gruzinov, A., & Hu, W., ApJ, 508, 435 (1998), arXiv:9803188 Hanson, D., et al. [SPTpol Collaboration], Phys. Rev. Lett. 111, 141301 (2013), arXiv:1307.5830

Hinshaw, G., et al. [WMAP Collaboration], Astrophys. J. Suppl., 208, 19 (2013), arXiv:1212.5226

Hou, Z., Reichardt, C. L., Story, K. T., Follin, B., Keisler, R., Aird, K. A., Benson, B. A., Bleem, L. E., et al., ApJ, 782, 74 (2014), arXiv:1212.6267

Hu, W., & White, M. J., Phys. Rev. D, 56, 596 (1997a), arXiv:9702170

Hu, W., & White, M. J., New Astron., 2, 323 (1997b), arXiv:9706147

Iliev, I. T., Mellema, G., Shapiro, P. R., and Pen, U.-L., MNRAS, 376, 534 (2007), arXiv:0607517

Kamionkowski, M., Kosowsky, A., & Stebbins, A., Phys. Rev. D, 55, 7368 (1997), arXiv:9611125

Knox, L., Scoccimarro, R., and Dodelson, S., Phys. Rev. Lett., 81, 2004 (1998), arXiv:9805012

Kogut, A., et al. [PIXIE Collaboration], JCAP, 7, 25 (2011), arXiv:1105.2044

Kovac, J. M., Leitch, E. M., Pryke, C., Carlstrom, J. E., Halverson, N. W., Holzapfel, W. L. Nature, Volume 420, Issue 6917, pp. 772-787 (2002), arXiv:0209478

Lewis, A., & Bridle, S., Phys. Rev. D, 66, 103511 (2002) (Available from http://cosmologist.info.)

Matsumura, T., et al. [LiteBIRD Collaboration], (2013) arXiv:1311.2847

McQuinn, M., Furlanetto, S. R., Hernquist, L., Zahn, O., and Zaldarriaga, M., ApJ, 630, 643 (2005), arXiv:0504189

Mesinger, A., McQuinn, M. and Spergel, D. N., MNRAS, 422, 1403-1417 (2012), arXiv:1112.1820

Montroy, T. E., Ade, P. A. R., Balbi, A., Bock, J. J., Bond, J. R., Borrill, J., Boscaleri, A., Cabella, P., et al., New Astron. Rev. 47, 1057 (2003), arXiv:0305593

Montroy, T. E., Ade, P. A. R., Bock, J. J., et al., ApJ647, 813 (2006), arXiv:0507514

Naess, S., Hasselfield, M., McMahon, J., Niemack, M., et al. (2014), arXiv:1405.5524

Niemack, M. D., et al., Proc. SPIE Int. Soc. Opt. Eng., 7741, 77411S (2010), arXiv:1006.5049

Ostriker, J. P., & Vishniac, E. T, ApJ, 306, L51 (1986)

Paciga, G., Albert, J. G., Bandura, K., et al. MNRAS, 433, 639 (2013), arXiv: 1301.5906

Park, H., Shapiro, P. R., Komatsu, E., Iliev, I. T., Ahn, K., and Mellema, G., ApJ, 769, 93 (2013), arXiv:1301.3607 Parsons, A. R., Liu, A., Aguirre, J. E., et al. (2013),

arXiv:1304.4991

Planck Collaboration (2006), arXiv:0604069

Planck Collaboration I (2013), arXiv:1303.5062

Planck Collaboration XV (2013), arXiv:1303.5075

Planck Collaboration XVI (2013), arXiv:1303.5076

POLARBEAR Collaboration (2013a), arXiv:1312.6646

POLARBEAR Collaboration (2013b), arXiv:1312.6645

POLARBEAR Collaboration (2014), arXiv:1403.2369

PRISM Collaboration, JCAP, 1402, 006 (2014), arXiv:1310.1554 Puget, J.L., Abergel, A., Bernard, J. P., et al. AAP, 308, L5 (1996)

QUIET Collaboration, ApJ, 760, 145 (2012), arXiv:1207.5034 Readhead, A. C. S., Myers, S. T., Pearson, T. J., Sievers, J. L., Mason, B. S., Contaldi, C. R., Bond, J. R., et al., Science, 306, 836-844 (2004), arXiv:0409569

Reichardt, C. L., Shaw, L., Zahn, O., et al., ApJ, 755, 70 (2012), arXiv:1111.0932

Rocha, G., Trotta, R., Martins, C. J. A. P., Melchiorri, A., Avelino, P. P., Bean, R., Viana, P. T. P. MNRAS, 352, 8 (2003), arXiv:0309211

Seljak, U., & Zaldarriaga, M., ApJ, 469, 437 (1996), arXiv:9603033

Shaw, L. D., Rudd, D. H., and Nagai, D., ApJ, 756, 15 (2012), arXiv:1109.0553

Sievers, J. L., Hložek, R., et al. [Atacama Cosmology Telescope Collaboration], JCAP, 1310, 060 (2013), arXiv:1301.0824

Spergel, D., Flauger, R. and Hlozek, R. (2013), arXiv1312.3313 Story, K. T., Reichardt, C. L., Hou, Z., Keisler, R., Aird, K. A. Benson, B. A., Bleem, L. E., Carlstrom, J. E., et al., ApJ, 779,

86 (2013), arXiv:1210.7231 Sunyaev, R. A., & Zel'dovich, I. B., APR, 7, 3-19 (1970)

Sunyaev, R. A., & Zel'dovich, I. B., MNRAS, 190, 413 (1980)

Swetz, D. S., et al., ApJS, 194, 41 (2011), arXiv:1007.0290 Zahn, O., Reichardt, C. L., Shaw, L., Lidz, A., et al., ApJ, 756,

65 (2012), arXiv:1111.6386

Zaldarriaga, M., & Harari, D. D., Phys. Rev. D, 52, 3276 (1995), arXiv:9504085

Zaldarriaga, M., & Seljak, U., Phys. Rev. D, 55, 1830 (1997), arXiv:9609170