Ammonia/Hydrogen/Methane Characteristic Profiles for Atmospheric Combustion Applications

Mashruk S¹, Kovaleva M¹, Zitouni SE², Brequigny P², Mounaim-Rouselle C², Valera-Medina A¹

¹College of Physical Sciences and Engineering, Cardiff University, UK ²PRISMA, University of Orleans, Orleans, France

ABSTRACT

Ammonia has become a chemical of interest for the economic distribution and storage of hydrogen. Utilization of this molecule has been conceived in systems that range from small Fuel Cells to large gas turbines and furnaces. Ammonia characteristics enable the reduction of carbon emissions whilst ensuring long term storage and distribution of hydrogen produced from renewable sources. However, the use of ammonia as a combustion fuel also presents various issues mainly related to low flame speed and elevated nitrogen-based emissions. Therefore, further understanding of this molecule and its combustion characteristics is required before replacement of fossil fuels using ammonia can be accomplished at large scale. Therefore, this work presents a series of experiments that depict the characteristic profiles of various ammonia/hydrogen/methane blends intended to serve as replacement of pure fossil-based fuelling sources. The study is approached through a generic tangential swirl burner which has been commissioned to burn a great variety of blends at various power outputs. Temperatures, operability, chemiluminescence of various species (OH*, NH₂*, CH* and NH*), spectrometry profiles, and emissions were determined for comparison purposes at various equivalence ratios and blending conditions.

Keywords: Ammonia, hydrogen, combustion, power generation.

1. INTRODUCTION

Ammonia combustion has recently received considerable attention, not only because ammonia can be used as a cheap method to distribute hydrogen over long distances and enable storage for long periods of time, but also because ammonia presents a unique opportunity to achieve low emissions power generation. Recent analyses [1]

suggest that the use of ammonia/hydrogen combustion might lead to NOx emissions below 10 ppm, whilst other works [2-4] acknowledge the use of ammonia blends for medium, reliable power sourced by stranded or green renewable sources. The works have led to the search of blends and conditions that range from lean high hydrogen content >30% (vol) [5,6] to multi-stage combustion concepts [7,8], from small scale burners [9] to large power generation [10,11]. Furthermore, new models, combustion rigs and reaction mechanisms have been conceived to determine the feasibility of using not only hydrogen, but also other molecules such as methane, propane, octane, various syngases, etc. thus increasing the versatility of ammonia for combustion purposes [12-17].

However, there are still many unknowns on how these various blends can impact over the production of emissions such as N2O, NO2, unburned ammonia and CO. Many of these blends, which will be initially employed for the transition to pure hydrogen systems might not provide feasible outputs under current legislations, whilst others might pose a challenge for operability and flame stability. Therefore, this manuscript is intended to provide further recognition to various ammonia/hydrogen/methane blends in order to derive useful information for modellers and potential users, thus showing a comparison between different conditions of operation whilst addressing the production of emissions and temperature profiles. The study is complemented with spectrometric analyses and chemiluminescence imagery of species such as OH*, NH*, NH₂* and CH*, all radicals that are well known to contribute to the production of molecules such as CO, CO₂, NOx, N₂ and water.

20	60	40	0	1.0
21	60	40	0	1.2

Paper ID: 0007

Experiments were conducted at atmospheric pressure and inlet temperature. A pair of LaVision cameras were employed to chemiluminescence traces of various species. The units were triggered simultaneously with a gate timing of 700000 ns and a gain of 90%. Various Edmond filters were used for each species namely OH* (310 nm), CH* (420 nm), NH* (337 nm) and NH₂* (632 nm). LaVision Davis v10 was used to gather 200 instantaneous images per species, which were then post-processed using a bespoke Matlab script designed to conduct Abel Deconvolution averaging. Temperature profiles were obtained via K and R type thermocouples plugged into an RS data logger directly linked to a computer. The thermocouples were previously calibrated showing an average error of 3%. Emissions (NO, N2O, NO2, NH3, CO, CO2, O2 and H₂O) were all measured using a bespoke Emerson CT5100 Quantum Cascade Laser analyser at a frequency of 1 Hz, a repeatability of ±1%, 0.999 linearity, and sampling temperature up to 190°C. A heated line at 160°C was employed to avoid condensation. Finally, a Blue-Wave StellarNet CMOS spectrometer with a detector ranging from 200 to 1100 nm was focused on the flame core. 20 data points were averaged for better resolution. An embedded software (SprectraWiz) was used to

3. RESULTS

Chemiluminescence data, Fig. 2, showed some expected trends in the blends used. For example, the presence of CH* was an expected characteristic of high methane content flames that was not observed in the carbon-free blends. However, there were other trends that denoted unexpected behaviour of each blend. NH* was observed in high concentration when pure methane was used, a trend that decayed into higher NH₂* patterns at higher equivalence ratios. As it has been demonstrated by others [18,19], it is the presence of NH₂ that can enable reduction of NO emissions, although the presence of M+ species can also trigger the conversion towards HNO, parameters that need to be linked to other conditions.

record the spectrographic signatures of all flames.

2. METHODOLOGY

A tangential swirl burner was employed at 8kW power and 1.04 swirl, Figure 1. The unit was fed using Bronkhorst massflow controllers that enabled a precision of 0.5% within a range of 15-95% massflow. The unit was fed using hydrogen, ammonia and methane as in table 2. CH₄ and NH₃ was fully premixed with air, while H₂ was introduced 4 cm below the burner exit into the swirl to ensure premixing. Various conditions were assessed to determine the impact of equivalence ratio on temperature, emissions, spectroscopy and radical formation.




Fig. 1. Tangential combustor.

Table 2. Experimental matrix.

TP CH4 NH3 H2 Equivalence (vol.%) (vol.%) (vol.%) Ratio (Φ) 1 0 90 10 0.8 2 0 90 10 1.0 3 0 90 10 1.2 4 0 100 0 0.8 5 0 100 0 1.0 6 0 100 0 0.8 7 100 0 0 0.8	
1 0 90 10 0.8 2 0 90 10 1.0 3 0 90 10 1.2 4 0 100 0 0.8 5 0 100 0 1.0 6 0 100 0 1.2	
2 0 90 10 1.0 3 0 90 10 1.2 4 0 100 0 0.8 5 0 100 0 1.0 6 0 100 0 1.2	
3 0 90 10 1.2 4 0 100 0 0.8 5 0 100 0 1.0 6 0 100 0 1.2	
4 0 100 0 0.8 5 0 100 0 1.0 6 0 100 0 1.2	
5 0 100 0 1.0 6 0 100 0 1.2	
6 0 100 0 1.2	
7 100 0 0 0.8	
7 100 0 0 0.8	
8 100 0 0 1.0	
9 100 0 0 1.2	
10 30 0 70 0.8	
11 30 0 70 1.0	
12 30 0 70 1.2	
13 20 80 0 0.8	
14 20 80 0 1.0	
15 20 80 0 1.2	
16 40 60 0 0.8	
17 40 60 0 1.0	
18 40 60 0 1.2	
19 60 40 0 0.8	


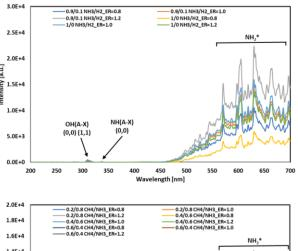


Fig. 2. Chemiluminescence results for OH*, CH*, NH* and NH₂*. Colourmap normalised to image dataset (TP 1-6; 7-12; 13-21) max.

International Conference on Applied Energy 2021 Nov. 29 - Dec. 2, 2021, Bangkok, Thailand Paper ID: 0007

Further, it is clear that the presence of ammonia traces at low equivalence ratios tends to form OH radicals, whilst higher equivalence ratios led to higher NH₂ formation. The trend is also evident at pure ammonia concentrations, thus affirming that OH* has a less prone contribution at high equivalence ratios. The behaviour is linked to the reduced oxygen content at high equivalence ratios. This is also a contributor to the reduction of emissions via the formation of NH \rightarrow HNO, since the formation of NH via the reaction $NH_2 + OH \rightarrow$ NH + H₂O is highly sensitive under lean conditions [20]. Similarly, high hydrogen content only denoted formation of NH* with minor traces of NH₂* when ammonia was not used, thus eliminating the contributing support for NOx reduction via $NH_2 + NO \rightarrow N_2 + H_2O$. Interestingly, high amidogen (NH₂) trends were observed with low CH* formation at low methane content (20/80 $CH_4/NH_3)$, whilst a considerably performance of amidogen and higher CH* were produced at higher methane concentrations.



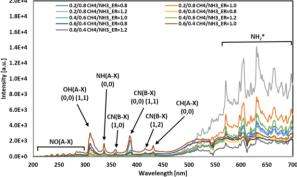


Fig. 3. Spectrometry results. Top) Cases 1-6, Table 2. Bottom) Cases 13-21.

However, there is evidence that NH₂* was produced at its highest value under all rich

Nov. 29 - Dec. 2, 2021, Bangkok, Thailand

Paper ID: 0007

conditions, Fig 3. This can potentially be also a product of the recombination of NH at lower temperatures, thus leading to the formation of NH $_2$ and NNH, both known species to have high sensitivity to NO production/destruction. It was also found that CN, CH and NO signatures were at the highest value under stoichiometric conditions when methane was used at high concentration (60%). These radicals are known to preclude CO and soot formation, whilst NO can finish recombining into NO $_2$ and/or N $_2$ O. This, in comparison, was not the case at 1.2 equivalence ratios, which shows one of the weakest signals for these species.

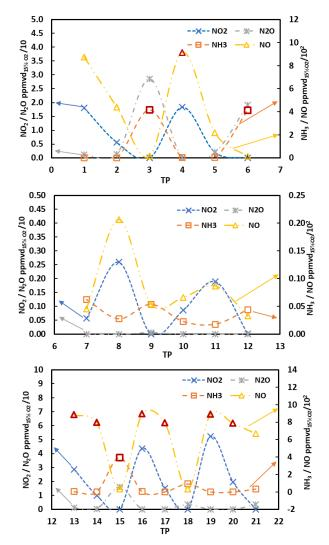


Fig. 4. NO₂, N₂O, NH₃ and NO emissions. Top) Cases 1-6; Middle) Cases 7-12; Bottom) Cases 13-21. Red markers indicate greater than values.

In terms of exhaust emissions (Fig. 4) and temperature, an interesting pattern was observed

between cases. Those that did not have methane presented the highest temperatures at the outlet (with an average of ~1235 K), whilst those with methane showed considerably lower temperature profiles (with an average of ~1197 K). This result leads to the recognition of longer flames and postcombustion processes that do not occur when methane is present, potentially a consequence of shorter flames. Herein, it would be expected that the longer presence of ammonia would affect emission profiles. With no carbon content, no CO/CO₂ was observed for the first cases. Also, the higher ammonia content and longer flames enable recombination of species, considerably limiting the production of NO. Interestingly, rich conditions also lead to higher N2O production, a trend that is opposite to NO2 which shows its highest values under lean conditions. The effect changes without ammonia, as expected, with stoichiometric conditions showing the dirtiest patterns in terms of NO_x production. Finally, ammonia and methane flames show the poorest performance in the production of NO. However, ammonia profiles are relatively good with concentrations in the tenths, whilst N2O shows values below single digits under most combinations. As expected, NO₂ peaks under lean conditions. These results are extremely encouraging in defining clean-up strategies for these combustion cases. High ammonia-zero carbon blends might require tackling N2O with unburned ammonia, whilst methane-ammonia blends can benefit from NO abatement techniques at the flame core.

4. **CONCLUSIONS**

Series of tests were conducted to determine ammonia combustion features at various equivalence ratios. It was found that NH₂*, a radical with high deNoxing potential, is mainly formed at rich conditions in most combinations. Although the presence of ammonia produces low NO at high equivalence ratios, concerns might be posed on N₂O. Simultaneously, methane blends can be concerning around NO production, thus requiring different abatement techniques for cleaner power production.

Acknowledgements

The authors gratefully acknowledge the support from European Union's H2020 program through the project Flex&Confu (no. 884157).

References

- [1] Pugh D, Valera-Medina A, Bowen P, Giles A, Goktepe B, Runyon J, et al. Emissions Performance of Staged Premixed and Diffusion Combustor Concepts for an Nh3/Air Flame With and Without Reactant Humidification. J Eng Gas Turbines Power 2020:1–10. https://doi.org/10.1115/1.4049451.
- [2] Colson S, Hirano Y, Hayakawa A, Kudo T, Kobayashi H, Galizzi C, et al. Experimental and Numerical Study of NH3/CH4 Counterflow Premixed and Non-premixed Flames for Various NH3 Mixing Ratios. Combust Sci Technol 2020. https://doi.org/10.1080/00102202.2020.1763326.
- [3] Okafor EC, Yamashita H, Hayakawa A, Somarathne KDKA, Kudo T, Tsujimura T, et al. Flame stability and emissions characteristics of liquid ammonia spray co-fired with methane in a single stage swirl combustor. Fuel 2020;287:119433. https://doi.org/10.1016/j.fuel.2020.119433.
- [4] Mounaïm-Rousselle C, Brequigny P. Ammonia as Fuel for Low-Carbon Spark-Ignition Engines of Tomorrow's Passenger Cars . Front Mech Eng 2020;6:70.
- [5] Valera-Medina A, Pugh DG, Marsh P, Bulat G, Bowen P. Preliminary study on lean premixed combustion of ammonia-hydrogen for swirling gas turbine combustors. Int J Hydrogen Energy 2017. https://doi.org/10.1016/j.ijhydene.2017.08.028.
- [6] Khateeb AA, Guiberti TF, Zhu X, Younes M, Jamal A, Roberts WL. Stability limits and NO emissions of technically-premixed ammonia-hydrogen-nitrogenair swirl flames. Int J Hydrogen Energy 2020;45:22008–18. https://doi.org/10.1016/j.ijhydene.2020.05.236.
- [7] Pugh D, Bowen P, Valera-Medina A, Giles A, Runyon J, Marsh R. Influence of steam addition and elevated ambient conditions on NOx reduction in a staged premixed swirling NH3/H2 flame. Proc Combust Inst 2019;37:5401–9. https://doi.org/10.1016/j.proci.2018.07.091.
- [8] Okafor EC, Somarathne KDKA, Ratthanan R, Hayakawa A, Kudo T, Kurata O, et al. Control of NOx and other emissions in micro gas turbine combustors fuelled with mixtures of methane and ammonia. Combust Flame

 2020;211:406–16. https://doi.org/10.1016/j.combustflame.2019.10.012.
- [9] Franco MC, Rocha RC, Costa M, Yehia M. Characteristics of NH3/H2/air flames in a combustor fired by a swirl and bluff-body stabilized burner. Proc Combust Inst 2020;38. https://doi.org/10.1016/j.proci.2020.06.141.
- [10] Guteša Božo, M. Mashruk, S. Zitouni, S. Valera-

International Conference on Applied Energy 2021 Nov. 29 - Dec. 2, 2021, Bangkok, Thailand Paper ID: 0007

- Medina A. Humidified Ammonia/Hydrogen RQL combustion in a Trigeneration Gas Turbine Cycle. Energy Convers Manag 2020.
- [11] Ito S, Uchida M, Onishi S, Fujimor T, Kobayashi T. Performance of Ammonia–Natural Gas Co-fired Gas Turbine for Power Generation. NH3 Assoc 2018. https://nh3fuelassociation.org/wp-
- content/uploads/2018/12/1545-Performance-of-Ammonia–Natural-Gas-for-Power-Generation-for-Power-Generation.pdf (accessed June 24, 2019).
- [12] Xiao H, Lai S, Valera-Medina A, Li J, Liu J, Fu H. Experimental and modeling study on ignition delay of ammonia/methane fuels. Int J Energy Res 2020;44:6939–49. https://doi.org/10.1002/er.5460.
- [13] Lubrano Lavadera M, Han X, A. Konnov A. Comparative Effect of Ammonia Addition on the Laminar Burning Velocities of Methane, n-Heptane, and Iso-octane. Energy & Description of Services (10.1021/acs.energyfuels.0c03424.
- [14] Mei B, Ma S, Zhang Y, Zhang X, Li W, Li Y. Exploration on laminar flame propagation of ammonia and syngas mixtures up to 10 atm. Combust Flame 2020;220:368–77.
- https://doi.org/10.1016/j.combustflame.2020.07.011.
- [15] Chen J, Jiang X, Qin X, Huang Z. Effect of hydrogen blending on the high temperature autoignition of ammonia at elevated pressure. Fuel 2021;287:119563.
- https://doi.org/10.1016/j.fuel.2020.119563.
- [16] Valera-Medina A, Amer-Hatem F, K. Azad A, C. Dedoussi I, de Joannon M, X. Fernandes R, et al. Review on Ammonia as a Potential Fuel: From Synthesis to Economics. Energy & Description of Economics and Economics are supported by the Economics of Economics and Economics are supported by the Economics of Economics and Economics of Economics of Economics and Economics of Economic
- [17] Mikulčić H, Baleta J, Wang X, Wang J, Qi F, Wang F. Numerical simulation of ammonia/methane/air combustion using reduced chemical kinetics models. Int J Hydrogen Energy 2021. https://doi.org/10.1016/j.ijhydene.2021.01.109.
- [18] Glarborg P, Miller JA, Ruscic B, Klippenstein SJ. Modeling nitrogen chemistry in combustion. Prog Energy Combust Sci 2018;67:31–68. https://doi.org/10.1016/j.pecs.2018.01.002.
- [19] Valera-Medina A, Mashruk S, Xiao H, Chiong M-C, Tung Chong C. Ammonia/Hydrogen Blends for Zero-Carbon Energy. 2020.
- [20] Mashruk, S. Xiao, H. Valera-Medina A. Rich-Quench-Lean model comparison for the clean use of humidified ammonia/hydrogen combustion systems. Int J Hydrogen Energy 2020.