

This is an Open Access document downloaded from ORCA, Cardiff University's institutional repository: <https://orca.cardiff.ac.uk/id/eprint/152138/>

This is the author's version of a work that was submitted to / accepted for publication.

Citation for final published version:

Zhang, Xiu-Zheng, Wang, Qiang, Wyman, Derek, Kerr, Andrew C. , Dan, Wei and Qi, Yue 2022. Tibetan Plateau insights into >1100°C crustal melting in the Quaternary. *Geology* 50 (12) , pp. 1432-1437. 10.1130/G50387.1

Publishers page: <https://doi.org/10.1130/G50387.1>

Please note:

Changes made as a result of publishing processes such as copy-editing, formatting and page numbers may not be reflected in this version. For the definitive version of this publication, please refer to the published source. You are advised to consult the publisher's version if you wish to cite this paper.

This version is being made available in accordance with publisher policies. See <http://orca.cf.ac.uk/policies.html> for usage policies. Copyright and moral rights for publications made available in ORCA are retained by the copyright holders.



1 **Tibetan Plateau insights into >1100°C crustal melting in the Quaternary**

2 Xiu-Zheng Zhang^{1, 2} Qiang Wang^{1, 2*} Derek Wyman³ Andrew C. Kerr⁴ Wei Dan^{1, 2} Yue Qi^{1, 2}

3

4 ¹ *State Key Laboratory of Isotope Geochemistry, Guangzhou Institute of Geochemistry, Chinese*

5 *Academy of Sciences, Guangzhou 510640, China*

6 ² *CAS Center for Excellence in Deep Earth Science, Guangzhou, 510640, China*

7 ³ *School of Geosciences, The University of Sydney, NSW 2006, Australia*

8 ⁴ *School of Earth and Environmental Sciences, Cardiff University, Cardiff, CF10 3AT, UK*

9

10

11 * Qiang Wang, E-mail: wqiang@gig.ac.cn

12

13 **ABSTRACT**

14 Partial melting during high- to ultrahigh-temperature (UHT) metamorphism facilitates
15 crustal differentiation, element transfer, and the evolution of topography in orogens,
16 however the mechanisms that drive heating of Earth's crust remain controversial. In this
17 contribution, we provide new evidence from ~2.3 Ma dacites in the Tibetan Plateau,
18 the youngest known UHT metamorphic event. Our results show that these dacites were
19 mainly generated by fluid-absent melting of metasedimentary rocks and minor mafic
20 rocks at peak temperatures of 1100–1150 °C and pressures of 0.8–0.9 Gpa. The dacites
21 represent mixtures of UHT melts and granulite residues and are geochemically similar
22 to A-type granites with extremely high heat production values (5.33–5.99 $\mu\text{W m}^{-3}$).
23 Compared with the geological and geophysical observations, numerical modelling
24 indicates that the key factor determining the thermal evolution of Tibet is the thickness
25 of the radioactive layer. Orogens dominated by rocks of felsic composition, like Tibet,
26 could easily reach UHT conditions within a short period of time (20–40 million years)
27 after crustal thickening by radioactive heating, without the need for an additional
28 tectonic mechanism.

29

30 INTRODUCTION

31 Chemically evolved, silica-rich continental crust is a key feature of Earth (e.g., [Rudnick,](#)
32 [1995](#)). Partial melting during high-temperature metamorphism has played a dominant
33 role in crustal differentiation, reworking, and element transfer throughout Earth history
34 ([Brown 2013; Cipar et al., 2020](#)). Although, this substantial crustal melting plays a key
35 role in the orogenic transition from linear mountain ranges to flat plateaus ([Zhang et al.,](#)
36 [2022](#)), the primary mechanism that drives heating of Earth's crust remains enigmatic.

37
38 The identification of Ultra-high-temperature (UHT) metamorphism ($>900^{\circ}\text{C}$ with
39 pressures of 0.7–1.3 Gpa; [Harley & Motoyoshi, 2000; Brown, 2006](#)) has extended our
40 understanding of crustal evolution to very high thermal regimes. Hence, the UHT
41 crustal record is generally accepted as the key to solving the mystery of Earth's crustal
42 heating ([Clark et al., 2011](#)), although the driving tectonic mechanism remains
43 controversial. Competing models have been proposed to account for extreme crustal
44 temperatures, including the involvement of continental back-arcs (e.g., [Brown 2006](#)),
45 long-lived mountain plateaus with high contents of heat-producing elements ([Clark et](#)
46 [al., 2011](#)), post-thickening lithospheric extension ([Cipar et al., 2020](#)), and mantle plume
47 impingement ([Santosh et al., 2008](#)).

48
49 Our understanding of the primary mechanism that generates UHT conditions is
50 hindered by the uncertainties regarding tectonic setting. Furthermore, since most UHT
51 records are from Neoproterozoic–Cambrian granulite rocks (e.g., [Brown 2006](#)), some key

information is commonly erased by long-term modification during their exhumation or later tectonism. However, in this paper we present new data (Figs. 1A-C) from the youngest known UHT melts and their residual granulite enclaves from the central Tibetan Plateau. This data provides an important information on the processes by which the continental crust of Tibet becomes extremely hot.

GEOLOGICAL SETTING

The Tibetan Plateau is the highest and largest orogenic plateau on Earth, and it has evolved from collision between India and Eurasia since *ca.* 60 Ma (e.g., Hu et al., 2015). The Qiangtang block (QB) lies in the central Tibetan Plateau and is divided into southern and northern Qiangtang (SQB and NQB) by the Paleo-Tethys Ocean suture zone (Fig. 1A) (Zhang et al., 2014). Cenozoic volcanic rocks occur widely in the QB and were erupted mainly in the Eocene–Oligocene (Wang et al., 2008, 2012). Geophysical data indicate that the present NQB probably has the highest thermal state of the entire plateau (Fig. 1A), and this is consistent with the occurrence of granulite xenoliths in the Dongyue Lake area (Hacker et al. 2000). The host lavas of these xenoliths have recently reclassified as dacites based on preliminary major- and trace-element analyses (Wang et al., 2016). The present study focuses on these dacites and enclaves from the Dongyue Lake area of the NQB, and confirms that they are UHT melts containing granulite residues.

PETROGRAPHY

74 The NQB dacites contain phenocrysts of plagioclase (Pl), K-feldspar (Ksp), and quartz
75 (Qtz) in a cryptocrystalline–glassy groundmass. They record 10–20 vol.% entrainment
76 of restite from the source, including phenocryst-like peritectic minerals (Figs. S1A–E)
77 and millimeter-scale granulite enclaves (Fig. S1F). The restites have consistent
78 compositions that are similar to those of typical UHT pelitic granulites, including high-
79 F phlogopite (Phl; $F = 4.4\text{--}5.5$ wt.%), aluminous orthopyroxene (Opx_{Al} ; $\text{Al}_2\text{O}_3 = 7.2\text{--}$
80 9.0 wt.%), spinel (Sp), Ksp, ilmenite (Ilm), and minor titanomagnetite (Tim) (Table S1).
81 They also contain minor high-F pargasite (Prg; $F = \sim 1.8$ wt.%; Table S1),
82 orthopyroxene (Opx) and clinopyroxene (Cpx), minerals typical of UHT mafic
83 granulites (e.g., Tsunogae et al., 2003). Although most high-F Phl and Prg in the dacites
84 are euhedral–subhedral and almost indistinguishable from phenocrysts in texture, their
85 compositions are similar to those of crystals in the UHT granulite enclaves of this study
86 (Table S1) and those worldwide (e.g., the Napier Complex in East Antarctica;
87 Motoyoshi and Hensen, 2001; Tsunogae et al., 2003). This confirms that they are
88 entrained peritectic minerals of metamorphic origin.

89

90 A granulite enclave from sample 5123-2 is heterogeneous at the millimeter scale and
91 can be divided into melanocratic domains of $\text{Opx}_{\text{Al}} + \text{Sp} + \text{Ksp} + \text{Ilm}$ and leucocratic
92 domains of $\text{Pl} + \text{Ksp} + \text{Phl} \pm \text{Qtz}$ (Figs. 2 and S1). Phl occurs locally as a relict mineral
93 which has partially broken down to $\text{Opx}_{\text{Al}} + \text{Sp} \pm \text{Ilm}$ (Figs. S1G, H). Opx_{Al} occurs in
94 aggregates and has a maximum Al_2O_3 content of $8.3\text{--}9.0$ wt.%. Ksp has X_{an} ($\text{Ca}/(\text{Ca} +$
95 $\text{Na} + \text{K}))$ values of $0.03\text{--}0.05$. A P–T pseudosection was calculated and contoured with

isopleths of $Al^{IV}(Op_{XAl})$ and $X_{An}(Ksp)$ for relevant assemblages (Fig. 2A). Al in Op_{XAl} is widely used as a geothermometer for UHT metamorphism due to its low diffusion rate (Kelsey, 2008). The observed $Op_{XAl} + Sp + Ilm + Ksp$ assemblage (Figs. 2B, C), which has the highest Al^{IV} value of 0.20–0.21, is predicted to be stable at 1100°C–1150°C and pressures of 0.8–0.9 Gpa (Fig. 2A), representing peak conditions. Some Op_{XAl} which occurs as individual minerals in the matrix with relatively low Al^{IV} values of 0.17–0.20 (Table S1), is a prograde metamorphic mineral. The observed minerals and enclaves are thus residual materials formed during a series of UHT metamorphic reactions below or at peak conditions.

GEOCHRONOLOGY AND ISOTOPIC COMPOSITIONS

Dacite samples 5123-2 and 5124-2 yielded weighted-mean whole-rock $^{40}Ar/^{39}Ar$ ages of 2.95 ± 0.73 Ma and 3.16 ± 0.59 Ma, respectively, and sample 5126-1 yielded a weighted-mean phlogopite $^{40}Ar/^{39}Ar$ age of 2.20 ± 0.15 Ma (Figs. 1C, S2; Table S2). In addition, three dacite samples (5123-2, 5126-1, and 5133) were selected for zircon U–Pb dating by secondary-ion mass spectrometry. Most of the zircon grains show concentric oscillatory zoning in cathodoluminescence images (Fig. S2), and have high Th/U ratios (0.62–3.54), indicating a magmatic origin (Hoskin and Schaltegger, 2000). Results of 37 analyses were identical within analytical uncertainty, yielding a weighted-mean age of 2.29 ± 0.08 Ma (Fig. 1B; Table S3). This is interpreted as the crystallization age of these dacites, consistent with the zircon U–Pb age range of the three individual samples of 2.36 ± 0.11 Ma to 2.23 ± 0.10 Ma (Fig. S2).

118

119 The dacites have near-identical Pb isotopic compositions ($^{206}\text{Pb}/^{204}\text{Pb}$, 18.80–18.89;
120 $^{207}\text{Pb}/^{204}\text{Pb}$, 15.73–15.80; $^{208}\text{Pb}/^{204}\text{Pb}$, 39.29–39.47; [Table S4](#)), similar to those of
121 marine sediments and granulite xenoliths in QB Cenozoic volcanic rocks ([Figs. 3A, B](#)).
122 *In situ* zircon Hf–O isotopic analyses of three dacite samples yielded variable $\varepsilon_{\text{Hf}}(t)$
123 values of +0.6 to –25.9 and $\delta^{18}\text{O}$ values of 6.1–8.0 ([Table S5](#)), broadly similar to those
124 of S-type granites ([Fig. 3C](#)).

125

126 **DISCUSSION**

127 **Insights from the youngest known example of UHT crustal reworking**

128 In contrast to the prolonged cooling of HT–UHT granulite terrains (e.g., [Wang et al.,](#)
129 [2020](#)), the cooling of granulite enclaves in volcanic rocks may be rapid (minutes to
130 months; [Cesare, 2008](#)). It follows that the phlogopite $^{40}\text{Ar}/^{39}\text{Ar}$ cooling age of *ca.* 2.2
131 Ma should reflect (or be close to) the timing of UHT metamorphism, which is consistent
132 with the metamorphic ages (~2.5–3.4 Ma) obtained in previous study ([Hacker et al.,](#)
133 [2000](#)). Combined with the mineralogical observations and the same metamorphic and
134 magmatic ages, the dacites and their entrainment of granulite residues are products of
135 the same UHT metamorphism/partial melting event beneath the NQB.

136

137 The dacites thus represent the youngest (2.3 Ma) and hottest (>1100°C) crustal melting
138 recorded to date, providing new insights into crustal reworking under extreme
139 conditions: (1) This study provides a clear modern tectonic setting, in a collisional

140 orogen with thickened crust, in which UHT conditions can be generated. (2)
141 Mineralogical evidence indicates that UHT crustal felsic magma is a mixture of melt
142 with a peritectic assemblage of entrained and residual granulite enclaves. The residues
143 are mainly composed of UHT pelitic granulites and a small amount of mafic granulites
144 (Fig. S1), indicating that the NQB dacites were generated by partial melting of
145 metasedimentary rocks and minor mafic rocks. This is consistent with their zircon Hf–
146 O and whole-rock Pb isotopic compositions (Figs. 3A–C). (3) The substitution of F for
147 OH in the nominally hydrous minerals (Phl and Prg) of the present study implies that
148 UHT partial melting occurs under extreme H₂O-poor conditions. (4) The UHT crustal
149 magmas are geochemically characterized by both high 10000Ga/Al ratios and zircon
150 saturation temperatures (946–973 °C) in conjunction low Sr/Y values (Fig. S3) (Wang
151 et al., 2016), similar to typical “A-type” granites. They also have extremely high heat-
152 production values of 5.33–5.99 $\mu\text{W m}^{-3}$ (Fig. 3D). Hence UHT partial melting and melt
153 migration may thus enhance the transfer of radioactive elements from the deep crust to
154 the upper crust.

155

156 **How does orogenic crust get extremely hot?**

157 UHT metamorphism is not usually associated with mantle-derived magmas (e.g., Clark
158 et al., 2011). This is consistent with the scarcity of Quaternary mafic–ultramafic
159 magmatism in the NQB. In a large collisional orogen, radioactive heat production in
160 thickening crust (Clark et al., 2011) in combination with thinning lithosphere (Cipar et
161 al., 2020; Wang et al., 2020) may play a key role in generating UHT conditions.

162

163 The Tibetan Plateau is a young active orogen and most of its evolutionary controls are
164 known or well defined. Geophysical data indicate that the NQB has thick (~70 km)
165 continental crust and a thin (~150 km) lithosphere (Gao et al., 2013; Tunini et al., 2016).
166 The occurrence of Eocene (47–38 Ma) eclogitic crust-derived adakitic rocks indicates
167 that the NQB crust has been thickened since *ca.* 47 Ma (Wang et al., 2008), likely
168 reaching its near-present thickness during the Eocene (e.g., Wang et al., 2014).
169 Therefore, the NQB has attained UHT conditions ($>1100^{\circ}\text{C}$) relatively rapidly over a
170 period of < 45 million years (Myr) after crustal thickening, much shorter than previous
171 estimates of ~ 120 Myr (Clark et al., 2011). Furthermore, low erosion rates of < 0.05 mm
172 yr^{-1} since *ca.* 45 Ma have been estimated for central Tibet (Rohrmann et al., 2012).
173 Based on these considerations, we used a 1-dimensional thermal model to reproduce
174 the development of UHT conditions in the NQB according to two alternative end-
175 member crustal models (Figs. 4A, B).

176

177 The “classic” Alps-type crustal model involves a 20-km-thick radioactive felsic upper
178 layer and a 15-km-thick lower non-radioactive mafic layer, which doubles in thickness
179 at 47 Ma by homogenous deformation (Fig. 4A). To replicate the extreme temperature
180 of the NQB requires an extremely high radioactive heat production ($> 4.0 \mu\text{W m}^{-3}$) (Fig.
181 4C). The calculated heat-production of Devonian–Eocene felsic rocks from NQB is
182 $1.66\text{--}2.96 \mu\text{W m}^{-3}$ (Fig. 3D), averaging $2.54 \mu\text{W m}^{-3}$ (Table S6), much lower than
183 theoretical requirements. Hence this model does not fit with geological observations in

184 Tibet.

185

186 The Tibet-type crustal model (Fig. 4B) indicates that the NQB could have a more silica-
187 rich lower crust, corresponding to a much thicker (≥ 60 km) radioactive layer in the
188 thickened crust. In this model the UHT conditions of NQB can be reproduced with a
189 normal heat production of $\sim 2.5 \mu\text{W m}^{-3}$ (Fig. 4D). In addition, the thermal evolution of
190 the NQB crust based on this model is consistent with the metamorphic evolution of the
191 NQB as inferred from crustal xenoliths (Fig. 4E) (Zhang et al., 2022). Furthermore,
192 recent geophysical data indicate that the thick Tibetan crust lacks a mafic lower layer
193 and is predominantly felsic in composition (Wang et al., 2021). Therefore, a more felsic
194 and radioactive lower crust is likely to be a primary requirement for the development
195 of UHT conditions during continental collision.

196

197 The composition of the lower crust remains controversial but recent studies demonstrate
198 that at least some of lower crust need not be mafic and the bulk continental crust may
199 be more silica rich than generally thought (Hacker et al., 2011; Wang et al., 2021).
200 During sediment subduction, subduction erosion, and continent subduction, the original
201 lower crust of the upper plate could be reworked into more felsic crust by relamination
202 (Hacker et al., 2011). Qiangtang and other Tibetan blocks have undergone long-term
203 subduction of the oceanic lithosphere and multi-stage continental collision because of
204 subduction and closure of the intervening Tethyan oceans (e.g., Zhang et al., 2014).
205 Therefore, felsic rocks could form much of the Tibetan lower crust, which is consistent

206 with geophysical observations (Wang et al., 2021) and our numerical modelling (Fig.
207 4).

208

209 Modelling with both a thin lithosphere thickness of 150 km and normal lithosphere (190
210 km) was undertaken to assess the effect of lithospheric thinning on thermal evolution
211 (Tunini et al., 2016; Molnar et al., 1993). The results of this modelling are shown in Fig.
212 4C, D and significantly, the difference in heating between the two cases was not as
213 marked as expected, indicating that lithospheric thinning has very little influence.

214

215 **IMPLICATIONS**

216 Insights this young UHT terrane in the Tibetan Plateau confirm that the orogen is an
217 important tectonic setting in which UHT conditions can develop. If an orogen has a
218 Tibet-type crust with predominantly felsic rocks, then its entire middle–lower crust can
219 reach UHT conditions within 20–40 Myr after crustal thickening via radioactive heating
220 (Fig. 4E). These high temperatures can develop without the need for anomalously high
221 heat production or lithospheric thinning. HT-UHT conditions will trigger substantial
222 partial melting, crustal weakening, and crustal flow, leading to the transformation of
223 linear mountain ranges to flat plateaus (Zhang et al., 2022). In contrast, orogens with
224 Alps-type crust (more mafic lower crust) have difficulty attaining high temperatures
225 unless prolonged (>120 Myr) radioactive heating occurs at very low erosion rates
226 (Clark et al., 2011). This observation explains the varying thermal state, metamorphism
227 and topographic features in different orogens throughout Earth history.

228

229 **ACKNOWLEDGMENTS**

230 We acknowledge editor Marc Norman, Haijun Xu, and an anonymous reviewer for
231 constructive suggestions. This study was jointly supported by the Second Tibetan
232 Plateau Scientific Expedition and Research program (STEP) (Grant No.
233 2019QZKK0702) and the National Natural Science Foundation of China (Nos.
234 41872065, 42021002 and 91855215). This is contribution No. IS-XXXX from
235 GIGCAS.

236

237 **FIGURE CAPTIONS**

238 **Figure 1.** (A) Geological sketch map of Tibet showing major blocks, Cenozoic
239 magmatic rocks, and geothermal state (i.e., depth of the 1250°C isotherms; [Deng et al.,](#)
240 [2016](#)). NQB, northern Qiangtang Block; SQB, southern Qiangtang Block; IYZS,
241 Indus–Yarlung Zangbo Suture; BNS, Bangong–Nujiang Suture; JS, Jinsha Suture; LSS,
242 Longmu Co–Shuanghu Suture; AKMS, Anyimaqen–Kunlun–Muztagh Suture. (B)
243 Zircon U–Pb data of dacites. (C) $^{40}\text{Ar}/^{39}\text{Ar}$ age spectra of phlogopite.

244

245 **Figure 2.** (A) P–T pseudosection for the UHT granulite. (B) Photomicrograph (plane-
246 polarized light) of UHT granulite and host dacite and (C) back-scattered electron image.
247 L, melt; Op_{XAl} , aluminous orthopyroxene; Sp, spinel; Ksp, K-feldspar; Grt, garnet; Sa,
248 sapphirine; Ilm, ilmenite; Pl, plagioclase; Cd, cordierite.

249

250 **Figure. 3** (A) $^{206}\text{Pb}/^{204}\text{Pb}$ – $^{208}\text{Pb}/^{204}\text{Pb}$ diagram. (B) $^{206}\text{Pb}/^{204}\text{Pb}$ – $^{207}\text{Pb}/^{204}\text{Pb}$ diagram.
 251 (C) $\varepsilon\text{Hf}(t)$ – $\delta^{18}\text{O}$ diagram ($t = 2.3$ Ma). (D) The calculated heat-production of Devonian–
 252 Quaternary felsic rocks from NQB (Table S6). Data of granulite xenoliths in the QB
 253 are after Lai and Qin (2008). The field for Hf–O isotopic compositions of S-type
 254 granites is after Kemp et al. (2007). The mean value of heat production in global granitic
 255 crust is from Artemieva et al. (2017). NHRL: Northern Hemisphere Reference Line.
 256 EM1 and EM2: enriched mantle end-members (Zindler & Hart, 1986).

257
 258 **Figure. 4 1D thermal model of UHT conditions in the QB.** (A) Alps-type and (B)
 259 Tibet-type crustal models. (C) Modelled geothermal gradient at 2.3 Ma based on Alps-
 260 type crustal model, with varying rates of heat production (A_{rad}) for felsic crust. (D)
 261 Modelled geothermal gradient at 2.3 Ma based on a normal heat production of $2.5 \mu\text{W}$
 262 m^{-3} , with varying thickness of felsic crust. (E) P–T evolution of the QB based on Tibet-
 263 type crustal model from initial crustal thickening at 47 Ma to the present. Modelling
 264 generally follows the code of Clark et al. (2011). A latent heat of melting (320 kJ kg^{-1})
 265 was included in all modelling.

267 References

268 Artemieva, I.M., Thybo, H., Jakobsen, K., Sørensen, N.K., Nielsen, L.S.K., 2017, Heat
 269 production in granitic rocks: Global analysis based on a new data compilation
 270 GRANITE2017: Earth-Science Reviews, v. 172, p. 1–26
 271 Brown, M., 2006, Duality of thermal regimes is the distinctive characteristic of plate

272 tectonics since the Neoarchaeon: *Geology*, v. 34, p. 961–964.

273 Brown, M., 2013, Granite: from genesis to emplacement: Geological Society of
274 America Bulletin, v.125, no. 7–8, p. 1079–1113.

275 Cesare, B., 2008, Crustal melting: working with enclaves. In: Sawyer, E. W. & Brown,
276 M. (eds) Working with Migmatites. Mineralogical Association of Canada, Short
277 Course, v. 38, p. 37–55.

278 Cipar, J.H., Garber, J.M., Kylander-Clark, A.R., Smye, A.J., 2020, Active crustal
279 differentiation beneath the Rio Grande Rift: *Nature Geoscience*, v. 13, p. 758–763.

280 Clark, C., Fitzsimons, I. C. W., Healy, D. & Harley, S. L., 2011, How does the
281 continental crust get really hot: *Elements*, v. 7, p. 235–240.

282 Deng, Y., and Tesauro, M., 2016, Lithospheric strength variations in Mainland China:
283 Tectonic implications: *Tectonics*, v. 35, p. 2313–2333.

284 Gao, R., Chen, C., Lu, Z. W., Brown, L. D., Xiong, X. S., Li, W. H., & Deng, G., 2013,
285 New constraints on crustal structure and Moho topography in Central Tibet
286 revealed by SinoProbe deep seismic reflection profiling: *Tectonophysics*, v. 606,
287 p. 160–170.

288 Hacker B.R, Kelemen PB, Behn M.D., 2011, Differentiation of the continental crust by
289 relamination: *Earth and Planetary Science Letters*, v. 307, p. 501–16.

290 Hacker, B.R., Gnos, E., Ratschbacher, L., Grove, M., McWilliams, M., Sobolev, S.V.,
291 Wan, J. and Wu, Z.H., 2000, Hot and dry deep crustal xenoliths from Tibet:
292 *Science*, v. 287, p. 2463–2466.

293 Harley, S.L. & Motoyoshi, Y., 2000, Al zoning in orthopyroxene in a sapphirine

294 quartzite: evidence for >1120 °C UHT metamorphism in the Napier complex,
295 Antarctica, and implications for the entropy of sapphirine: *Contributions to*
296 *Mineralogy and Petrology*, v. 138, p. 293–307.

297 Hu, X., Garzanti, E., Moore, T., Raffi, I., 2015, Direct stratigraphic dating of India-Asia
298 collision onset at the Selandian (middle Paleocene, 59 ± 1 Ma): *Geology*, v. 43, no.
299 10, p. 859–862.

300 Hoskin, P.W.O., Black, L.P., 2000, Metamorphic zircon formation by solid-state
301 recrystallization of protolith igneous zircon: *Journal of Metamorphic Geology*, v.
302 18, no. 4, p. 423–439.

303 Kelsey, D.E., 2008, On ultrahigh-temperature crustal metamorphism: *Gondwana*
304 *Research*, v. 13, p.1–29.

305 Kemp, A.I.S., Hawkesworth, C. J., Foster, G.L., Paterson, B.A., Woodhead, J.D., Hergt,
306 J.M., Gray, C.M., and Whitehouse, M.J., 2007, Magmatic and Crustal
307 Differentiation History of Granitic Rocks from Hf-O Isotopes in Zircon: *Science*,
308 v. 315, p. 980–983.

309 Lai, S.C., and Qin, J.F., 2008, Petrology and geochemistry of the granulite xenoliths
310 from Cenozoic Qiangtang volcanic field: Implication for the nature of the lower
311 crust in the northern Tibetan plateau and the genesis of Cenozoic volcanic rocks:
312 *Acta Petrologica Sinica*, v. 24, p. 325–336.

313 Long, X., Wilde, S.A., Wang, Q., Yuan, C., Wang, X.C., Li, J., Jiang, Z., Dan, W., 2015,
314 Partial melting of thickened continental crust in central Tibet: Evidence from
315 geochemistry and geochronology of Eocene adakitic rhyolites in the northern

316 Qiangtang Terrane: *Earth and Planetary Science Letters*, v. 414, p. 30–44.

317 Molnar, P., England, P., & Martinod, J., 1993, Mantle dynamics, the uplift of the Tibetan
318 plateau, and the Indian monsoon: *Review of Geophysics*, v. 31, p. 357–396.

319 Motoyoshi, Y., Hensen, B.J., 2001, F-rich phlogopite stability in ultra-high temperature
320 metapelites from the Napier Complex, East Antarctica: *American Mineralogist*, v.
321 86, p. 1404–1413.

322 Rohrmann, A., Kapp, P., Carrapa, B., Reiners, P.W., Guynn, J., Ding, L., and Heizler,
323 M., 2012, Thermochronologic evidence for plateau formation in central Tibet by
324 45 Ma: *Geology*, v. 40, p. 187–190.

325 Rudnick, R.L., 1995, Making continental crust. *Nature*, v. 378, p. 571–578.

326 Santosh, M., Tsunogae, T., Ohyama, H., Sato, K., Li, J.H. & Liu, S.J., 2008, Carbonic
327 metamorphism at ultrahigh temperatures: Evidence from North China Craton:
328 *Earth and Planetary Science Letters*, v. 266, p. 149–165.

329 Tsunogae, T., Osanai, Y., Owada, M., Toyoshima, T., Hokada, T., Crowe, W.A., 2003,
330 High fluorine pargasites in ultrahigh temperature granulites from Tonagh Island in
331 the Archean Napier Complex, East Antarctica: *Lithos*, v. 70, p. 21–38.

332 Tunini, L., Jiménez-Munt, I., Fernandez, M., Vergés, J., Villaseñor, A., Melchiorre, M.,
333 and Afonso, J.C., 2016, Geophysical petrological model of the crust and upper
334 mantle in the India-Eurasia collision zone: *Tectonics*, v. 35, p.1642–1669.

335 Valley, J.W., Kinny, P.D., Schulze, D.J., Spicuzza, M.J., 1998, Zircon megacrysts from
336 kimberlite: oxygen isotope variability among mantle melts: *Contributions to*
337 *Mineralogy and Petrology*, v. 133, p. 1–11.

338 Wang B., Wei C.J., Tian W., Fu B., 2020, UHT metamorphism peaking above 1100 °C
 339 with slow cooling: insights from pelitic granulites in the Jining complex, North
 340 China Craton: *Journal of Petrology*, v. 61, no. 6, p. egaa070.

341 Wang, Q., Wyman, D.A., Xu, J., Dong, Y., Vasconcelos, P.M., Pearson, N., Wan, Y.,
 342 Dong, H., Li, C., Yu, Y., Zhu, T., Feng, X., Zhang, Q., Zi, F. Chu, Z., 2008, Eocene
 343 melting of subducting continental crust and early uplifting of central Tibet:
 344 Evidence from central–western Qiangtang high-K calc-alkaline andesites, dacites
 345 and rhyolites: *Earth and Planetary Science Letters*, v. 272, p. 158–171.

346 Wang, Q., Chung, S.L., Li, X.H., Wyman, D., Li, Z.X., Sun, W.D., Qiu, H.N., Liu, Y.S.,
 347 Zhu, Y.T., 2012, Crustal melting and flow beneath northern Tibet: Evidence from
 348 Mid-Miocene to Quaternary strongly peraluminous rhyolites in southern Kunlun
 349 Range: *Journal of Petrology*, v. 53, no. 12, p. 2523–2566.

350 Wang, Q., Hawkesworth, C.J., Wyman, D., Chung, S. L., Wug, F.Y., Li, X.H., Li, Z.
 351 X., Gou, G.N., Zhang, Z.X., Tang, G.J., Dan, W., Ma, L., Dong, Y.H., 2016,
 352 Pliocene–Quaternary crustal melting in central and northern Tibet with new
 353 insights into crustal flow: *Nature Communications*, doi: 10.1038/ncomms11888.

354 Wang, C., Dai, J., Zhao, X., Li, Y., Graham, S.A., He, D., Ran, B., Meng, J., 2014,
 355 Outward growth of the Tibetan Plateau during the Cenozoic: a review:
 356 *Tectonophysics*, v. 621, p. 1–43.

357 Wang, G., Thybo, H. & Artemieva, I. M., 2021, No mafic layer in 80 km thick Tibetan
 358 crust. *Nature Communications*, v. 12, p. 1069.

359 Zeng, Y., Ducea, M.N., Xu, J., Chen, J., Dong, Y.H., 2020, Negligible surface uplift

360 following foundering of thickened central Tibetan lower crust: *Geology*, v. 49, p.
361 45–50.

362 Zhang, X.Z., Dong, Y.S., Li, C., Deng, M.R., Zhang, L., Xu, W., 2014, Silurian high–
363 pressure granulites from Central Qiangtang, Tibet: Constraints on early Paleozoic
364 collision along the northeastern margin of Gondwana: *Earth and Planetary Science*
365 *Letters*, v. 405, p. 39–51.

366 Zhang, X.Z., Wang, Q., Wyman, D., Ou, Q., Qi, Y., Gou, G.N., Dan, W., Yang, Y.N.,
367 2022, Tibetan Plateau growth linked to crustal thermal transitions since the
368 Miocene: *Geology*, v.50, no. 5, p. 610–614.

369 Zindler, A., Hart, S., 1986, Chemical geodynamics: *Annual Review of Earth and*
370 *Planetary Sciences*, v. 14, p. 493–571.

Figure 1

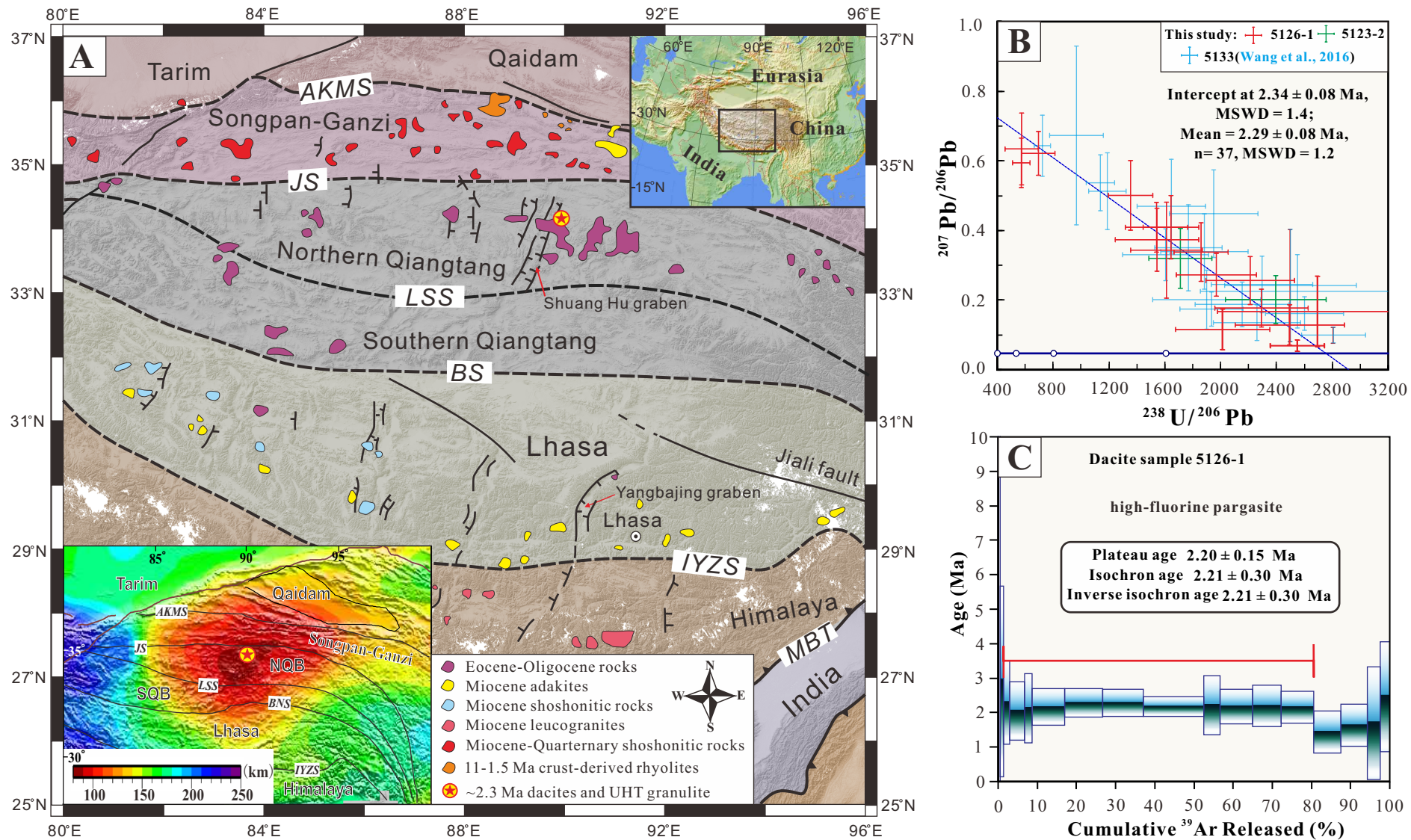


Figure 2


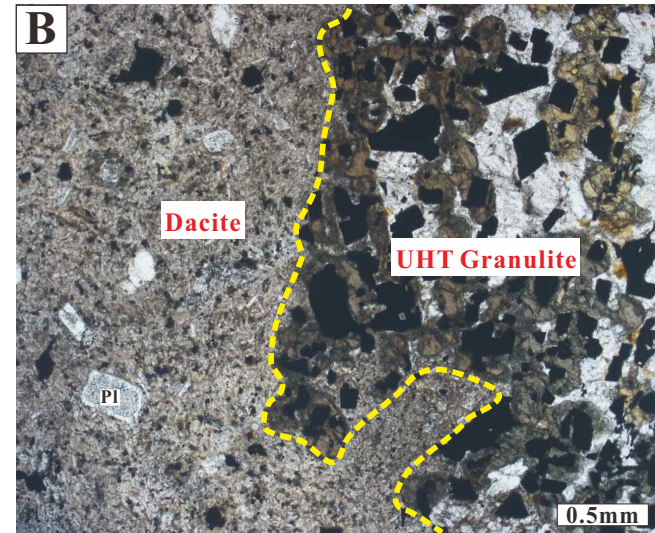
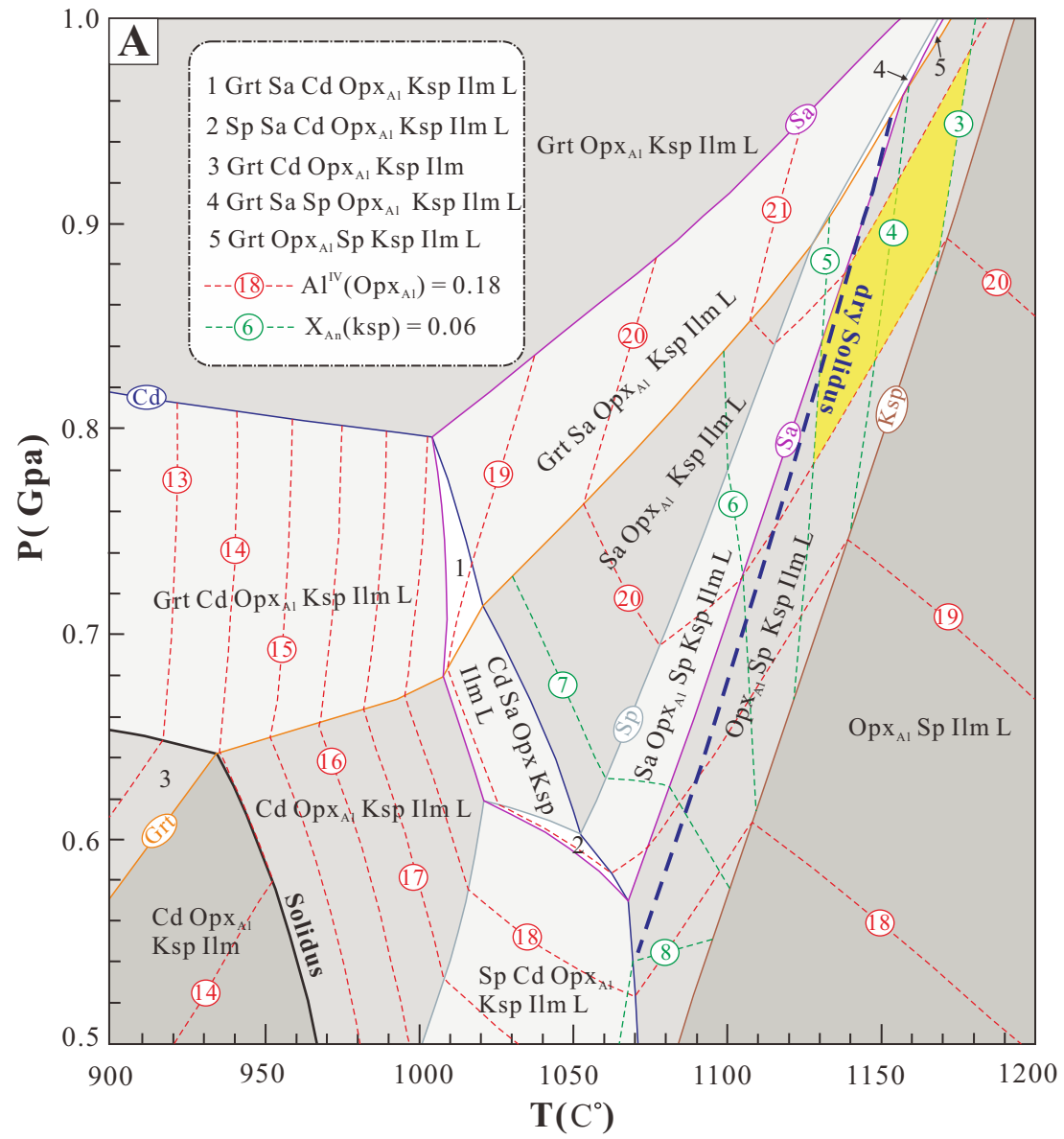
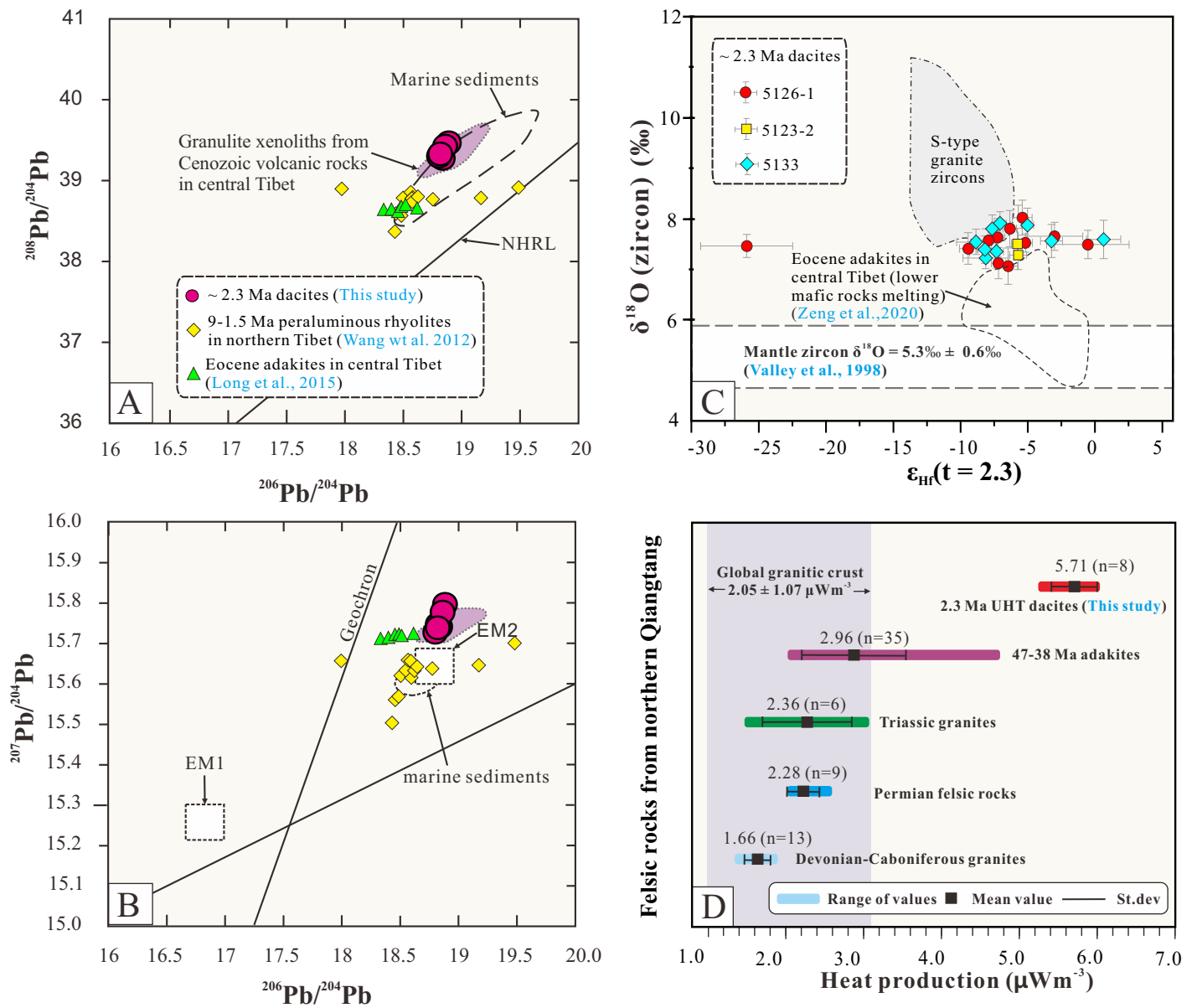
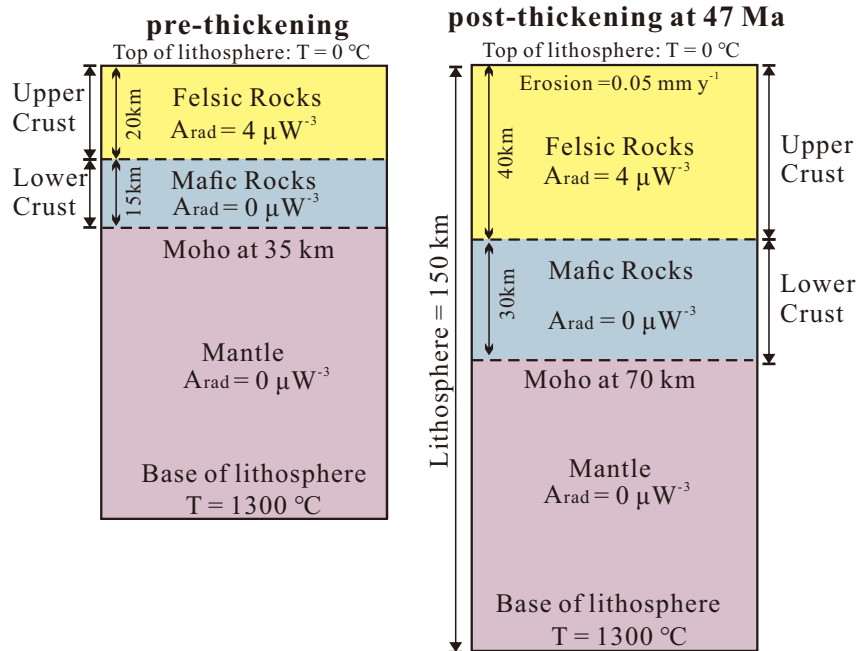


Figure 3



A

Alps-type



B

Tibet-type

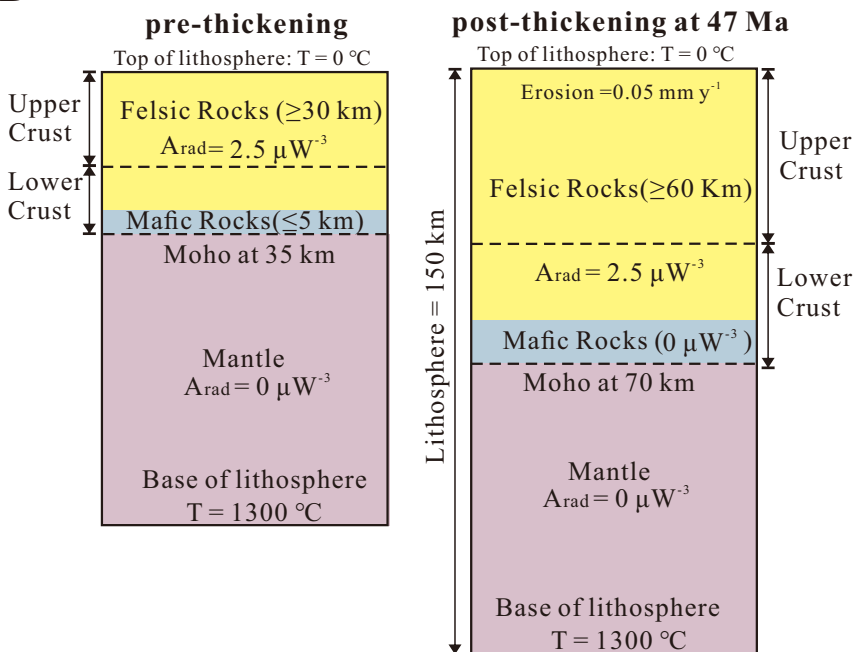


Figure 4

