# **VENTURE CAPITAL INVESTMENT IN CHINA:**

# Monitoring and Value-added

By Feng Li

Submitted to the School of City and Planning in partial fulfilment of the requirements for the award of Doctor of Philosophy

2009

UMI Number: U584383

#### All rights reserved

#### INFORMATION TO ALL USERS

The quality of this reproduction is dependent upon the quality of the copy submitted.

In the unlikely event that the author did not send a complete manuscript and there are missing pages, these will be noted. Also, if material had to be removed, a note will indicate the deletion.



#### UMI U584383

Published by ProQuest LLC 2013. Copyright in the Dissertation held by the Author.

Microform Edition © ProQuest LLC.

All rights reserved. This work is protected against unauthorized copying under Title 17, United States Code.



ProQuest LLC 789 East Eisenhower Parkway P.O. Box 1346 Ann Arbor, MI 48106-1346

#### **DECLARATION**

outside organisations.

concurrently submitted in candidature for any degree.
Signed(candidate) Date 28/)2/200
STATEMENT 1
This thesis is being submitted in partial fulfilment of the requirements for the degree of
Date . 2 & 1. 2 (2005)
STATEMENT 2
This thesis is the result of my own independent work/investigation, except where otherwise stated.  Other sources are acknowledged by explicit references.
Signed
STATEMENT 3

I hereby give consent for my thesis, if accepted, to be available for photocopying and for inter-library loan, and for the title and summary to be made available to

.....(candidate)

This work has not previously been accepted in substance for any degree and is not

# STATEMENT 4: PREVIOUSLY APPROVED BAR ON ACCESS

by the Graduate Development Committee.	
and for inter-library loans after expiry of a bar on access previously approv	ed
I hereby give consent for my thesis, if accepted, to be available for photocopyi	ng

#### **Abstract**

This dissertation seeks to contribute to the body of literature covering the field of inter-organizational relationships of entrepreneurial firms in developing economies. More specifically, this study attempts to fill a significant gap in the research into relationships between entrepreneurial firms and their venture capital investors in China. Even though it has been recognized that social capital embedded in inter-organizational relationship may be more important in imperfect completion characterized by weak institutional support and distorted information, there is little rigorous, theory-based, empirical research that focuses on the factors influencing the monitoring and value-added that start-up companies receive from their venture capital investors in developing countries. This dissertation contributes to the literature by developing and empirically testing a model of the monitoring and the value-added mechanisms and of the factors influencing those mechanisms.

Based on a review of the literature covering venture capital and related domains of research into inter-organizational relationships, this dissertation identifies formal and informal monitoring as the primary mechanism through which venture capital oversee their investees, and classifies resource and knowledge access as the major mechanisms through which venture capital investments add value to technology-based new firms beyond financing.

Building on received theories, an integrated model of the monitoring and value-added mechanisms, and the factors influencing those mechanisms is developed. The model draws on the agency theory and the asymmetric information and resource-based view of the firm in order to understand the factors influencing both mechanisms. These theories are complemented by social capital theory in identifying the factors facilitating monitoring and sharing resource/knowledge across organizational boundaries.

In order to test the model empirically, primary data were collected from fund managers of active Chinese venture capital using two sequential mail surveys. The primary data were complemented by archival data. The hypotheses were tested using multivariate statistical techniques, including multiple regression analysis and structural equation modelling. The model and the hypotheses received support from the empirical data.

This dissertation makes important contributions to the literature in the area of venture capital and inter-organizational relationships of technology-based new firms in the Chinese business environment. The findings have important practical implications for venture capital either seeking investment opportunities in China or already managing an existing investor relationship with a Chinese investee. In addition to venture capitalists, the findings have important implications for entrepreneurs.

# Acknowledgements

There are many people to whom I am indebted for helping and supporting me in this research and for making it not only possible but also an enjoyable and rewarding experience.

I would like to express my deepest gratitude to my previous dissertation supervisor Professor Dylan Jones-Evans. Without his encouragement, I would not have started my doctoral studies. Without his valuable support in various critical moments of the process this would not have been possible. His commitment to rigorous research has been inspiring and has had a strong influence on my development as a research student. His kindness and wisdom have guided and will always guide me in my studies and my life.

I am very thankful for Dr. Shin Lee for acting as my dissertation supervisor. She made a special effort to help me improve my dissertation and patiently checked my revisions during evenings and weekends. I learned a lot from her positive and precise work attitude. Her support and encouragement provided me with enormous help in my doctoral studies and in finalizing the dissertation. I am indebted to her for her strong support.

I would like to give special thanks to Professor Robin Jarvis of Kingston University and Dr. Gillian Bristow who acted as my external and internal examiners respectively and provided valuable comments that helped me to improve the quality of this dissertation. The final trimming of the dissertation was constructively influenced by their comments.

Critical to the success of this study was the contribution of a large number of fund managers of venture capital firms all over China who devoted their valuable time in responding to the survey. I am grateful for the time they devoted to this research. I also want to thank several fund managers who met me and shared their time and insights and greatly improved my understanding of the dynamics in the relationships between ventures and venture capitalists.

I want to thank everyone else at the School of City and Regional Planning at Cardiff University for helping and supporting me and providing me with an enjoyable working environment. I also want to thank Mr. Ben Miles, a very close friend, for his good company during my doctoral studies. Further, I want to thank all my friends for their encouragement and enjoyable free time.

Finally, I want to thank my parents for their love, support, and encouragement,

which have made me feel happy and positive every day.

Feng Li- June 2009

# **Table of Contents**

ABSTRA	CT1
ACKNO'	WLEDGEMENTSIII
TABLE (	OF CONTENTSV
LIST OF	FIGUREVIII
LIST OF	TABLESIX
СНАРТЕ	TR 1 INTRODUCTION1 -
1.1	RESEARCH BACKGROUND2
1.2	RESEARCH PROBLEM7
1.3	RESEARCH OBJECTIVES9
1.4	RESEARCH APPROACH AND METHODS12
1.5	CONCEPTS14
1.5.	Venture capital15 -
1.5.2	? Technology-Based Firms17 -
1.5	3 Guanxi18 -
1.5.	4 Complementarities20 -
1.5	5 Asymmetric Information22 -
1.5.	5 Agency Theory 23 -
1.5.	7 Monitoring24 -
1.5.	8 Formal Monitoring25 -
1.5.	9 Informal monitoring26 -
1.5.	10 Resource Dependence Perspective 27 -
1.5.	11 Resource-Based View27 -
1.5.	12 Resources29 -
1.5.	13 Knowledge 30 -
1.5.	
1.6	STRUCTURE OF THE DISSERTATION33
CHAPTE	CR 2 LITERATURE REVIEW34 -
2.1	CHINA'S VENTURE CAPITAL INDUSTRY34
2.1.	
2.1	•
2.2	UNIQUE CHALLENGES IN CHINA 42
2.2.	
2.3	EXTANT RESEARCH ON VENTURE CAPITAL51
<i>2.3</i> .	4
2.3	2 Venture capital monitoring 60 -

<i>2</i>	<i>3.3</i>	Venture capital value-added	69 -
2.4	A	PPLICABILITY OF THE THEORETICAL APPROACHES TO THE PRESENT STUDY	77 -
CHAP	TER	3 THE ANALYTICAL FRAMEWORK	79 -
3.1	I	NTRODUCTION	79 -
3.2	N	10NITORING MECHANISMS	79 -
<i>3</i>	2.1	Formal Monitoring and Perceived Information	80 -
<b>3</b>	2.2	Informal Monitoring and Perceived Information	82 -
3.3	V	ALUE-ADDING MECHANISMS	83 -
<i>3</i> .	3.1	Resource Access and Value-added	84 -
<i>3</i> .	<i>3.2</i>	Knowledge Access and Value-added	86 -
3.4	N	AODEL ON THE ROLE OF COMPLEMENTARITIES IN MONITORING AND VALUE-ADDED	88 -
<i>3</i> .	4. I	Complementarities and Guanxi	89 -
<i>3</i> .	4.2	Complementarities and Formal / Informal Monitoring	92 -
<i>3</i> .	<i>4.3</i>	Complementarities and Resource Access/Knowledge Access	93 -
3.5	T	HE ROLE OF GUANXI AS A FACILITATOR IN MONITORING AND VALUE-ADDED	94 -
<i>3</i> .	5.1	Guanxi and Formal Monitoring	95 -
<i>3</i> .	<i>5.2</i>	Guanxi and Informal Monitoring	96 -
<i>3</i> .	<i>5.3</i>	Formal and informal Monitoring	99 -
<i>3</i> .	<i>5.4</i>	Guanxi and Resource Access	99 -
<i>3</i> .	<i>5.5</i>	Guanxi and Knowledge Access	100 -
3.6	R	RELATIONSHIP BETWEEN VALUE ADDED AND PERCEIVED INFORMATION	103 -
3.7	S	UMMARY	105 -
CHAP:	TER	4 RESEARCH METHODOLOGY	107 -
4.1	I	NTRODUCTION:	107 -
4.2	P	POPULATION AND SAMPLE	107 -
4.3	S	URVEY	107 -
4.	3.1	Questionnaire	107 -
4.	<i>3.2</i>	Mailing Process and Response Pattern	108 -
4.	<i>3.3</i>	Missing Value Analysis	
4.	3.4	Analysis of Common Method Variance	110 -
4.4	S	TATISTICAL METHODS	110 -
4.	4.1	Confirmatory factor analysis	111 -
4.	4.2	Multiple linear regression analysis	113 -
4.	4.3	Testing Mediating Effects	118 -
4.	4.4	Structural Equation Modelling	123 -
4.5	C	CONSTRUCT OPERATIONALIZATIONS	128 -
4.	<i>5.1</i>	Variables in the Model of Monitoring and Value-added Mechanisms	129 -
4.	6.1	Reliability	146 -
1	62	Validity	- 148 -

4.6.3	Generalizability	152 -
4.6.4	Structural Equation Modelling (SEM) Method	153 -
CHAPTER	5 RESEARCH RESULTS	154 -
5.1 D	DESCRIPTIVE ANALYSIS	154 -
5.1.1	Description of the Sample Firms	154 -
5.1.2	Summary of the Descriptive Analysis	164 -
5.2 N	MODEL ON THE MONITORING MECHANISMS	164 -
5.2.1	Correlations Among Variables	165 -
5.2.2	Multiple Regression Analysis of Hypotheses	165 -
5.3 N	MODEL ON THE VALUE-ADDED MECHANISMS	167 -
<i>5.3.1</i>	Correlations Among Variables	168 -
5.3.2	Multiple Regression Analysis of Hypotheses	168 -
5.4	THE ROLE OF COMPLEMENTARITIES AND GUANXI IN INTEGRATED MONITORIN	NG AND
VALUE-A	ADDED MODEL	
5.4.1	Correlations Among Variables	
5.4.2	Multiple Regression Analysis of Hypothesis	
5.4.3	Multiple Regression Analysis of Mediation Effects	
5.5 I	NTEGRATED STRUCTURAL EQUATION MODEL	
5.5.1	Model Fit and Nested Model Testing	
5.5.2	Path Analyses	192 -
CHAPTER	6 DISCUSSION AND CONCLUSIONS	201 -
6.1 I	DISCUSSION OF THE RESULTS	201
6.1.1	Model on the monitoring mechanism	203 -
6.1.2	Model on the Value-added Mechanisms	204 -
6.1.3	Model on the Role of Complementarities in Monitoring and Value-added	205 -
6.1.4	Model on the Role of Guanxi in Monitoring and Value-added	206 -
6.1.5	Model on the relationship between value added and monitoring	207 -
6.2	THEORETICAL AND EMPIRICAL CONTRIBUTIONS OF THE DISSERTATION	208
6.2.1	Contributions to the Literature on Venture Capital in transitional economy	208 -
6.2.2	Contributions to the Literature on Inter-organizational Relationships	
6.3 N	MANAGERIAL IMPLICATIONS	
6.3.1	Implications for Venture Capital Investors	
6.3.2	Implications for Entrepreneurs	
6.4 I	LIMITATIONS OF THE STUDY	220
REFEREN	ICES	224 -
APPENDI	X A COVER LETTER OF QUESTIONNAIRE	291 -
ADDENINI	Y D OLIFSTIONNAIDE	- 293 -

### LIST OF FIGURE

Figure 3-1 Model of the Monitoring	80
Figure 3-2 Model of the Value-added	84
Figure 3-3 Model of the Value-added	89
Figure 3-4 Model of Guanxi as a Facilitator	95
Figure 3-5 Model of Guanxi as a Facilitator	104
Figure 3-6 Integrated model	106
Figure 4-1 Illustration of Mediation Effect	119
Figure 5-1 Structural equation-modelling results of the hypothesized in	integrated model 192

### LIST OF TABLES

Table 3.1 Summary of the Hypotheses	105 -
Table 4.1 Goodness-of-fit criteria in structural equation modeling used in this study	. 125 -
Table 4.2 Initial Eigenvalues	. 131 -
Table 4.3 measurement items and factor loadings for the monitoring construct	. 132 -
Table 4.4 descriptive statistics of the dependent variable in the model of monitoring mechanisms	· 132 -
Table 4.5 Descriptive Statistics of the independent variables in the model of monitoring mechanism	· 133 -
Table 4.6 Initial Eigenvalues	. <i>133</i> -
Table 4.7 Rotated factor pattern matrix and Factor structure matrix	. 134 -
Table 4.8 Initial Eigenvalues	- <i>137</i> -
Table 4.9 measurement items and factor loadings for the value-added construct	- <i>137</i> -
Table 4.10 Descriptive statistics of the dependent variable in the model of monitoring mechanisms	- <i>138</i> -
Table 4.11 Descriptive Statistics of the independent variables in the model of monitoring	
mechanism	- 138 <b>-</b>
Table 4.12 Initial Eigenvalues	- 139 -
Table 4.13 Rotated factor pattern matrix and Factor structure matrix	- 139 -
Table 4.14 Descriptive Statistics of the independent variables in the model of monitoring	
mechanism	- 141 -
Table 4.15 measurement items and factor loadings for the complementarities construct	- 143 -
Table 4.16 measurement items and factor loadings for the pre-contract Guanxi construct	- 144 -
Table 4.17 measurement items and factor loadings for the post-contract Guanxi construct	- 144 -
Table 4.18 Elements of reliability, validity, and generalizability	- 145 -
Table 4.19 Summery of the constructs	- 148 -
Table 5.1 Age of sample firms	- 155 -
Table 5.2 Fund size of the sample firms (USD Million)	- 157 -
Table 5.3 Geographic location of the sample firms	- 159 -
Table 5.4 Ownership of the sample firms	- 161 -
Table 5.5 Industry preference of respondent	- 161 -
Table 5.6 Education level	- 162 -
Table 5.7 Degree subject	- 162 -
Table 5.8 Previous work experience	- 163 <b>-</b>
Table 5.9 Years in venture capital industry	- 163 -
Table 5.10 Venture capital experience outside of China	- 164 <b>-</b>
Table 5. 11 Correlations among variables in the model on the value-added mechanisms	- 165 -
Table 5.12 Regression Tests of Hypotheses 1-2: formal and informal monitoring influencing the	

accuracy and adequacy of perceived information from investees	- 166 -
Table 5.13 Correlations among variables in the model on the value-added mechanisms	- 168 -
Table 5.14 Regression Tests of Hypotheses 3-4: resource access and knowledge access influencing	
the accuracy and adequacy of perceived information from investees	- 169 -
Table 5.15 Correlations among variables in the model on the value-added mechanisms	- 172 -
Table 5.16 Regression Tests of Hypotheses 5: resource access and knowledge access influencing the	
accuracy and adequacy of perceived information from investees	<i>- 173 -</i>
Table 5.17 Regression Tests of Hypotheses 6 and 10: Complementarities and Guanxi influencing	
formal monitoring	175 -
Table 5.18 Regression Tests of Hypotheses 7 and 11: Complementarities and Guanxi influencing	
informal monitoring	<i>177</i> -
Table 5.19 Regression Tests of Hypotheses 13: Informal Monitoring influencing Formal Monitoring	<i>178</i> -
Table 5.20 Regression Tests of Hypotheses 8 and 13: Complementarities and Guanxi influencing	
resource access	179 -
Table 5.21 Regression Tests of Hypotheses 9 and 14: Complementarities and Guanxi influencing	
knowledge access	181 -
Table 5.22 Regression Tests of Hypotheses 18: Valued added influencing Monitoring	182 -
Table 5.23 Mediation test of Guanxi mediating the positive relationship between complementarities	
and informal monitoring	184 -
Table 5.24 Regression Tests of Hypotheses 12: Guanxi mediating Complementarities influence to	
informal monitoring	185 -
Table 5.25 Mediation test of Guanxi mediating the positive relationship between complementarities	
and Resource Access	18 <b>6</b> -
Table 5.26 Mediation test of Guanxi mediating the positive relationship between complementarities	
and informal monitoring	186 -
Table 5.27 Regression Tests of Hypotheses 18: Guanxi mediating Complementarities influence to	
informal monitoring	188 -
Table 5.28 Goodness of fit statistics for the structural equation models	189 -
Table 5.29 Nested model testing sequence and difference tests	190 -
Table 5.30 Structure equation modelling tests of hypotheses	19 <b>3</b> -
Table 5.31 Path analysis of Hypothesis 12	
Table 5.32 Path analysis of Hypothesis 16	197 -
Table 5.33 Path analysis of Hypothesis 17	. <b>- 198 -</b>
Table 5.34 Standardized total effect	
Table 5 35 Summary of the results	199 -

# **CHAPTER 1 INTRODUCTION**

James Wolfensohn, the recent World Bank President, once said, "The Chinese have accomplished in only 20 years what would take many other countries two centuries to achieve". Statements such as these are not far-fetched: apart from undergoing many structural changes, China has maintained gross domestic product (GDP) growth rates of 8 per cent per annum since 1980, has an increasingly affluent population of approximately 1.3 billion and an emerging middle class, making it an economic powerhouse in the region. In 2007, China overtook Germany and became the third largest economy in the world in terms of GDP (Wall Street Journal July 16, 2007).

These developments have attracted a lot of attention from overseas investors and - not surprisingly - a considerable amount of foreign capital. Of particular interest to investors have been venture capital investments in recent years (Business Week, 2006). Statistics show that in 2006, China took second place in the world as the country with the largest amount of venture capital investments after the United States (Financial Times, 2007). Given China's fast growing economy and promising future, Western interest is unlikely to subside any time soon. Yet, entering the Chinese market is not straightforward. Even outside of Asia, there is ample evidence of significant cross-country differences in venture capital markets and their internal structures, making it difficult for industry professionals to move from one market to another. While the gap appears to be shrinking among Western - particularly European and North American - markets in recent years (Oehler et al., 2006), the disparities between the Western venture capital markets and the emerging venture capital market in China remain large (Pukthuanthong, 2007). In the West, legal protection, efficiency, and public information disclosure are important factors for investors. In contrast, personal relationships, networking, and

harmony are ranked highly in East Asia (Ahlstrom and Bruton, 2001; Chen, 2006). The Chinese culture in particular places a large emphasis on the maintenance of so-called "Guanxi", under which harmony with and within organizations is frequently in favour over information disclosure and shareholder rights (Bruton et al., 2004). While Western business culture emphasizes shareholder rights protection and information transparency, Chinese business culture focuses on networking, harmony, and seniority. In addition, the Chinese culture typically has a high tolerance for information asymmetry between the firm's insiders and external investors as well as outside board members (Bruton et al., 2002b).

A proper understanding of these differences and the challenges they create is very important, particularly in an industry that is already as complex and risky as the venture capital market. Given the difference of institutional environment, it is particularly important for venture capitalists to understand how to effectively monitor Chinese investees, how to add the potential economic value for these portfolio firms, and how to manage the relationship within the Chinese business culture environment. So far, there has been no rigorous empirical research into these issues. To help Western investors avoid potentially costly mistakes, this study aims to provide a detailed first ever empirical research on inter-organization relationship between China's venture capital firms and their technology-based portfolio companies.

In the second part of this chapter, research background, research problem, research objectives, and research approach and methods are introduced. At the end of the chapter the key concepts are defined and explained.

## 1.1 Research Background

While China offers growth opportunities for firms, it also imposes challenges for

them. China's formal institutional constraints such as inefficient legal frameworks and weak intellectual property rights pose significant problems for technology-based firms. In addition to those constraints, technology-based firms are also, in general, associated with long product development lead time, unproven markets, limited asset base (Van Auken, 2004), and are highly dependent on external resources such as financing and managerial skills (Van Auken 2000, 2004; Van Auken and Sonneborn, 2001; Jarillo, 1989; Pfeffer and Salancik, 1978; Stinchcombe, 1965). These issues generate investor apprehension about investing in technology-based firms. Venture capital is commonly cited as important sources of capital for technology-based firms with high growth potential. Previous researches show venture capital provides not only money, but also, often close supervision, valuable, hands-on help and expertise in turning new ventures into successes (Hellmann and Puri, 2000; Sapienza, 1992).

The main unit of analysis in this study is the inter-organizational relationships between venture capital investors and their technology-based portfolio companies in China. The purpose for selecting technology-based firms is that venture capital investors can potentially have a significant influence on the performance of technology-based firms (Gompers and Lerner, 1998; Hellmann and Puri, 2001; Maula and Murray, 2000). Building on received theories and empirical research, the present dissertation develops and validates an integrated multi-theoretic model of the monitoring and value-added mechanisms and the factors influencing these mechanisms in the relationships between venture capital and their technology-based portfolio firms in China.

One of the key perspectives of this analysis is the agency theory. Based on the assumptions of agency theory, the objectives of the agent may not align perfectly with those of the principal. Furthermore, asymmetric information makes it hard for the principal to select and monitor the agent. Goal incongruence and asymmetric

information may give rise for agency problems including adverse selection and moral hazard problems (Eisenhardt, 1989). Most of the existing literature on venture capital generally understands venture capital from an agency perspective (Zeng, 2004). There are severe information and incentive problems associated with venture capital investment because venture capital is focused on investing in young and unproven technology-based firms. Solutions to these problems are critical to success of venture capital financing (Kaplan and Stromberg, 2003). Previous research on venture capital suggested venture capital may relieve the problems caused by asymmetric information and goal incongruence through both formal and informal monitoring (Tsui et al., 2004; Pruthi and Wright, 2003). These two monitoring mechanisms have been factored into the integrated multi-theoretic model in this dissertation.

Another key perspective of this analysis is the resource-based theory of the firm, which views firm resources as the primary determinant of competitive advantage of the firm (Barney, 1991; Penrose, 1959). It is recognized that technology-based start-ups often lack some critically important complementary resources (Teece, 1986). Therefore, resource-combining alliances with venture capital are often an important strategy for technology-based firms (Park et al., 2001; Rothaermel and Deeds, 2001; Deeds and Hill, 1996; Eisenhardt and Schoonhoven, 1996; Rothwell, 1989; Rothwell and Zegweld, 1982). For a technology-based firm, venture capital investments may be a potential way of accessing resource with venture capital firms.

Some researchers argue that closer relationships can assist monitoring progress (Smith, 2003; Pukthuanthong et al., 2007; Bruton et al., 2002; Lee and Dawes, 2005). Other researchers state that better relationships facilitate resource and knowledge sharing between organizations (Nahapiet and Ghoshal, 1998; Tsai and

Ghoshal, 1998; Yli-Renko et al., 2001a). This dissertation applies social capital theory in explaining some of the variation in the level of formal and informal monitoring, resource and knowledge access. Contributing to the understanding of the social capital theory, the present study provides new empirical evidence on incentive and influence of social capital in China, where Guanxi (explained later in this Chapter) is widely recognized and playing a central role in business (Standifird and Marshall, 2000).

The last key perspective of this analysis is the theory of inter-organization relationship. Previous literature suggests that the greater the environmental uncertainty, the more likely it is that firms will rely on inter-organizational relationship to mitigate risk (Pfeffer and Salancik, 1978; Powell, 1990). The social capital embedded in inter-organizational relationship may be more important in imperfect competition characterized by weak institutional support and distorted information (Burt, 1997). Given that most existing research has taken place in relatively stable Western economies, it follows that the inter-organizational relationship in China may embody more useful social capital that can compensate for China's lack of market-supporting institutions such as transparent laws and regulations (Peng and Heath, 1996). These settings, therefore, offer a fascinating context in which to explore the inter-organizational relationships which is largely dominated by research that counts the number of relationships and examines the network structures, rather than analyzing specific relationships in more detail (Stuart, 2000; Yli-Renko et al., 2001a).

Inter-organization relationships are basically the inter-personal ties between two organizations. Most Chinese cultivate intricate and pervasive personal ties, called Guanxi, which govern their attitudes toward social and business relationships (Tsui and Farth, 1997). Although managers all over the world devote a considerable amount of time and energy to cultivating interpersonal ties

(Mintzberg, 1973), Chinese managers have a widely noted cultural propensity and institutional imperatives to rely on informal interpersonal ties, and to resort to personal connection to achieve organizational goals (Luo and Chen, 1997; Boisot and Child, 1996; Peng and Heath, 1996). As a result, the present study used primary data collected from fund managers of venture capital firms based in mainland China since China represents an ideal research laboratory in which to explore the inter-organizational relationships.

It has to be bore in mind that the inter-organization relationship between the venture capital firms and the investee companies is very important to discuss. The present study seeks to contribute to the literature by developing an integrated multi-theoretic model of monitoring and value-added mechanisms and how Guanxi and complementarities influence those mechanisms. By building the model on the basis of received theories and empirical research in related fields, and by testing the model and hypotheses by means of primary data, the present study hopes to create a better understanding of venture capital and of the monitoring and value added activities as related specifically to technology-based firms in China. This study also hopes to contribute to the larger body of literature on inter-organizational relationships by examining the relationship within Chinese venture capital industry. The findings have important practical implications for both China's venture capital and entrepreneur on selecting investees/investors, and managing existing investment relationships with investees/investors as well as for seeking to maximize investment/enterprise's performance. Finally, to our knowledge, this is the first empirical study that examines the impacts of Guanxi and complementarities on monitoring and value-added mechanisms in transitional economies context and in the context of China. Therefore, we see a contribution to the management literature on transitional economies as well as the Chinese context.

#### 1.2 Research Problem

There is some evidence that the operation of venture capital in emerging markets shares some features with that in the more developed markets of the West, but that there are also substantial differences (e.g., Bruton and Ahlstrom, 2003; Bruton et al., 2002; Bruton et al., 2004). Previous studies have examined specific countries such as China (Bruton and Ahlstrom, 2003). These studies have found that while the model of venture capital in developed markets has relevance to the practice of venture capital in China, little is known about how these models require change for Chinese market. The present dissertation focuses on the monitoring and value-added provided by venture capital investors for their portfolio companies.

Based on previous research on venture capital in developed markets which has suggested that venture capital firm through monitoring and value added activities can make a positive impact on the performance of portfolio companies (Kann, 2000; Kelley and Spinelli, 2001; Gompers and Lerner, 1998; Maula and Murray, 2000a). However, there is a significant gap in the research on the actual relationships and the mechanisms through which venture capital investors may actually mitigate agency risk and influence the performance of technology-based firms. This dissertation attempts to fill this major research omission by developing theory-based hypotheses about the factors affecting the monitoring and value-added, and by testing these hypotheses using primary data collected from the fund managers of venture capital firms based in mainland China. The main research problem can be defined as a question

What are the key mechanisms through which venture capital investments mitigate agency risk and add value to technology-based firms, and what factors influence these mechanisms?

In order to tackle the research problem, the first challenge is to conceptualize the

monitoring and value-added mechanisms on the basis of the literature and theoretical reasoning. The research problem is broken into three generic research questions. The first generic research question is

What are the key mechanisms through which venture capital investors may actually mitigate agency risk in the relatively uncertain institutional environment?

The second generic research question is

What are the key mechanisms through which venture capital investors may actually add value to portfolio companies in transitional economies?

In addition to understanding what the monitoring and value-added mechanisms are, it is important to understand how these mechanisms work, and what influences them. Therefore, the third generic research question is

What factors influence monitoring and value-added mechanisms?

The above three research questions have normative implications for venture capitalists. The factors affecting the monitoring and value-added can be divided into structural factors that can only be managed trough selecting a right partner, and behavioural factors that can be managed within the relationship (Stronks et al., 2008). Because of the structural factors that cannot be managed after the investment has been made, the selection of suitable complementary investors is very important. Therefore, the fourth generic research question is

How should venture capitalists select technology-based firms?

In addition to structural factors that cannot be managed after the relationship has been established, there may be behavioural factors affecting the monitoring and value-added that can be managed within the investment relationship. Understanding these factors helps in managing the investment relationships. Therefore, the fifth generic research question is

How should venture capitalists manage their relationships with technology-based firms?

# 1.3 Research Objectives

The overall objective of this dissertation is to identify the monitoring and value-added mechanisms and to identify the factors that affect these mechanisms. The detailed objectives of the dissertation are:

- 1. To review and analyze the research on venture capital and related fields in Western countries
- 2. To review recent research on venture capital in China
- 3. To review the literature on China's regulatory systems, capital market structure and culture distinction to study venture capital in a Chinese business setting
- To review the theoretical approaches applicable to the analysis of monitoring and value-added provided by venture capital investors in China
- 5. To conceptualize the mechanisms through which venture capital investors monitor and add value to their portfolio companies
- 6. To conceptualize the factors that influence the mechanisms through which venture capital investors monitor and add value to their portfolio companies
- 7. To generate a set of empirically testable hypotheses linking the monitor and value-added mechanisms to the factors affecting them
- 8. To empirically test the hypotheses. This will include operationalizing the theoretical constructs, designing the research instrument, identifying a suitable sample, designing and carrying out the data collection, and using suitable quantitative methods to statistically test the hypotheses

- 9. To present conclusions regarding the significance, reliability, and validity of the results of the study
- 10. To discuss the theoretical, empirical, and practical implications of the findings of this study

This study, focusing on venture capital investment in China, is of particular interest to venture capitalists, is also interesting to entrepreneurs, policy makers and academics.

A number of stakeholders, including Western venture capitalists, can learn how to effectively monitor and add the potential economic value to Chinese portfolio firms from the result of the present study. In addition, it is of particular interest to Western venture capitalists to understand how Guanxi and complementarities influences these two mechanisms. This knowledge may help venture capitalists to manage the relationship with investees in the Chinese business culture environment. It may also help them to select those firms that are likely to be complementary to them with respect to monitoring and value-added requirements.

Second, this research is of interest to entrepreneurs. Especially with regard to understanding what matters to venture capitalists during the selection phase, and what factors drive this selection behaviour. This can help entrepreneurs to better choose the appropriate investor, and may increase his/her chances of finding appropriate venture capital financing. Also, understanding how venture capital can affect company growth is of major interest to the entrepreneur, as it can allow entrepreneur to select the investor that is likely to fit the business plan growth perspectives best, and may increase the chances of finding the right venture capitalist for the business.

Policy makers are interested in understanding what incentives can stimulate partnerships between venture capital firms and entrepreneurs and what factors affect venture capitalists' monitoring and value-added mechanism. It may also interest to them to know whether public funds behave differently from non-public and public/private partnerships, both with respect to monitoring and value-added mechanism. Understanding how venture capital and entrepreneur could also create new value through the inter-organisational relationships. This is of major concern to Chinese policy makers, trying to increase employment levels and develop domestic technology-based firms.

Finally, this study is of interest to academics and can make an important contribution to management science. It is the first rigorous empirical analysis of relationships between venture capitalists and technology-based firms in the transitional economy of China. Most existing research has taken place in relatively stable, Western economies and some researchers argued that inter-organizational relationship in transitional economies such as China may embody more useful social capital that can compensate for these countries' lack of market supporting institutions such as transparent laws and regulations (Peng and Heath, 1996). By building a theoretically grounded model of the monitoring and value-added mechanisms and the factors affecting these mechanisms in China, the present study will provide empirical support for previous theoretical venture capital research on Guanxi, monitoring and value-added in transitional economy setting and giving a deeper understanding of relationships of venture capital investors with their portfolio companies in transitional economy. This study comprehensively analyses monitoring and value-adding mechanisms and the factors influencing them. By employing primary data collected from the fund managers of venture capital based in mainland China, it has been able to test the roles of different monitoring and value-adding mechanisms and the factors

influencing these mechanisms, especially Guanxi, thus creating increased understanding of the monitoring and value-added processes in venture capital investment in a transitional economy.

# 1.4 Research Approach and Methods

The lack of research into the monitoring and value-added conducted by venture capital investors raise a question of the most appropriate research approach. The lack of previous research could justify an explorative research method. But this method has been soundly criticized by many researchers for its unsophisticated design and inability to achieve conclusive results (Aaker, Kumar and Day, 2001; Zikmund, 1994; Armstrong, 1970). Armstrong (1970) argued that the exploratory approach tends to be akin to a projective test in psychology. The researcher has much more freedom to read his/her own ideas into the data. He/she can experiment with an almost unlimited number of possible models and choose one which fits his/her needs. Zikmund (1994) suggested that the best way to avoid the problems associated with using exploratory research is not to do exploratory research. More precisely, researcher should try to reduce the degree of exploratory work in a given study by the extensive use of a priori analysis as it forces the researcher to develop most of the model before he/she looks at the data. The present study evades by a sophisticated research these problems using more methodology—Structural Equation Modelling (SEM) which is a statistical technique that integrates multivariate techniques like regression analysis and factor analysis.

Structural Equation Modelling has increasingly been seen as a useful quantitative technique for specifying, estimating, and testing hypothesized models describing relationships among a set of substantively meaningful variables (Thompson & Daniel, 1996). This approach requires wide and extensive literature

reviews of relevant fields to understand the relevant concepts both in theory and in practice and to identify the most important facets of constructs (latent variables) and the measurement items (observed variables) which have to be developed on the basis of previous research. This approach greatly restricts the freedom of the researcher in massaging the data and produces largely conclusive results.

While there is little research into the specific topic of the present dissertation, the monitoring and value-added mechanisms conducted by venture capital investors to their portfolio companies, there is a lot of research into related, relatively similar contexts of inter-organizational relationships (e.g. Bergemann and Hege, 1998; Reid, 1998, 1999; Kaplan and Stromberg, 2003). By reviewing thoroughly relevant research in these related fields and identifying the commonalities in these literatures, it is possible to build relatively strong hypotheses on these mechanisms.

The Structural Equation Modelling approach advances the understanding of monitoring and value-added mechanisms in venture capital investment further than what would be possible through an explorative survey and helps to consolidate the existing streams of literature on inter-organizational relationships by identifying commonalities in these literatures and validating the hypothesis in the context of venture capital in transitional economies. By conducting a thorough literature review, consolidating the literature, building robust hypotheses, and testing them empirically in the context of venture capital in China, the present study attempts to contribute not only to the understanding of venture capital but also to a more specific understanding of inter-organizational relationships in China.

The conceptual frameworks and the hypotheses of the dissertation are developed on the basis of an extensive review of research into both venture capital and related fields in Western countries and China, and of theoretical approaches relevant to the analyses of the monitoring and value-added conducted by venture capital investors to their portfolio companies. Theoretical constructs are then operationalized by adopting measures from previous research, and by developing new theory-based measures where needed. Exploratory interviews with venture capital investors are used in developing the hypotheses and the questionnaire instrument. The hypotheses are thus tested empirically using statistical methods. The data used in the analyses were collected with face to face interview and mail survey in September 2006 from the fund managers of venture capital firms based in mainland China. The primary data collected with the mail survey is complemented by secondary data gathered from several databases such as IPO2Zero.com.cn. The hypotheses are tested by confirmatory factor analysis, multiple regression analysis, and structural equation modelling.

By building on received theories and empirical research and developing an integrated model of the monitoring and value added mechanisms and the factors influencing those mechanisms, by collecting both primary and secondary data, and by subjecting the hypotheses to rigorous empirical testing, this dissertation aims to consolidate and expand the existing literature on relationships between venture capitalists and their portfolio companies and to contribute also to a wider body of literature on inter-organizational relationships between investors and investees.

### 1.5 Concepts

In this section, the key concepts are defined and explained. While this section presents some of the definitions, the operationalizations used in the empirical part of the dissertation are described in more detail in the methodology chapter (Chapter 4).

#### 1.5.1 Venture capital

The board concept of "venture capital" dates back for centuries. The roots of the venture capital industry lie as far back as the fifteenth century with the activities of merchant ventures who were active traders in the Far and Middle East where they also set up commercial enterprises (Reid, 1998). It is also believed that primitive venture capital was originally practiced in the Arabian Peninsula even in the pre-Islamic era. Cizakca (1995) finds the root of Venture Capital in the Islamic world. He argued that the Italians borrowed the Islamic version of Venture Capital 'Mudaraba Concept', in the tenth century and it then spread throughout Europe. However, Mudaraba offers some characteristics of venture capital, but differs in others.

The first contemporary venture capital firm was established in 1946 by MIT President Karl Compton, General Georges F. Doriot. The U.S. National Venture Capital Association defined venture capital as: "money provided by professionals who invest alongside management in young, rapidly growing companies that have the potential to develop into significant economic contributors" (NVCA 2001). Lorenz (1989) defined venture capital as long-term equity-based risk finance where the primary reward for the investor is capital gain. Bygrave and Timmons (1992:1) described venture capital as having a catalytic role in the entrepreneurial process, being fundamental value creation that triggers and sustains economic growth and revival. Wright and Robbie (1998) defined venture capital as investments by professional investors of long-term, unquoted, risk equity finance in new firms where the primary reward is eventual capital gain supplemented by dividend yield. Hellmann (2000b) defined venture capital as "professionally managed, equity-like financing of young, growth-oriented private companies". All these definitions focus on the type of investments venture capitalists make and the rewards they gain from it. Further analysis of the development of the venture capital industry is conducted in chapter 2.

However, there is more to venture capital than investing and exiting from investments. Gompers and Lerner (1999b:2-4) argued against the misguided belief that venture capitalists can add little value to young firms aside from providing money, or can be easily duplicated by an institution whose core strengths are very different. They went on to argue that these misconceptions have often led not only to a failure to capitalize on attractive opportunities but also to a substantial destruction of value. In their book, Gompers and Lerner defined venture capital as a process. They argued that venture capital can be viewed as a cycle that starts with the raising of a venture fund, proceeds through the investing in, monitoring of, and adding value to firms; the cycle continues as the venture capitalist exits successful deals and returns capital to their investors, to renew itself as the venture capitalist raises additional funds. This definition points to the very important monitoring and value-adding role of venture capitalists (Hellmann and Puri, 2000a; 2000b; Sapienza, 1992). Supporting this view, Hellmann (2000b) argued that a simple analogy of the role of venture capital is to consider venture capitalists as sport coaches. In his view, entrepreneurs are like athletes, who fight the actual game and get most of the glory in case of success, while venture capitalists are like coaches, who choose which athletes get to play, who train and monitor them, and who try to create the most favourable conditions for them to succeed in. Without coaches, inexperienced athletes would spend extraordinary effort on the wrong task. According to Hellmann, venture capitalists can similarly provide mentoring and guidance that helps entrepreneurs to turn their efforts into success.

An important aspect in venture capital is the manner in which venture capital firms are organized. Most of the professional venture capital firms are organized as limited partnerships in which the partners of the venture capital firm act as

general partners, while the institutional investors and other investors in the venture capital fund act as limited partners (Sahlman, 1990). This structure has been found to be efficient in alleviating agency problems between the investors and venture capital firms by providing strong incentives for venture capitalists to monitor and add value to the ventures (Gompers and Lerner, 1996; 1999a).

In China, the term "venture capital" is defined more broadly than it is in the USA. For example, all of the funds in the sample chosen for this study undertake early-stage investments, but they also finance later stage investments (which is referred to as "private equity" not "venture capital" in the US). Hence, we do not exclude venture capital firms from the sample data on the basis of the stage of development, because the same venture capital managers in the sample have contemporaneously invested in both early stage projects and buyouts. As such, we use the term "venture capital" in the broad definition of the term.

### 1.5.2 Technology-Based Firms

The definition of technology-based firms has many variations (Jones-Evans and Westhead, 1996). Typically, technology-based firms have been defined as businesses based on the exploiting of technological resources (Yli-Renko, 1999). In the present study, technology-based firms are defined on the basis of *the Venture Economics*' classification of high technology firms, which includes companies operating in the following sectors: biotechnology, medical/health science, Internet specific, communications, computer software and services, computer hardware and semiconductors/other electronics and new energy.

In addition to the term technology-based firm, we use synonymously the term portfolio company, which refers to a company in which a venture capitalist has made an equity investment. Similarly, the words 'investee', 'start-up', and

'venture' are also used as synonyms for portfolio company. All these terms are used to refer to technology-based firms in the study.

#### 1.5.3 Guanxi

Social capital theory suggests that inter-organizational relationships facilitate the exchange of information and resources (Nahapiet and Ghoshal, 1998; Tsai and Ghoshal, 1998; Yli-Renko et al., 2001a). Social capital consists of networks of relationships and resources inherent in these networks (Bourdieu, 1985; Coleman, 1988). Research on social networks of entrepreneurs revealed that entrepreneurs obtain information and advice from network members (Birley, 1985) and access bank loans through contacts (Uzzi, 1999).

The idea of social capital and social networks in the Chinese context captures the indigenous social phenomenon called Guanxi (King, 1991; Luo, 2000; Tsui and Farh, 1997). The Chinese phrase "Guanxi" consists of two characters. The character "閱 (guan)" means a gate or a hurdle, and "系 (xi)" refers to a tie, a relationship, or a connection. So Guanxi literally means "pass the gate and get connected." The concept of Guanxi refers to interpersonal relationships or connections and can be applied not only to kinship and friendship relationships but also to social connections, such as dyadic relationships (Bond and Hwang, 1987; Jacobs, 1979).

Research on Guanxi is not new. As early as the 1940s, the eminent Chinese anthropologist Fei ([1947] 1992, pp. 25–33, qtd. in Peng 2004, p. 1050) observed that whereas U.S. society is organized by voluntary associations based on universalistic principles and qualifications, Chinese society is organized by concentrically Guanxi circles, extending from the family (the core) to relatives, friends, and so on. Literally, Guanxi means social connection and is a synonym for

special favours and obligations to the Guanxi circle. The core of Chinese values is differentiated attitudes toward parents, children, siblings, kinsmen, friends, and so on, which Fei calls "differentiated mode of association." Individual rights in the Chinese context are not universalistic but Guanxi specific and particularistic—that is, no tie, no obligation, and no rights. Guanxi is based implicitly on mutual interests and benefits (Yang, 1994), and some authors (Park and Luo, 2001: 457) even describe it as "utilitarian rather than emotional" and "based entirely on the exchange of favours, not an emotional attachment." In sociological terms, Guanxi consists of personal ties or social bonds (Walder, 1986) and is described by some management consultants as "the informal connections so essential to gaining approval for or access to just about everything in China" (Tsang, 1998; p. 64). Guanxi is among the most important, talked about, and studied phenomena in China today. Guanxi lies at the heart of China's social order, its economic structure, and its changing institutional landscape. It is considered important in almost every realm of life, from politics to business and from officialdom to street life (Gold, Guthrie, and Wank, 2002: 1).

In the context of venture capital, previous research into China has emphasized the important role of Guanxi plays in venture capital investments as a risk-mitigating device (Bruton and Ahlstrom, 2003). As the basis of all relationships lies within unwritten social rules, this process is far more pervasive than economic or legal controls in China. Unlike Americans and Europeans, Chinese traditionally do not rely so heavily on laws, regulations, and contracts (Bruton and Ahlstrom, 2003). As such, venture capital firm may not expect carefully worded agreements and China's legal system to solve all the difficulties (Lieberthal and Oksenberg, 1988).

Chen and Chen (2004) proposed three sequential stages of Guanxi development.

The first stage is initiating Guanxi, which follows the principle of mutual disclosure. The second stage is building and maintaining Guanxi, following the principle of dynamic reciprocity. The third stage is using Guanxi, based on the principle of equity. In Chen and Chen's model, the authors treat Guanxi as a variable that changes as a function of the relationship stages and associated operating principles. In the present study, we adopt this dynamic view. Basing on Hwang's (1987) and Yang's (1993) categorization of Guanxi, we proposed two sequential stages of Guanxi in venture capital investment in China, namely pre-contract Guanxi and post-contract Guanxi. In pre-contract Guanxi - an instrumental-tie relationship, there is no expectation on either side that it will undertake any exchange of affection in the future, so they expect objective, fair and immediate exchanges and follow the rule of equity. In post-contract Guanxi – a mixed instrumental and expressive-tie relationship, the social exchange follows the rule of dynamic reciprocity, with 'the component of affection in the relationship serving the instrumental function of striving for needed resources' (Hwang, 1987: 957). We exam these two Guanxi stages separately.

The present study focuses on Guanxi between the venture capital investor and technology-based companies. We apply the measures from Lee and Dawes (2005) Ganesan (1994), Chen and Peng (2008), Tsai and Ghoshal (1998) and Yli-Renko et al. (2001a) and measure Guanxi as trust, knowledge of investees on a personal level, and the existence of frequent meetings at work and after work which used earlier in the context of venture capital by Sapienza (1992) and Sapienza and Gupta (1994).

### 1.5.4 Complementarities

One of the key concepts in this study is the complementarities between venture capital investors and the technology-based firms. Complementarities refer to the

degree the venture capital investor and their portfolio company complement each other (Maula, Autio and Murray, 2003). The complementarities can be related in resources and capabilities, products and services, or some other dimension. The key determinant of complementarity is whether the success of one player is positively related to the success of the other player (Brandenburger and Nalebuff, 1996).

One of the key dimensions of complementarities is the complementarities between the resources and capabilities of the two companies. Typically, investee 'nearly always has a technology advantage but has little or no management skill or experience'. Venture capital investor, correspondingly, normally has a team of specialists in finance, marketing, economics and law (Smith, 2005). The resource between foreign venture capital and Chinese technology-based firms are even more complementary. The foreign venture capital firms, though often possessing valuable resources such as financial capital and managerial capabilities, still need to learn about local markets, about often vague and changing institutional arrangements and how to gain access to social connections (Arregle and Borza, 2000). Conversely, while technology-based firms are familiar with local conditions, they usually short of capital and managerial skills.

Besides complementarities in resources, there can be complementarities in other dimensions as well. For instance, Amit and Zott (2001) argued that, "complementarities are present whenever having a bundle of goods together provides more value than the total value of having each of the goods separately." This definition is partly based on the work by Brandenburger and Nalebuff (1996) who highlighted the importance of providing complementary outputs to customers. In their game theory based competition framework, they stated that that, "A player is your complementor if customers value your product more when they have the

other player's product than when they have your product alone" (Brandenburger and Nalebuff, 1996:18). Following Brandenburg and Nalebuff (1996) and Amit and Zott (2001), we also consider complementarities in both inputs and outputs. In addition to resources, complementarities in the product markets of the two companies are likely to influence their capability and willingness to collaborate.

#### 1.5.5 Asymmetric Information

In the concept of asymmetric information, the seminal paper of Akerlof (1970) is often referred as the first investigation of the economics of unevenly distributed information. In his paper, Akerlof demonstrated, using an example from the market for used cars, how markets can break down when potential buyers cannot verify the quality of the product they are offered. Faced with the risk of buying a "lemon" (bad quality product), the buyer will demand a discount, which in turn discourages the potential sellers who do not have "lemons". Akerlof gave examples of the possible application areas of the theory in many areas including insurances. In the context of insurances, the theory of asymmetric information helps to understand the problem of adverse selection, which means that as the price level of insurance increases, the people who insure themselves will be those who are increasingly certain that they will need the insurance (Akerlof, 1970).

In venture capital, investments are made in young and highly uncertain ventures. Chan (1983) developed a model on how venture capitalists, as better-informed intermediaries, may relieve the problems caused by asymmetric information. Other studies examining the role of asymmetric information in venture capital contracting include Amit et al. (1990), Admati and Pfleideler (1994), Bergemann and Hege (1998), and Trester (1998). In venture capital contracting, various methods are used to deal with asymmetric information including monitoring and staged investments (Gompers, 1995; Sahlman, 1990). Focusing on the initial

public offerings of firms backed by venture capital investors, Barry et al. (1990), Megginson and Weiss (1991), Francis et al. (1999), Hamao et al. (2000) among others have examined the role of venture capitalist in reducing the problems from asymmetric information in initial public offerings.

#### 1.5.6 Agency Theory

The origins of the agency theory date back to Adam Smith, who in 1776 described how managers of companies owned by others cannot be expected to manage the business as well as if it was owned by themselves (Smith, 1776). In the modern literature, Jensen and Meckling (1976) introduced the agency theory viewing external financing of a company as a principal-agent problem. In their paper, they defined the agency relationship as "a contract under which one or more persons (the principal(s)) engage another person (the agent) to perform some service on their behalf which involves delegating some decision making authority to the agent". In the agency theory, both principals and agents are assumed to be self-interested, rational, and risk-averse (Eisenhardt, 1989).

Based on the assumptions of agency theory, the objectives of the agent may not align perfectly with those of the principal. Furthermore, asymmetric information makes it hard for the principal to monitor and add value to the agent. Goal incongruence and asymmetric information may give rise for agency problems including adverse selection and moral hazard problems (Eisenhardt, 1989). In the context of venture capital, agency theory has typically been used in the analysis of principal-agent problems considering the entrepreneur as an agent working for the principal venture capitalist.

From monitoring perspective, Gompers (1995), applying agency theory in his analysis, analyzed 794 venture capital backed firms and found that asymmetric

information (decreases in the industry ratios of tangible assets to total assets, higher market-to-book ratios, and greater R&D intensities) lead to more frequent monitoring. The monitoring model of this study follows this approach and considers the entrepreneur as an agent working for the principal venture capitalist.

Some researchers have applied agency theory to examine the value-added relationship between venture capitalists and portfolio companies. For instance, Sapienza and Gupta (1994) analyzed 51 venture capitalist-CEO dyads and found support for agency theory predictions in that frequency of interaction depended on the extent of venture capitalist-CEO goal congruence, the degree of CEO's new venture experience, the venture's stage of development, and the degree of technical innovation the venture was pursuing. However, the degree of management ownership had no impact on the frequency of interaction. Along the same lines, Lerner (1995) analyzed 271 venture capital backed biotechnology firms and found support for agency theory predictions. He found that venture capitalists' representation in the board of directors increased around the time of turnover of chief executive officers, while the number of other outsiders remained constant. The present study also considers potential agency problems in the relationship of original owners of the ventures as agents and venture capitalists as principals in the value-added model. There is great potential for conflicts of interests between start-up companies and their investors operating in related fields (Hellmann, 2001; Kann, 2000; Maula and Murray, 2000a; 2000b), and investors may face agency problems related to the asymmetric information in forms of moral hazard and adverse selection risks when deciding which value is most needed and should be added to the investees.

## 1.5.7 Monitoring

The nature of the principal-agent relationship assumes that the principal is the

lead player (Jensen and Meckling, 1976; Fama, 1983a,1983b), who attempts to control the relationship by the input of resources and by employing agents to work on his behalf. As he requires reassurance that his resources are being utilized to their best advantage (Fried et al., 1998), we might expect him to install a system of monitoring and control. Theories of financial intermediation tend to focus on the monitoring role of intermediaries (for example, Diamond, 1984; Stiglitz, 1985). Venture capitalists are uniquely positioned to provide such monitoring services since they have access to detailed knowledge of their portfolio companies. Several studies confirm that venture capitalists serve such a role in start-up companies (Gorman and Sahlman, 1989; Chan, 1983).

This study makes a distinction between formal and informal monitoring mechanisms. Formal monitoring which refers to the specified contractual conditions such as restriction on management's actions and requirements for the provision of detailed and regular information encoded in a business contract and enterprise's Articles of Association/Corporate Charter. Informal mechanisms include all the monitoring activities that are not clearly codified in a formal contract, such as residual rights of control that are bestowed through ownership and monitoring through personal interactions (Grossman and Hart, 1986; Hart, 1995).

## 1.5.8 Formal Monitoring

An organization is the nexus of contracts, written and unwritten, among owners of factors of production and customers. In venture capital contracting, various methods are used to deal with agency problem including various restrictions and staged investments (Gompers, 1995; Sahlman, 1990). These contract terms specify the rights of each agent in the organization, performance criteria on which agents are evaluated, and the payoff functions they face (Fama and Jensen, 1983a).

To deal with agency risk, venture capital firms can specify contractual conditions that place restrictions on management's behaviour. The conditions include restrictions on management's ability to sell the business without the consent of the venture capitalist, restrictions on capital expenditure and acquisitions, etc. (Kaplan and Stromberg, 2001a). Agency theory would suggest that all possible consequences of additional investment should be analyzed pre-investment.

#### 1.5.9 Informal monitoring

In practice, the contract is the settlement of differences in which each side makes concessions. Venture capitalists cannot legalize all the monitoring measures in their formal contract (Smith, 2005; Peng, 2000; Tsui, 2004). Furthermore, in transitional economies, where is a business environment where formal institutional constraints such as laws and regulations are weak. As a result, the effect of formal monitoring may be subdued (Peng, 2000; Tsui, 2004). Therefore, informal monitoring may play a more important role in facilitating information exchanges and hence assert a more significant impact on firm performance in transitional economies (Peng and Heath, 1996). These involvements helps to protect the interest of the venture capital firm, ameliorate the problems of information asymmetry and increase the likelihood of higher return on investment (Sahlman, 1990). In their recent research about inter-firm relationships in China, Tsui et al. (2004) found that Chinese regards contracts as backward rather than forward looking. The finding is in line with Das and Teng (2000) who suggests that the contract should be considered as a 'backdrop' to the relationship between transacting parties, and should only act as a set of promises which the law recognizes as a duty and has some prescriptions when breached (Macneil, 1974).

Therefore, it is important to draw attention not just the specific rights of control that are detailed in contracts but also the informal monitoring. Pruthi and Wright

(2003) have concluded six main aspects of informal monitoring which are used in this study as the measure items.

#### 1.5.10 Resource Dependence Perspective

The resource dependency perspective argues that no organization can survive alone, and that firms have to enter into inter-organizational relationships because they cannot generate all the necessary resources internally (Aldrich and Pfeffer, 1976; Jacobs, 1974; Pfeffer and Salancik, 1978). It builds on social exchange theory (Blau, 1964; Emerson, 1962) and explains the dependence on inter-organizational relationships (Jacobs, 1974; Pfeffer and Salancik, 1978). Pfeffer and Salancik (1978) have argued that when conditions of exchange and competition are uncertain and problematic, organizations attempt to establish linkages with elements in their environment and use those linkages to access resources, to stabilize outcomes, and to avert environmental control. However, using external links to gain access to resources makes firms dependent on the environment (Boyd, 1990; Pfeffer and Salancik, 1978).

#### 1.5.11 Resource-Based View

The key idea of the resource-based view is that firm-specific skills, competencies, and other tangible and intangible resources are viewed as the basis for the competitive advantage of a firm (Barney, 1991; Peteraf, 1993; Prahalad and Hamel, 1990). Because of environmental uncertainty, the firm-specific resources and capabilities are considered as a more sustainable basis for competitive advantage than product-market positioning (Grant, 1991). The essence of a firm's strategy lies in the ways that the firm uses existing resources and in the means the firm acquires or develops internally additional unique resources (Wernefelt, 1984).

Since the emergence of the resource-based view, it has been widely applied in

empirical research explaining the success of entrepreneurial ventures and has many streams. One stream of resource-based theory of the firm, which is particularly related to this study, is its application in inter-organizational relationships — in this stream, inter-organizational collaboration and alliances are usually viewed as a mechanism to share or acquire resources. For example, in his research on the use of external resources, Jarillo (1989) found that entrepreneurial, fast growing firms used more external resources than their competitors. Eisenhardt and Schoonhoven (1996) extended the application of resource-based view to strategic alliances of young firms and found that firms entered into strategic alliances because of lack of internal resources in a vulnerable strategic position when pursuing innovative strategies in emerging competitive industries. Another reason why firms engaged in strategic alliances was the opportunity to take advantage of their own capabilities, such as a large, experienced management team. Park et al. (2001) found that firms' use of alliances as mechanisms to adapt to market uncertainties was contingent on internal resource conditions. In growing markets, resource-rich firms leveraged their resources by accessing external complementary resources and reduced uncertainty through alliances while resource-poor firms were less likely to do so. However, in relatively stable markets, this relationship is reversed and resource-poor firms became more active in alliance formation because of the need to enhance their short-term viability.

The resource-based view of the firm suggests that firms are heterogeneous in the resources they control (Penrose, 1959). Organizational resources consist of all the assets, capabilities, attributes, and knowledge a firm possesses that enable it to develop and implement strategies that improve performance (Barney, 1991; Wernerfelt, 1984). A firm's resources can be a source of competitive advantage in markets when these resources are valuable, rare, difficult-to-imitate, and have qualities that make them non-substitutable (Barney, 1991). Teece, Pisano and

Shuen (1997) extended the resource-based view with a dynamic perspective. They argue that because the value of a resource can change over time, competitive advantages come not only from organizational resources, but also from the firm's capability to continually create, integrate, and reconfigure new resources. There may be several ways in which new capabilities are developed by firms but most entail accessing new knowledge or organizational learning (Sirmon, Hitt and Ireland, 2007).

#### 1.5.12 Resources

One of the key concepts of this study is resources. In her book on firm growth, which has become the foundation of the resource-based view of the firm, Penrose (1959) defined resources as "physical things a firm buys, leases, or produces for its own use, and the people hired on terms that make them effectively part of the firm" (Penrose 1959:67).

Some other authors have taken a broader view of resources. For instance, Wernefelt (1984:172) defined resources as "anything which could be thought of as a strength or weakness of a given firm. More formally, a firm's resources at a given time could be defined as those (tangible and intangible assets) which are tied semipermanently to the firm." As examples of resources, Wernefelt (1984:172) listed "brand names, in-house knowledge of technology, employment of skilled personnel, trade contacts, machinery, efficient procedures, capital etc." Along similar lines, Barney defined resources as "all assets, capabilities, organizational processes, firm attributes, information, knowledge, etc. controlled by a firm that enable the firm to conceive of and implement strategies that improve its efficiency and effectiveness" (Barney, 1991:101). Although both of these definitions are broad, there is an important difference between the definitions of Wernefelt and Barney, as Barney's definition includes only elements that are potentially rent

yielding (i.e. strengths).

An important distinction is the inclusion of capabilities, skills, and competencies as part of the resource portfolio of the firm. While some of the definitions clearly include these (Barney, 1991; Wernefelt, 1984), some other authors have explicitly separated capabilities, skills, and competencies from other resources (Amit and Schoemaker, 1993; Grant, 1991). Amit and Schoemaker (1993) defined the difference between resources and capabilities as follows: "Resources can be defined as stocks of available factors that are owned or controlled by the firm... ... Capabilities, in contrast, refer to a firm's capacity to deploy resources, usually in combination, using organizational processes, to effect a desired end." Resources (such as individual employees, patents, brand names, finance etc.) are seldom productive alone but can be turned into outputs with the help of suitable capabilities (Grant, 1991).

The present work makes a distinction between resources and knowledge and considers resources as tangible or intangible assets possessed by the firm or accessed through inter-organizational relationships. Knowledge, on the other hand, is an ingredient that ensures that the stakeholders in the business extract higher value from those resources (Penrose 1959:76).

## 1.5.13 Knowledge

The traditional definition of knowledge is "justified true belief", a concept first introduced by Plato (Nonaka and Takeuchi, 1995:21). This definition, grounded in Western epistemology, focuses on the explicit nature of knowledge. Knowledge is modelled as an unambiguous, reducible and easily transferable construct, while knowing is associated with processing information (Eisenhardt and Santos, 2000). In contrast with this traditional conception, a newer view of knowledge, based on

the distinction between explicit and tacit knowledge (Polanyi, 1958), has emerged. Tacit knowledge is linked to the individual, and is very difficult to articulate.

The distinction between tacit and explicit knowledge has been the basis for the emergence of the knowledge-based view of the firm (e.g. Grant, 1996; Kogut and Zander, 1992). The knowledge-based view argues that because tacit knowledge is difficult to imitate and relatively immobile, it can constitute the basis of sustained competitive advantage (DeCarolis and Deeds, 1999; Grant, 1996; Gupta and Govindarajan, 2000; Kogut and Zander, 1993).

Knowledge is the base of firm capabilities and thus, to develop capabilities, firms must access the appropriate knowledge stocks and integrate them. Manufacturing capabilities often require specific types and levels of technological knowledge, for example. Marketing capabilities require knowledge of markets and consumer behaviour as well as promotional activities. Firms must regularly access and learn knowledge to continuously reconfigure their resource portfolio and build new capabilities in order to remain competitive in dynamic markets (Sirmon et al., 2007).

The relationship between the terms knowledge and resources varies in the literature. While physical resources, such as land or money, are clearly distinct from tacit knowledge possessed by the employees of a firm, there is a large overlap between the concepts. The present study focuses on the outcomes of relationships between venture capital investor and their investees. In the examination of these relationships, we refer to resource access when defining access to concrete resources such as distribution channels, production facilities and technology. In contrast, knowledge access refers to the learning that portfolio companies undertake from their relationships with venture capital investors that

helps them use their own resources more efficiently and effectively (Penrose 1959:76).

#### 1.5.14 Value-added

The primary role of venture capitalists is the provision of funding for young entrepreneurial firms (Gorman and Sahlman, 1989). However, venture capitalists are typically far from passive investors. According to Gorman and Sahlman (1989) venture capitalists spend half of their time in monitoring and post-investment relationships with, on average, nine ventures each. Because of their experience with numerous ventures and their large exposure to financial, labour, and other resource markets, venture capitalists are in a good position to support their portfolio companies. Venture capitalists have been acknowledged as providing valuable help for portfolio companies through the provision of advice and information to the entrepreneur and his/her team, through helping the firm obtain alternative further sources of equity financing, interfacing with the investor group, and helping their portfolio firms attract alternative sources of debt financing (MacMillan et al., 1988). Similar results have been found by Gorman and Sahlman (1989), Sapienza et al. (1996), and Rosenstein et al. (1993).

There are also some activities that have two-way function which can be monitored and which can add value to portfolio companies at the same time. These include monitoring financial and operating performance, which can potentially add value to portfolio companies. Following the previous research (Gorman and Sahlman, 1989; Sapienza et al., 1996; Rosenstein et al.; 1993), this study has used those dyad function actives as the measure to exam both monitoring and value-added mechanisms.

#### 1.6 Structure of the Dissertation

The rest of the dissertation is structured as follows: Chapter 2 provides a literature review, in which extant literature on venture capital both in Western countries and China. Furthermore related fields and relevant theories of venture capital and China's law, finance and culture distinction are also reviewed; Chapter 3 presents the models and hypotheses; Chapter 4 describes methods, the sample, the selection and operationalization of the variables. Chapter 5 describes the empirical results of the study. Finally, Chapter 6 discusses the conclusions of the research, the possible interpretations of the findings and their theoretical and practical implications.

### **CHAPTER 2**

#### LITERATURE REVIEW

This chapter reviews the relevant literature in three parts. First, the review focuses on the extant research on the topic area describing the role of inter-organizational relationships for venture capital firms both in developed countries and China. Thereafter, China's regulatory systems, capital market structure, and culture distinction are reviewed in order to build a solid basis for hypothesis development. As there is very little earlier research on the monitoring and value-added provided by venture capital investors for their portfolio companies in China, literature on Western countries and other related types of inter-organizational relationships is reviewed and covers research on monitoring and value-added in venture capital and alliances between two firms. Finally, applicability of the theoretical approaches to the present study is assessed.

## 2.1 China's venture capital industry

China's venture capital industry has grown in recent years, and overtook the UK as the world's second-biggest destination for venture capital investments in 2006 with venture-capital investment rising 55% from the previous year (according to a report from Dow Jones VentureOne and Ernst and Young LLC), likely because it has many of the right elements that are required for a strong venture capital industry, including robust economic growth, a growing commitment to intellectual property rights protection, and a strong entrepreneurial culture. The latter not only drives much of the economic development in mainland China, but also in many other Asian countries such as Taiwan, Indonesia, and Singapore – countries that have experienced economic growth that is similar to that in China. Moreover, the Chinese educational system directs a large number of its students to programmes

in engineering and business at Chinese and overseas universities, laying the groundwork for its continued development and increasing dominance in world trade (Wall street journal, 2007).

The current structure of China's venture capital industry is a recent phenomenon emerging from decades of government-led technology policy and a still-transitioning business system. The Chinese government has always seen science and technology as a critical part of its search for economic development and national security (White, Gao and Zhang, 2002). Venture capital in the Chinese context, therefore, has been promoted not only a means to private gain, but also as a critical mechanism for linking scientific and technological capabilities and outputs, with national and regional economic and social developments.

Although still developing, China's venture capital industry is clearly an outcome of its particular combination of political, economic and social institutions and the nature of the broader changes it has been undergoing during its transition from central planning to a more market-based business system. China's venture capital industry, including the total set of related actors and institutions, has undergone a dramatic transformation over the last two decades. Because of its starting conditions—in particular, its legacy of inefficient central planning and socialist ideology—the results of this transformation seem particularly striking. The system that has emerged so far is highly complex in terms of variety and number of organizational actors. This complexity is increased because all of the organizational and institutional elements are themselves changing in response to policy, technological and other developments.

#### 2.1.1 The history of venture capital in China

China's venture capital industry was established in the mid-1980s, when the Chinese government decided that it should develop local high-tech industries (Xiao, 2002). However, initial attempts to create a flourishing high-tech sector were not very fruitful, largely because government officials and early venture capitalists lacked the necessary understanding and expertise and frequently channelled their efforts in the wrong direction. The failure of the China New Technology Start-up Investment Company, a well-known venture capital firm in China that went bankrupt in 1997, serves as a good example. However with continued support from the government and the private sector, China's venture capital industry overcame its sluggish growth and started to flourish in 1999 and 2000, a time period characterized by strong stock market performance and investor optimism not only in China but also in the rest of the world. According to China Venture Capital Directory maintained by Zero2IPO, a venture capital research company based in Beijing, there were around 263 venture capital firms in China in 2006 and Beijing, Shanghai and Shenzhen are emerging as the centres of the venture capital industry.

The evolution of venture capital in China was marked by the establishment of so-called "China Direct Investment Funds" (CDIFs). These funds were listed on the Dublin, London, and Hong Kong stock exchanges and were primarily targeted at institutional investors. Yet, because the stock exchanges recognized these funds as investment companies, they restricted their investments. For example, Bruton and Ahlstrom (2003) point out, the London Stock Exchange prohibited CDIFs from becoming majority shareholders in any of the ventures they invested in, restricted them from playing a significant role in the management of a funded firm, and barred them from investing more than one-fifth of their capital pool in any one firm. Bruton et al. (1999) and Bruton and Ahlstrom (2003) note that, possibly as a

result of these restrictions, CDIFs were largely invested in government-owned state or township/village enterprises (TVEs) throughout China, not in privately owned businesses. CDIFs typically did not focus on a specific industry. Instead, they provided interim financing for firms in a wide variety of industries and aimed to build relationships with large state enterprises which, in turn, frequently helped the CDIFs source investment opportunities in other affiliated firms. Xin and Pearce (1996) and Bruton and Ahlstrom (2003) review the relationship between Sino-Chem - a large state-owned firm that is in charge of building external import-export networks for the chemical industry in China – and a Western CDIF. They note that the collaboration between Sino-Chem and the CDIF serves as a good example for the aforementioned symbiosis. As part of their deal, the Western CDIF provided not only money but also managerial expertise to Sino-Chem. In return, Sino-Chem located a number of chemical-related deals and provided the CDIF with the necessary connections to government officials to ensure the success of those deals. Once a CDIF decided to follow through on a proposed deal, it typically entered a joint venture with the funded firm and the large state entity that sourced the deal (Xin and Pearce, 1996).

Yet, a frequent problem for CDIFs was that large state entities like Sino-Chem often kept the best deals for themselves and only offered the lower quality deals to the CDIFs. Despite the poor performance that CDIFs frequently suffered as a result, a large part of China's venture capital industry is still organized in the form of CDIFs. What has changed, however, is that most of the new investment funds are not listed on stock exchanges any more. Instead, they are organized as limited partnerships, as is typically the case for US venture capital funds (Bruton and Ahlstrom, 2003).

## 2.1.2 Recent developments in China's venture capital industry

Today, venture capital investments in China are emerging from a range of different sources, including the central and provincial and municipal governments, state-owned enterprises, private firms, public companies, non-banking financial institutions, and foreign venture capital funds. As of 2006, and foreign funded venture capital firms account for 23 percent of China's venture capital organizations and their presence and market share keeps growing (Zero2IPO, 2007). More than 50% of domestic venture capital firms are state-owned, most of them are set up by provincial or municipal government driven by the regional and local economic and technological development. However, these venture capital firms are small and lack project evaluation capabilities as compared with their foreign independent counterparties (White, Gao and Zhang, 2002). As a result, domestic investors increasingly compete with foreign venture capital funds that possess abundant capital and superior project evaluation capabilities for access to high-quality investments in China, most of them in the fast-growing technology sector.

For years, the most active and successful players in Chinese venture capital markets have been mainly high-powered foreign investors like TPG, Carlyle Group and Kohlberg Kravis Roberts & Co., which are going after the country's prime assets. The situation may be about to change as Chinese central government now views venture capital as a real industry sector, and it's quietly cultivating a home-grown venture capital industry. Until recently, unfavourable tax laws hampered the development of a domestic, Yuan-denominated venture capital industry. Yuan funds had to pay income taxes, and their shareholders also paid income tax on their returns. That changed on 1st June 2007, when China established a law allowing for a venture capital structure that eliminates this double taxation. On October 2007, China's securities regulator cleared two of the

country's strongest domestic investment banks, China International Capital Corp. and Citic Securities Co., to make direct-equity investments (Wall street journal, 28/10/2007). That approval lifts a ban on venture-capital-style investing by securities firms that had been in place since April 2001. They now join Bohai Industrial Investment Fund Management Co., which at the end of 2006 became one of the Yuan-denominated venture capital funds in China to adopt the same model as Western rivals. Bohai, which is 53%-owned by Bank of China Ltd, raised more than £2 billion last year from investor and is led by industry veteran Mr. Au. Newly formed US\$200 billion sovereign-wealth fund, China Investment Corp., also makes direct equity investments, which paid US\$3 billion for 10% of Blackstone Group LP, the private-equity firm on May 2007 (Wall street journal, 12/05/2007). In order to bring in more experience, on either domestic or international market, domestic venture capital firms provide very competitive salary package to attract talented financial professionals. Big domestic venture capital firms also start aggressive recruitment campaigns both home and abroad. On October 2007, China International Capital Corp. kicked off its U.S. headhunting trip in Wall Street, Wharton School of the University of Pennsylvania and other business schools in the U.S. (Wall street journal, 16/10/2007). In May 2008, the Chinese government cleared the country's nearly \$75 billion national social-security fund to invest more freely with local private-equity funds, making it the biggest potential pool of capital for Chinese currency private-equity deals in the country (Wall Street journal, 16/05/2008).

Latest events show that the Chinese government no longer view venture capital funds as a means to promote scientific and technological capabilities, but also a mechanism to support its "go global" policy and an instrument to gain access to foreign technologies, raw materials and skills. On March 2007, China Development Bank, which bought a strategic stake in Barclays PLC, launched a

US\$ 5 Billion venture capital fund called China-Africa Development Fund ("The CADFund"), to encourage and support Chinese enterprises to invest in Africa via equity or quasi-equity investment. On October 2007, Industrial and Commercial Bank of China Ltd., which just purchased a 20% stake in South Africa's largest bank—Standard Bank, announced it had started up a venture capital fund to channel Chinese and global money into mining and resources companies. Private contributions to the fund are expected to bring it more than an initial \$1 billion (Wall Street journal, 1/11/2007).

At the same time, the future prospect for foreign venture capital firms looks less rosy, especially for big U.S. venture capital firms. The Chinese government has introduced a series of policies that make venture capital investments less easy for foreign venture capital firms. The real start of problems for international funds in China can be traced back to the failed bid by China National Offshore Oil Corp for US oil firm Unocal in 2005. That deal was sunk by political opposition in Washington based on concerns over national security and in the aftermath, many influential voices in Beijing called for reciprocal action. Eventually China's State-owned Asset Supervision and Administration Commission issued its own "national security" regulations, identifying large swathes of the economy, such as petrochemicals, telecoms and basic infrastructure, over which the government must retain control for the foreseeable future. Any company that could be considered a "national brand" also came under the tough new rules (Wall Street journal, 12/09/2006).

The Ministry of Commerce then took the lead in 2006 by promulgating legislation adding new layers of approval to any proposed investment by foreigners in a Chinese company and basically shut down the most popular offshore corporate structure used by overseas venture capital funds to invest in

Chinese companies and sell their shares on overseas stock markets. Foreign buyout funds now found it virtually impossible to take majority stakes in China, since the most interesting targets were almost all state-owned and the government was taking a much stricter line on the sale of any state assets. In an example of very bad timing, the Carlyle Group announced in October 2005 that it was about to become the first foreign private equity firm to take a controlling stake in a state-owned company—Xugong Construction Machinery, the country's largest crane and digger producer. The deal promptly ran into trouble, forcing Carlyle to revise its bid to a minority stake at a higher price. Two years later, the deal has yet to be approved (Wall Street journal, 6/8/2007).

The array of new barriers has not locked foreign funds out completely and while headline venture capital and private equity investment has dropped in 2007, it is still growing slightly if giant one-off investments in China's state-owned banks in 2005 and 2006 are discounted, according to data from the Asian Venture Capital Journal. Some venture capital funds are managing to operate by taking minority stakes in non-strategic industries as well as privately-owned companies. Others are trying to mitigate the restriction by selling a small stake of its own to Chinese government. The idea is simple, when Chinese government has more equity in the firms, its incentives should be more likely to be aligned with those of firms, and it is less likely to against venture capital firms' investments. Blackstone Group has stroke a deal in which it sold almost 10 per cent of itself to China's nascent sovereign wealth fund for \$3bn prior to its initial public offering in June 2007. The move appears to have paid off with the announcement last month of Blackstone's successful \$500m purchase of an 18 per cent stake in Bluestar, a sprawling state-owned Chinese conglomerate. Other big venture capital firms are likely to follow suit. Three of the biggest US private equity firms, Carlyle, Kohlberg Kravis Roberts & Co and TPG, have each held preliminary talks about selling a minority

stake to China's giant Social Security Fund, which had Rmb460bn (\$61.5bn) in assets at the end of June 2007(Financial Times, 30/10/2007).

In response to growing competition from domestic venture capital firms, foreign venture capital firms are also trying to make themselves less of an outsider in China. While most foreign companies first entered China with people from head office running their funds, the importance of language, personal relationships and the ability to navigate China's opaque regulatory and legal environment soon meant the foreigners were replaced by Chinese fund managers. Foreign venture capital firms are not only seeking to increase the local investment professionals but also the number of Chinese investors in its funds. This is a strategy that Carlyle has pioneered in Tokyo, where all Carlyle's investment professionals are Japanese. More than half of the money in Carlyle's Japan funds comes from local Japanese investors (Financial Times, 14/11/2007).

## 2.2 Unique Challenges in China

China has its very own long history and different regulatory systems and financial structure, and venture capital investors face a number of unique challenges in China. In this section, we aim to outline and examine the specific factors that have affected – and continue to affect – China's venture capital market and set it apart from its Western counterparts. A proper understanding of these differences should not only be beneficial to practitioners by helping them make better-informed investment decisions but also to academics who want to conduct further comparative research in this area.

## 2.2.1 China's Regulatory systems and capital market structure.

In recent years, there has been considerable debate among academics about what causes one country's capital market to develop differently from that of another

country. While most of that debate has revolved around broader issues such as economic growth and firms' access to capital (Allen et al., 2002), a small but growing strand of the academic literature focuses on the venture capital industry in particular. An early study by Black and Gilson (1998) points out that one of the main factors that causes the venture capital industry to differ from country to country is the underlying structure of the country's capital market, i.e. whether it is bank-centred or stock-market cantered. Stock-market centred countries typically have many banks that are small relative to large corporations. The stock markets in these countries tend to be well developed and corporate governance functions tend to be conducted via cross-holdings and interchanging board memberships among the corporations. Bank-centred countries, on the other hand, tend to have fewer but larger banks that make significant investments in the corporate sector and consequently play a central corporate governance role. In contrast to the US capital market, which is largely stock-market centred, the Chinese capital market is by and large bank-centred, similar to that of Japan. European markets, in comparison, are somewhat mixed: the British and Irish capital markets are stock-market based whereas most Continental European countries have bank-centred capital markets (see Oehler et al., 2006). As is typical in bank-centred economies, Chinese banks tend to hold significant stakes in local firms and frequently serve on their boards of directors, a practice that is unusual for US firms. As Bruton et al. (2002b) points out, one of the reasons why a nation is bank- or stock-market centred is the regulatory scheme employed by that nation. In China – as in many other Asian countries – regulators have traditionally encouraged banks to own equity in customer firms and to serve on the boards of directors of those corporations. Regulators in the US and other stock-market centred countries typically oppose such relationships.

Bruton et al. (2002b) note that the Chinese regulatory system provides little

support for stock market development. First, the financial reporting requirements in China are far less transparent than Western reporting standards (Backman, 1995), which makes it difficult for investors to monitor their investments. Second, Chinese securities laws and their enforcement are comparatively weak, leaving shareholders with insufficient protection and inadequate means of legal recourse in the case that a company defrauds them (Allen et al., 2002; Bruton et al., 2002b).

Whilst, these shortcomings hamper stock market investments, they provide an even bigger impediment for venture capitalists – an investor group whose success depends more than that of any other investor group on the ability to monitor and steer the firms they invest in.

#### 2.2.1.1 Culture

Everyone who does business in a foreign country has to be aware of and responsive to that nation's culture. In the Western hemisphere, cultural differences between countries tend to be comparatively minor and businessmen and -women can typically adjust to another nation's culture without major difficulties. When setting foot into China, however, it is easy for Westerners to become overwhelmed by the cultural differences they suddenly face. These differences not only require personal adjustments in one's lifestyle and the way we interact and communicate with others while working abroad, they also necessitate substantial modifications in the corporate decision making process as many standards and routines that are taken for granted in the Western business world may not apply in China. The four most striking Chinese cultural phenomena related specifically to interpersonal relationship are: collectivism, mainzi (face), renqing (reciprocal favour) and ganqing (affection).

Collectivism One of the key aspects of Chinese culture is high degree of

collectivism (Hofstede 1980). From birth onward, people belong to strong, cohesive in-groups, such as extended families. The norms of Chinese interpersonal behaviour clearly distinguish in-group from out-group people, such as strangers. For in-group relationships, in which expressive ties are predominant, Chinese people pay more attention to attachment, harmony, and long-term relationships by going along with the group and avoiding rejection (Hui and Triandis 1986). For out-group relationships, in which instrumental ties are predominant (Bond and Smith 1996), people distrust one another; are "on guard against everyone and on all occasions"; and "treat each person like a guest, but guard against him like a thief" (Chiao 1989, qtd. in Gabrenya and Hwang 1996, p. 310). Moreover, Fukuyama (1995) categorizes Chinese society as a low-trust society in which its citizens tend to distrust out-group people and trust only in-group people.

In a country like China, whose culture shows a strong collectivistic orientation, employees tend to share responsibility within an organization. That is, it is rare for an individual to be responsible for an activity; instead there is an emphasis on collective actions across all levels in a firm's hierarchy (Boisot and Child, 1988; Bruton et al., 2002b). For Western business people, that means that negotiations and routine communications will rarely take place on a one-on-one basis, but will typically entail communicating with several individuals who share responsibility for a given task.

<u>Mainzi</u> (face) Another key aspect of Chinese culture is mainzi (face). Mianzi refers to a person's claimed sense of positive image in a relational context, and it is gained by performing one or more specific social roles that are well recognized by others (Bond 1991). Face describes a person's proper relationship with his or her social environment, and its importance lies in the consequence of living in a society that is conscious of social contexts (Hofstede 1992). A loss of face brings

shame to people and their family, and causing others to lose face is considered an aggressive act by those whose face has been discredited (Tung and Yeung 1996).

The Chinese idiom "would rather make sacrifices than lose face" illustrates the importance of face. Because it is so important in the personal life of Chinese people, members of in-groups protect the other members' face (Bond 1991). Face is important not only for Chinese people's personal lives but also for their business lives. Redding and Ng (1982) find that Chinese businessmen claim that face is a consistently important consideration in their professional interactions and that fear of losing face forms the basis for the informal system of contracts and agreements that are common in Chinese business. They also find that for middle level business executives in Hong Kong, face has a significant influence in business negotiations. To give face to someone during a business negotiation is perceived as highly desirable, whereas to jeopardize or challenge the other's face is considered highly undesirable.

The norm of preserving face in Chinese society encourages people to play proper social roles, to meet the requirements of and to be liked by peers of the same affiliated group, and to allow all members to appear good in the group (Lee and Dawes, 2005). As a result, conflicts within the group are reduced, and harmony is enhanced. Therefore, in Chinese interpersonal relationships, face has a function that is instrumental in the stabilization of the group.

<u>Renqing</u> Reciprocal favour in Chinese is called renqing. Reciprocal favour is a strong social norm in Chinese society. If a personal relationship partner gets into difficulties, the other partner should help him or her, and after the recipient has received the favour, he or she should return it as soon as the opportunity arises (Hwang 1987). Reciprocal favour is morally binding for Chinese people, and those

who do not repay favours are considered to have "no credibility," to have "no conscience," and to be "mean," and they lose face, reputation, and ultimately personal relationships and their peers' trust. The norm of reciprocal favour requires that all members of a group perform favours to help those in need and that all favours be repaid.

The rules of reciprocal favour require certain social behaviour in Chinese culture (Hwang 1987). First, in normal times, a person should keep in contact with acquaintances in his or her Guanxi circle by greetings, visitations, or exchanging gifts with them from time to time. Second, when a person in a network gets into trouble or faces a difficult situation in life, other members of the group should sympathize with and help that person and do a renging (offer favour or help); after the troubled member has received a renging from others, he or she should return it as soon as the opportunity arises. Reciprocal favour has several implications in Chinese culture (Hwang 1987). First, it indicates the emotional or affective responses of a person who is confronting various situations or life events. Second, it is a resource that a person can present to another as a gift in the course of social interaction. Third, it connotes the social norms by which a person must abide to get along well with others. Reciprocal favour, with its rules and implications, facilitates the survival of each person in the group and thus the survival of the group. Reciprocity is a universal concept and rule; it is even applicable to animal behaviour (Axelrod 1984).

Ganqing (affection) Ganqing (affection) refers to human feelings and is related to enduring and emotional commitments that are found in long-term and intimate social bonds, such as those between parents and their children, close friends, and teachers and students (Yang 1994). Ganqing is the most important foundation of Guanxi, and it is so critical that Chinese people tend to mix the word Guanxi with

ganqing, sometimes using the words interchangeably. Notably, Chinese people tend to differentiate between two types of friendship. One is based on deep mutual ganqing and a willingness to sacrifice materially for a friend, and the other consists of an affected ganqing and is established for the purpose of enabling mutually beneficial material exchanges. However, even when two "friends" desire only a mutually beneficial exchange, they still find that it is necessary to affect ganqing. In both types of friendship, ganqing and mutual indebtedness go together (Kipnis, 1997).

#### 2.2.1.2 Guanxi

Researchers defined Guanxi as a web of extended family relationships (Kipnis 1997), a cluster of patron-client exchange relationships for instrumental purposes (Walder 1986), particularistic relationships which built simultaneously for the sake of the relationship and instrumental purposes (Lin, 2001b), and special relationships due to the existence of particularistic ties (Tsui et al. 2000, Yeung and Tung, 1996). Guanxi is ubiquitous and comes in many varieties. In many cases it is the only insurance that transactions will go through. According to Tsang (1998), Guanxi can serve as a resource that can be called on when needed but also represents a liability when a favour is owed. When maintained and employed properly, Guanxi with key individuals both inside and outside one's organization can be used efficiently to create value both for the venture capitalist organization itself as well as the firm it funds. Another characteristic of Guanxi is that they are driven by unwritten social rules. While business transactions in the West are typically based on carefully worded contracts that are enforceable under a country's laws and regulations, China's legal system provides comparatively less protection if things go sour. As a result, Chinese business partners rely more heavily on the social responsibilities that come with a well-maintained Guanxi relationship. Because collectivism, mainzi (face), renging (reciprocal favour) and

ganqing (affection) are manifestations of Chinese personal relationships, closer Guanxi between two partners (in this case, between a venture capital firm and a technology-based firm) helps their relationship move toward in-group-like relationships, thus fostering more trust (Fukuyama 1995).

Yang (1994) categorizes Guanxi in China into three groups: (1) between family members; (2) between familiar people, such as neighbours, friends, and colleagues; and (3) between strangers or mere acquaintances. These three categories of relationships have completely different social and psychological meanings to the parties involved and are governed by different sets of interpersonal rules. This classification is consistent with that of Hwang (1987), who argues that the relationships of family members primarily consist of expressive ties, strangers of instrumental ties, and familiar people of mixed ties. We place these three kinds of Chinese interpersonal relationships on a continuum of Guanxi; the family Guanxi is on the right extreme (primarily with expressive ties), the stranger Guanxi is on the left extreme (primarily with instrumental ties), and the familiar person Guanxi floats in the middle (with mixed ties). For Chinese people, when they talk about Guanxi, they often imply an interpersonal relationship outside of the family, primarily with a familiar person, because between family members, the relationship is unalterably that of an expressive tie, and obligations are dutifully assumed (Kipnis 1997, p. 184).

Our focus of venture capital and entrepreneur relationship falls into the acquaintance category. In such relationships, the norm of renqing (reciprocal favour) prescribes some expectations of both expressive and instrumental exchanges (Chen and Peng, 2008). Expressive exchanges between venture capital and entrepreneur can be manifested by non-job related incidents, such as having dinner, playing games, or watching movies together, or helping out one another

with personal problems. Instrumental exchanges can be manifested by helping to solve job related problems, cooperating at work, communicating honestly with each other about problems or conflicts between work colleagues, and so on. In addition, the practices of Chinese organizations also cultivate the mixed working Guanxi. For example, many Chinese organizations hold regular birthday parties and organize vacation trips for their employees. They also provide financial or personnel help in the case of employees' family crises. Therefore, a close work Guanxi in China consists both the expressive and instrumental components. Brutona and Ahlstrom (2003) found that venture capital investment in China indeed involves frequent personal interaction.

To gain insight into how Chinese managers understand the meaning of Guanxi, Lee and Dawes (2005, p:32-33) interviewed about a dozen sales managers in China. One of these Chinese managers gave them a striking description of Guanxi that summarizes its essence: "Guanxi is just like door steps. If you're not yet on the steps, no one will do business with you. If we don't know you, how can we trust you! Once you're on the door steps, then we start to know you, then we open the door to talk business with you." This description of Guanxi reveals three things: First, Guanxi is a formality, a necessary procedure that businessman must go through for strangers to establish intention to conduct business with one another. In short, with no Guanxi, there is no intention. Second, there is a threshold level for Guanxi below which strangers remain strangers. Third, the establishment of Guanxi may take time. It is unlike the United States, in which strangers can immediately begin talking business after they are introduced by a third person (Lee and Dawes, 2005).

Moreover, Kipnis (1997) points out that the production of Guanxi simultaneously creates human feeling and material obligation; therefore, in Guanxi,

feeling and instrumentality are a totality. Guanxi unifies what Western bourgeois relationships separate, namely, material exchange and affectionate feelings. In Western countries, "business is business", i.e. business cannot be mixed with affection. The former is self-interested and is governed by contracts and rules of the market; the latter is pure and altruistic, governed by spontaneity, and above economic consideration (Kipnis, 1997). However, in China, business and affection go together. Historically, Chinese firms arose in legal contexts in which property rights and contract law were unreliable. Therefore, the cultivation of long-term, reliable Guanxi and the adoption of a Guanxi-oriented management style build the trust that is necessary to conduct business transactions and are essential for survival (Redding, 1990).

Taken together, these studies suggest China's political, economic and social institutions influence the characteristics of China's venture capital firms and their relationship with investees. As Chinese managers have a cultural propensity and institutional imperatives to rely on Guanxi (Luo and Che, 1997; Boisot and Child, 1996; Peng and Heath, 1996; Child, 1994: 150), China represents an ideal research laboratory in which to explore the inter-organizational relationships. In the next section, extant research on venture capital is reviewed.

## 2.3 Extant Research on Venture Capital

# 2.3.1 Technology-Based Firms and Inter-organizational Relationships

Technology-based firms have been argued to be highly dependent on resources available through inter-organizational relationships (Jarillo, 1989; Stinchcombe, 1965; Yli-Renko et al., 2001b). Technology-based firms usually operate in fields requiring substantial resources but typically have very little resources themselves.

The objective often being rapid growth, technology-based firms are forced to use external resources and form rapidly new business partnerships and customer relations (Autio and Garnsey, 1997; Jarillo, 1989; Pfeffer and Salancik, 1978). The new partner, e.g. venture capital firm, can usually provide all the external resources technology-based firms need, but new partner's goal is protecting his investment and seeking better return. As a result, the external resources provider usually undertakes a number of activities to address problems relating to asymmetric information.

Technology-based firms may have various kinds of inter-organizational relationships. There is a large body of literature examining the relationships of entrepreneurial firms with their venture capitalists. Summarizing previous research, there are two main approaches: (1) principal-agent relationship approach (from venture capitalist's point of view) (Mitchell et al., 1992; Sapienza and Gupta, 1994; Gifford, 1995; Bergemann and Hege, 1998; Reid, 1998, 1999; Kaplan and Stromberg, 2003), and (2) resource dependence approach (from entrepreneur's point of view) (MacMillan et al., 1988; Sapienza, 1992; Sapienza et al., 1996; Sapienza and Korsgaard, 1996; Deeds and Hill, 1996; Eisenhardt and Schoonhoven, 1996; Rothaermel and Deeds, 2001; Schoonhoven and Lyman, 2000; Shan et al., 1994; Stuart et al., 1999; Stuart, 2000).

## 2.3.1.1 Inter-organizational Relationships between Venture Capital and Technology-Based Firms

Many researchers examined the relationship between venture capital and technology-based firms within an agency framework, with the venture capital investor acting as principal, and his investee company as agent (Mitchell et al., 1992; Sapienza and Gupta, 1994; Gifford, 1995; Bergemann and Hege, 1998; Reid, 1998, 1999; Kaplan and Stromberg, 2003).

The nature of the principal-agent relationship assumes that the principal is the lead player (Jensen and Meckling, 1976; Fama, 1980). As agents usually have superior knowledge about their firm, the principal will attempt to control the relationship by the input of resources and by employing agents to work on his behalf. As the principal requires reassurance that his resources are being utilised to his best advantage (Fried et al., 1998), principal will set up a mechanism of monitoring and control. However, in venture capital, the principal will not always be around to oversee the actions of his agent(s). The agent, on the other hand, will receive a payoff for working on behalf of the principal. If this were to be in the form of a fixed amount, then the agent might be tempted to exert only minimum effort; without additional incentive, there is nothing to be gained by doing more than is necessary. Thus a moral hazard will arise and with an absent principal, the agent relaxes and works to a sub-optimal degree.

There are steps that can be taken to attenuate the problems of information asymmetry and moral hazard that can arise in a principal-agent relationship (Fama, 1980). In order to maximise the outcomes of such a relationship, the principal can set in place monitoring systems such that the agent has an incentive to work for the good for the partnership. There are two main mechanisms that venture capital firms conduct to control relationship with technology-based firms: formal monitoring and informal monitoring (Pruthi, Wright, Lockett, 2003).

Formal monitoring, which refers to the specified formal contractual conditions (Pruthi, Wright, Lockett, 2003), is the foundation of the relationship between venture capital firms and their technology-based investees. These contract terms specify the rights of each agent in the organization, performance criteria on which agents are evaluated, and the payoff functions they face (Fama and Jensen, 1983).

Venture capital firms can specify contractual conditions that place restrictions on management's behaviour. The conditions include on capital expenditures, restriction on managerial salaries, restriction on raising additional outside capital, technology non-disclosure agreements, and conditions for forcing a change in managing and liquidating the deal, etc. (Barney and Lowell,1994; Kaplan and Stromberg, 2001).

Informal monitoring is another important reason for venture capital firms to enter into relationships with technology-based new firms. After signing a contract, venture capitalists keep a close relationship with their portfolio companies and are involved in these companies' operations. These involvements helps to protect the interest of the venture capital firm, ameliorate the problems of information asymmetry and increase the likelihood of higher return on investment (Sahlman, 1990). For instance, venture capitalists regularly meet with entrepreneurs. According to Gorman and Sahlman (1989) survey, venture investors spend 100 hours in direct contact (on site or by phone) with the company.

For technology-based firms, the motivation for engaging in inter-organizational relationships with other organizations is to access resource and knowledge. The form of relationship with outside organizations is evolving dynamically with the growth of the firms. Research on strategic alliances (e.g., Kogut, 1988) or strategic networking (Gulati, Nohria and Zaheer, 2000) has long suggested that the need for resource and knowledge is a major rationale for alliance/network formation. Strategic alliances/networks provide opportunities for partners to share resources and learn from each other.

For emerging firms, the social network of the entrepreneur is virtually synonymous with the network of the firm, as network ties initially exist on the

interpersonal level (Hite and Hesterly, 1999, 2001). Emerging firms typically leverage entrepreneurs' existing ties such as family members and friends to gain the key resources needed to establish firm viability (Bhide, 1999; Hite and Hesterly, 2001; Johannisson, 2000). Ostgaard and Birley (1996) assumed the personal networks of the owner-managers to be the most important resources upon which the owner-managers can draw in the early days of the firm's development.

As emergent firms evolve into growth firms, their networks evolve from identity based, existing ties of the entrepreneur to more calculative relationships based on assessment of economic costs and benefits (Hite and Hesterly, 2001). Firms in different life cycle stages have different strategic challenges. In their attempt to respond to new strategic challenges and resource access needs, evolving firms develop new inter-organizational relationships to match the needs (Hite and Hesterly, 2001). When moving into the early-growth stage, firms make clear strategic decisions to grow intentionally beyond mere survival (Churchill and Lewis, 1983; Hite and Hesterly, 2001; Kazanjian and Drazin, 1989). In this stage, a more extensive and broader set of resources is needed to enable growth. During the early growth stage, the search for external resources, and the building of inter-organizational relationships to access them, becomes more intentional and calculative. Instead of leveraging resources from their families and friends, early growth stage companies often seek external financing from venture capitalists and other investors, and form alliances with other companies. However, not only does lack of resources constrain the growth of technology-based firms, they are also limited by their competencies and knowledge of the markets and customer needs. The knowledge access is another important reason for technology-based firms to enter into inter-organizational relationships (Almeida et al., 2001; Liebeskind et al., 1996; McGee and Dowling ,1994; Powell et al., 1996; Yli-Renko et al., 2001a).

Two broad categories cover most of the reasons why technology-based firms establish inter-organizational relationships: access to resources, and access to knowledge through inter-organizational relationship.

Access to resources is an important reason for entrepreneurial technology-based firms to engage in inter-organizational relationships with other organizations (De Meyer, 1999; Eisenhardt and Schoonhoven, 1996; Hite and Hesterly, 1999, 2001; Jarillo, 1989; Park et al., 2001). Resources accessed through inter-organizational relationships may include simple resources, e.g. financial, which are often sought from venture capitalists. Resources obtained through inter-organizational relationships can also include access to distribution channels and production facilities or something else that is needed to create, produce and distribute the products competitively (Stearns, 1996).

Access to knowledge is another important motivation for technology-based new firms to enter into relationships with external parties (Almeida et al., 2001; McGee and Dowling, 1994; Powell et al., 1996; Yli-Renko et al., 2001a). Technology-based firms need external knowledge to focus their scarce resources to the most effective use and to develop their competencies and organizations. According to the knowledge-based view of the firm, the partnership between venture capital firm and entrepreneur can be understood as a social and therefore also collaborative community specialising in the speed and efficiency in the transfer and creation of knowledge across their borders (Almeida et al., 2002; Kogut and Zander, 1996). For instance, new firms are known to seek venture capital financing and select venture capital investors on the basis of strategic advice they believe to get from the investors (Smith, 2001). Strategic advice has been confirmed as the most important form of hands-on value-added that entrepreneurs gain from their venture capital investors (Sapienza, 1992; Sapienza

Having discussed the inter-organizational relationship between two parties, it is useful to mention that building a good inter-organizational relationship is very important and critical because all the venture capitalist's roles in the investee companies will rely upon this relationship (Maula, 2001). In this context, there is some consensus between previous studies regarding this issue (Tyebjee and Bruno, 1984; Timmons and Bygrave, 1986; Gorman and Sahlman, 1989; Sweeting, 1991; Sapienza, 1992; Sapienza, 1996; Boocock and Woods, 1997; Sweeting and Wong, 1997). All these studies mentioned that once the deal is completed, the relationship between the two parties must work because the role of the venture capitalist has transferred from being a mere investor to a collaborator. The structure of a relationship has built depending on converge of the interest for both parties which all should look for the further growth and development of the company. interest converge is similar to the concept of "expectations of continuity of a relationship," because both capture the likelihood of future interactions (Noordewier et al., 1990). Nevertheless, long-term orientation encapsulates the desire of the parties toward a long term relationship. According to Ganesan (1994), trust based on good relationship is a necessary antecedent for long-term orientation because it shifts the focus to future conditions. A venture capitalist's trust in the entrepreneur affects the long-term orientation of the venture capitalist in two ways: (1) it reduces the perceived risks associated with opportunistic behaviours by the entrepreneur, and (2) it reduces the transaction costs in an exchange relationship (Lee and Dawes, 2005). Therefore, an informal, open and mutual inter-organizational relationship is very important for venture capital investment.

## 2.3.1.2 Inter-organizational Relationships between venture capital and technology-based firms in China

Inter-organizational relationships in China have all the common characters discussed in the previous section although the relationship is much more intensive than that in Western countries. Backman (1995) and Weidenbaum and Hughes (1996) examined standard buyer/seller relationships in Asia and note that they are much closer than in the West. Their results are in line with an earlier study by Kao (1993), who pointed out that when a Chinese entrepreneur enters into a business deal, he is not just interested in the economics of the contract, but also in the relationship it represents. Indeed, Chinese businessmen generally anticipate that their commercial dealings will result in more than a formal legal relationship – they expect their business partners to provide them with personal and equity links and extended interconnected networks (Gerlach, 1992).

Furthermore, Chinese culture is hierarchical (Hamilton 1991); a firm is usually tightly controlled by the top boss and a few senior managers (Redding and Wong 1986). Because Chinese firms adopt a Guanxi business style, the person is the firm, and the firm is represented by the person. Thus, the closeness of the inter-organizational relationship to a portfolio company is primarily determined by the Guanxi between venture capitalists and top boss and senior managers in the company.

Research on venture capital inter-organizational relationship in China has not emerged until very recently. Bruton et al. (2002b) argue that this close inter-relationship culture affects venture capitalists as well. When examining the interactions between venture capitalists and the CEOs of the firms they fund, Bruton et al. (2002b) find that, in the West, the time a venture capitalist spends in face-to-face contact with the firm's CEO generally varies with the perceived risk

of the funded venture. That is, the riskier a firm is perceived to be, the more time the venture capitalist will devote to monitoring his investment (Sapienza et al., 1996; Bruton et al., 2004). In contrast, Chinese venture capitalists frequently maintain contacts not only with the CEO, but with a wider range of top and mid-level managers (Pukthuanthong and Walker, 2007). Indeed, after conducting extensive interviews with venture capitalists in East Asian countries - many of them in China - Bruton et al. (2004) found that effective monitoring in these countries is only possible if a venture capitalist builds personal relationships with funded entrepreneurs. They argue that as a result, Western venture capitalists have to be aware that the time, effort, and costs they will have to spend in an effort to monitor a firm effectively will be significantly higher in China than what they are used to in the West. This is in line with earlier findings by Bruton et al. (2002b), who show that the number of years the funded venture has been in the venture capital firm's portfolio is negatively related to the amount of time the venture capitalists devote to the funded venture in the USA and Europe. On the other hand, they document that the factors are unrelated in China.

In the following chapters, we will examine some of the most relevant fields of research related to relationships (Guanxi) between technology-based firms and their venture capital investors. We will first discuss the extant research on venture capital in Western countries. Mainly, we will review two main areas of research: venture capital monitoring and venture capital value-added. Thereafter, we will focus on extant research on venture capital developing countries, particularly in China, which we believe is offering a fascinating example for better understanding of the important dimensions in the relationships between venture capital and their portfolio companies. We will employ the findings from these related, but more extensively researched fields, in developing hypotheses about the important factors to be considered in research on venture capital and their portfolio

companies.

#### 2.3.2 Venture capital monitoring

Each year venture capitalists screen hundreds of investment proposals before deciding which ideas and team to support. It is important to choose the right entrepreneur and project, but that is not the end of a venture capitalist's job. In his case study, Gupta (1986) attributed the venture capital's success to its hands-on involvement in the management of its portfolio companies—recruiting managers, monitoring companies' performance, sitting on the boards of directors, regular meeting with entrepreneurs, providing a range of expertise, including operations, technology, finance, etc. Thus, an appropriate monitoring mechanism along with value-added ensures a rewarding relationship during the investment period.

The purpose of the monitoring of venture capital firms is to respond to warning signals. These signals are late payments, losses, late financial reports, poor financial reports, large changes in balance sheet, significant changes in management, sales, inventory changes, and changes in accounting methods, etc. responding to these signals, venture capitalists can take remedial action before serious trouble infects the investee company (Gladstone, 1983, 1988).

Summarizing previous research on the venture capital monitoring on technology-based firms, there are two main monitoring approaches venture capitalists take to mitigate agency risk: For formal monitoring, venture capitalists structure a formal financial contract between the entrepreneur and venture capital firm to provide incentives for the entrepreneur to behave optimally. For informal monitoring, venture capitalists can engage in information collection and monitoring through the activities that are not clearly codified in a formal contract, i.e. residual rights of control that are bestowed through ownership and monitoring

through personal interactions (Grossman and Hart, 1986; Hart, 1995).

#### 2.3.2.1 Formal Monitoring

In the jargon of economics, venture capital contracts are incomplete. Venture capitalists are entered into in uncertain environments, and they fail to exploit even available information (for example, probability distributions) because of two obstacles. First, some information is observable by only one party (the entrepreneur) who cannot credibly communicate it to others (information asymmetry). Second, the parties cannot control post-financing behaviour by contract because either the behaviour itself or future states of the world cannot be verified by third party arbiters (agency problems). These two problems motivate the design of venture capital contracts.

Previous researchers have tested the formal contractual arrangements based on different theories. Embedded in the organizational economics paradigm, Barney and Ouchi (1986) assumed that contracts between new firms and venture capital firms are monitoring devices used to manage possible conflicts of interest between these two. Based on transaction cost economics, Williamson (1975, 1985) argued that monitoring is costly, i.e. those contractual covenants are costly to write and enforce, and thus will only be included in a contract if their benefits are greater than their cost of writing and enforcement. Based on agency theory, Jensen and Meckling (1976) declared that the need to write and enforce contractual covenants is partly a function of the probability of opportunistic behaviour occurring in a relationship: The greater the probability of particular types of opportunism, the greater the need for monitoring and controlling that behaviour, and thus the more likely particular covenants will be included in the contract.

Following Jensen and Meckling (1976), most of research on formal contract

agreements has been based on principal-agency approach. For example, Holmstrom (1979) assumes that the agent's effort is unobservable to the principal, and the optimal incentive contract ensures that the agent puts in enough effort by making the agent's compensation dependent on the outcome of the signals. In the context of a financing problem, the signal is typically output or profits. Harris and Raviv (1979) show that with a risk-neutral principal and agent, and no wealth constraints, the optimal financing contract is to give a fixed payment to the investor and make the manager the residual claimant. These theories stress the importance of providing monetary incentives or cash flow rights to the entrepreneur, and ownership is relevant only as it affects pure cash-flow rights.

Whereas the research described above analyzes general financial contracts, a number of other papers focus specifically on venture capital contracts. Previous venture capital contracting papers may be categorized into two groups, namely, empirical research indicating the prevalent use of convertible preferred equity, staging finance, syndication, and various control rights, etc. (Sahlman, 1990; Lerner, 1994; Gompers, 1995, 1997; Bergmann and Hege, 1998; Gompers and Lerner, 1999; Kaplan and Strömberg, 2002); (2) Theoretical research explaining the optimality of convertible preferred equity in venture capital, and the allocation of various control rights (Sahlman, 1990; Chan, et al., 1990; Berglöf, 1994; Cornelli and Yosha, 1997; Hellmann, 1998; Marx, 1998; Trester, 1998; Bergmann and Hege, 1998; Repullo and Suarez, 1998; Bascha and Walz, 2001a; Houben, 2001; Kirilenko, 2001; Schmidt, 2001; among others).

Summarising the previous research on venture capital contracts, the following findings were obtained:

First, a key feature of venture capital contracts is that they allow venture capitals

to separately allocate cash flow rights, voting rights, board rights, liquidation rights, and other control rights (Lerner, 1994; Gompers, 1995, 1997; Bergmann and Hege, 1998; Gompers and Lerner, 1999). The allocation of control rights between the venture capital and the entrepreneur is a central feature of the financial contracts. This strongly suggests that, despite the prevalence of contingent contracting, contracts are inherently incomplete. This finding gives support to the incomplete-contracting approach pioneered by Grossman and Hart (1986) and Hart and Moore (1990, 1998).

Second, convertible securities are used most frequently in venture capital contracts (Gompers, 1995, 1997; Bergmann and Hege, 1998; Gompers and Lerner, 1999; Kaplan and Strömberg, 2002). Contracts have demonstrated a preference for convertible securities rather than short-term secured credit, the paradigmatic financial security held by banks (Kaplan and Strömberg, 1999; Sahlman, 1990). This contrast is relatively easy to explain. In most countries, including US, Banks are prevented by law from holding equity interests (US CODE: Title 12, Chapter 24 (7)). High-technology start-ups have low liquidation values and volatile going concern values that compel them to offer equity-linked securities to their investors. Venture capitals also implement the same set of rights using combinations of multiple classes of common stock and straight preferred stock.

Third, cash flow rights, voting rights, and control rights are frequently contingent on observable and verifiable measures of financial and non-financial performance (Bergmann and Hege, 1998; Repullo and Suarez, 1998; Bascha and Walz, 2001a; Houben, 2001; Kirilenko, 2001; Schmidt, 2001). These rights are allocated such that, if the company performs poorly, the venture capitalist obtains full control. As company performance improves, the entrepreneur retains/obtains more control rights. If the company performs very well, the venture capitalist

retains their cash-flow rights but relinquish most of their control and liquidation rights. Ex ante, the investors are likely to be in control in more states of the world for early-stage ventures that have not yet started to generate revenues, while previously successful entrepreneurs get to retain more control in their new ventures. This is most supportive of theories that predict shifts of control to investors in different states, such as Phillippe Aghion and Patrick Bolton (1992) and Matthias Dewatripont and Jean Tirole (1994).

Fourth, one of key characteristics in venture capital financing are staging the commitment of capital and preserving the option to abandon the project. Instead of providing all the necessary capital upfront, venture capitalists invest in stages to keep the project under control. Staged investment allows venture capitalists to monitor the firm before they make refinancing decisions. The information about the viability of a project acquired through such monitoring helps venture capitalists to avoid throwing money at bad projects. It reduces losses from inefficient continuation and creates an exit option for venture capitalists. Further, by monitoring and credibly threatening termination, venture capitalists also have better control over potential moral hazards. Gompers (1995) provides an empirical study on the factors affecting the structure of staged financing when moral hazard exists. He shows that in financing high-risk companies with pervasive moral hazards, staged financing allows venture capitalists to gather information and to monitor the progress of projects while maintaining the option to quit.

Fifth, in line with the holdup problem explored in Hart and Moore (1994), venture capital contracts normally include non-compete and vesting provisions that make it more expensive for the entrepreneur to leave the firm, thus mitigating the potential holdup problem between the entrepreneur and the investor.

Taken together, these studies suggest that, like all investors, venture capital firms structure financial contracts (i.e. the allocation of cash flow and control rights) between the entrepreneur and investor to provide incentives for the entrepreneur to behave appropriately. These contractual arrangements specify the rights and obligations of both managers and venture capitalists throughout their entire relationship in a series of covenants (Fiet, 1991). There are some special venture capital features: (1) separately allocate control rights, (2) frequently use convertible securities, (3) control rights are usually contingent on observable and verifiable measures, (4) staging the commitment of capital, and (5) generally include non-compete and vesting provisions.

#### 2.3.2.2 Formal Monitoring in China

The current literature on venture capital generally assumes a strong institutional environment: namely mature market intermediate institutions, friendly government regulations, and an independent judicial system. However, these conditions are normally not satisfied in developing countries (Zeng, 2004). There is no rigorous empirical research on venture capital formal monitoring in China so far, while a number of researchers did argue that China's formal institutional constraints such as laws and regulations are relatively weak compared to Western countries and the effect of formal monitoring may be subdued (Bruton et al. ,2004; Zeng, 2004).

#### 2.3.2.3 Informal Monitoring

Unlike investors in listed companies, venture capital firms are also quasi-insiders in a firm with concentrated ownership. With their specialist skills and significant equity block holding, they have both the skills and incentives to become active investors (Wright and Robbie, 1998) which include exerting costly effort to improve outcomes (Kaplan and Stromberg, 2001). No contract between an entrepreneur and a venture capitalist can anticipate every possible disagreement or

conflict. Partly for this reason, the venture capitalist typically plays a role in the operation of the company and monitors portfolio firms informally, which helps to protect the interest of the venture capital firm, ameliorate the problems of information asymmetry and increases the likelihood of higher returns on investment (Sahlman, 1990).

Board membership and frequent board meetings Kaplan and Stromberg (2001) argued that board membership and frequent board meetings can be important means by which venture capital firms can exercise control and influence on investees apart from formal contract control. Lerner (1995) analyzed 271 venture capital-backed biotechnology firms finding that venture capitalists representation on the board of directors increased around the time of the chief executive officer's turnover, while the number of other outsiders remained constant. Lerner (1995) argued board membership may be important to gain greater access to management information and to effect closer monitoring of management.

Regular meeting with entrepreneur Regular meetings with the entrepreneur can be another important way by which venture capital firm can monitor portfolio companies informally. Gorman and Sahlman (1989) found that lead venture investors visit each portfolio company an average of 19 times per year, and spend 100 hours in direct contact (on site or by phone) with the company. Since each venture capitalist in the survey is responsible for almost nine investments and sits on five boards of directors, the allocation of time to each portfolio company is considerable (MacMillan et al., 1989; and Timmons, 1987). Gomez-Mejia (1990) noted that many venture capitalists use informal meetings because it provides an important chance for exchange of information between two parties.

Taken together, venture capitalists sit on boards of directors, hold full board

meetings, and regularly meet with entrepreneurs. They are sometimes also willing to take over day-to-day operations themselves. All of these activities are designed to increase the likelihood of success and improve return on investment: they also protect the interests of the venture capital firms and ameliorate the information asymmetry.

#### 2.3.2.4 Informal Monitoring in China

Bruton et al. (2004) found venture capital monitoring in China is done much more informally via personal interactions with the entrepreneur. Some of the informal monitoring approaches used in the West are relevant, while other different circumstances and practices in China compel venture capitalists to monitor investments differently, specifically focusing on building a relationship with the entrepreneur for which the project is funded.

Board membership and frequent board meetings In Western countries, venture capitalists typically conduct their monitoring activities through a membership on the firm's board of directors (Sapienza, 1992; Fiet, 1995; Bruton and Ahlstrom, 2003). However, Low (2002) found that venture capitalists do not always have a board seat in China and even if they do obtain a board seat, it typically does not provide them with the same benefits they enjoy in the West. Furthermore, Bruton et al. (2004) note that, in China, information is often withheld from the board and the influence of outside directors remains weak. In addition, Bruton et al. (2004) quote several venture capitalists who have invested in China and report that it is not uncommon for the minutes of board meetings to be written before the meeting has actually started, complete with ready-made quotes from that venture capitalist.

Regular meeting with entrepreneur Frequent interaction with the firm is a typical requirement for venture capital monitoring in West. When monitoring a funded

firm in China, venture capitalists must be even more diligent. Venture capitalists are well advised to build an extensive Guanxi that will allow them to acquire the information they need to monitor the entrepreneur (Bruton and Ahlstrom, 2003; Pukthuanthong and Walker, 2007). A close personal relationship with the entrepreneur and gaining the entrepreneur's trust is the key for informal monitoring. Once they have developed such a relationship, they are much more likely to obtain the information they require and can feel more assured that the information is indeed accurate. Such trust between the funded firm and the venture capitalist is consistent with the nature of communication between parties in Chinese culture. In this cultural setting there are typically clear insiders and outsiders (Goa, Ting-Tooney, and Gundykunst, 1996), and the flow of information to outsiders is severely restricted.

Taken together, since some of the traditional means to monitor the funded firm in mature economies such as formal contract and board membership may provide fewer insights in China, venture capitalists are advised to frequent meet with entrepreneurs and build a closer Guanxi with them.

# Conclusions from Research on Monitoring for Ventures in Venture Capital

The previous studies indicate that venture capital firms attempt to mitigate principal-agent conflicts in two ways suggested by theory: through sophisticated formal contracting and close informal monitoring. In formal contract, venture capitalists allocate rights in order to facilitate monitoring and minimize the impact of the identified risk factors (e.g. by allocating more control to investors when management is weak) or make founder cash-flow rights and release of funds contingent on management actions. After signing the formal contract, venture

capital firms informally monitor their portfolio companies very closely to increase the likelihood of success and improve return on investment.

However, monitoring in China proved to be even bigger challenge for venture capitalists. Firstly, formal contracting may be subdued as its eventual enforcement is often difficult in the fact of underdeveloped regulatory institutions, a comparatively weak court system, and insufficient commercial code. Secondly, informal monitoring has to be more active due to the different circumstances and practices in China. Venture capitalists are advised to meet with entrepreneurs frequently and develop a high level of trust between venture capitalists and entrepreneurs.

#### 2.3.3 Venture capital value-added

In the research on the value-added provided by venture capitalists for their portfolio companies, two streams can be identified: (1) different types of value-added provided by venture capitalists, and (2) factors influencing the value-added. In the first stream focusing on the forms of value-added, surveys and other primary data are often employed in order to understand what is really happening in the relationships. The second stream also relies primarily on surveys.

## 2.3.3.1 Different Type of Value-added Provided by Venture Capital

In one of the earliest studies examining the nature of value-added support provided by independent venture capitalists, Gorman and Sahlman (1989) analyzed 49 venture capitalists and documented a ranked order of the forms of assistance as follows: (1) help with obtaining additional financing, (2) strategic planning, (3) management recruitment, (4) operational planning, (5) introductions to potential customers and suppliers, and (6) resolving compensation issues.

In another early study examining the nature of venture capital value-added, MacMillan et al. (1988) analyzed 62 venture capitalists and reported that activities attracting the highest degree of venture capitalists involvement were: (1) serving as a sounding board to the entrepreneur team, (2) helping the firm obtain alternative further sources of equity financing, (3) interfacing with the investor group, (4) monitoring financial performance, (5) monitoring operating performance, and (6) helping their portfolio firms attract alternative sources of debt financing. Rosenstein et al. (1989, 1993) have also examined the contributions of venture capitalists in the boards of high technology companies. They surveyed 162 high tech firms asking about the same potential categories of value-added as MacMillan et al. (1988) and found that contributions of venture capitalists as a group did not differ significantly from other board members. However, the advice from the board members of the top-20 venture capital firms was valued higher than the advice from other board members or venture capital firms not in the top-20 (Rosenstein et al. 1993). They also found that the areas where CEOs rated outside board members (both venture capitalists and others) as most helpful were in their roles as a sounding board, interfacing with the investor groups, monitoring operating performance, recruiting/replacing the CEO, and assistance with short-term crisis. The help was rated higher for early stage companies than for late-stage companies.

Sapienza et al. (1994) analyzed the differences in the value-added between venture capitalists in UK, France, and the Netherlands in addition to the United States. Corresponding to the findings of U.S. research, they found that strategic roles were viewed as the most important roles by venture capitalists, followed next by interpersonal roles and finally by operational roles. The order was the same in all countries. Continuing the comparisons between United Kingdom, France, the Netherlands and the United States, Sapienza et al. (1996) found, consistent with

prior research, that of the three main value-adding roles (strategic, interpersonal, and networking), venture capitalists viewed strategic involvement (providing financial and business advice and acting as a sounding board) as their most important value-added role. Interpersonal roles (acting as a mentor or a confidant to the CEO) were evaluated as being the second most important in value. Networking roles (i.e. contacts to other firms and professionals) were the third most important. Sapienza et al. (1996) found that these ratings were consistent across the countries. Overall, venture capitalists were most involved and provided the highest value-added in the United States and United Kingdom.

Examining the various value-added roles of venture capitalists using a case-based approach, Steier and Greenwood (1995) carried out an in-depth longitudinal case study of the venture capital financings of a single venture. They found that social endorsement from the first investor superseded business plans in attracting additional financing from new investors. Venture capitalists provided considerable value-added to the entrepreneurial firm giving knowledge, expertise, and experience, as well as funding, to the enterprise. Fried and Hisrich (1995) also employed case methodology in order to create understanding of the relationships of entrepreneurs and their venture capitalists. Based on their interviews of 14 venture-capital financed start-ups, they identified seven areas where venture capital had influence: money, operating services, networks, image, moral support, general business knowledge, and discipline.

Examining the role of venture capitalists certifying the quality of their portfolio companies, Seppä and Maula (2001) employed data from 2,327 venture capital investments in U.S. information and communications technology companies between 1982 – 2000 and found that despite the fact that top venture capitalists are hard to get and require large discounts, prominence of the venture capitalists was

strongly related to future value creation supporting the certifying hypothesis.

Taken together, these studies suggest that venture capital investors add value primarily by advising ventures and by employing their contact network and reputation to open doors for the entrepreneurs.

# 2.3.3.2 Factors Influencing Value Creation for Ventures in Venture Capital

There are several streams of research examining the factors influencing value-added in venture capital. For instance, Sapienza (1992) surveyed 51 venture capitalist-CEO dyads in order to create understanding of when venture capitalists add value and whether the value-added influences performance. He found that the greater the innovation pursued by the venture, the more frequent the contact, and the more open the communication, the greater was the value of the involvement. Replicating these results in Europe, Sapienza et al. (1994) found that corresponding to the findings of U.S. research, European venture capitalists spent more time and communicated more frequently with highly innovative ventures and early stage ventures. Surprisingly, CEO experience had a positive rather than negative influence on the amount of working hours or frequency of contact. Elango et al. (1995) also examined the amount of value-added provided by venture capitalists and the factors influencing it in their analysis of 149 venture capitalists. They found that the amount of assistance was not strongly related to the target stage of the venture capital firm. Active venture capitalists viewed their involvement as more important. Landström (1990), in his study of the Swedish venture capital backed firms, also concluded that hands-on involvement appeared to be related to better performance of the ventures.

Some studies have focused on the boards of venture capital backed companies

(Fried et al. 1998, Fredriksen and Klofsten 1999). For instance, Fried et al. (1998) analyzed 68 venture capital firms finding that venture capital representation on the board was positively related to board involvement with firm strategy. Fredriksen and Klofsten (1999) surveyed 41 venture capital backed companies finding that firms had better performance where the power over decision-making was equally distributed between the CEO and the board. Openness and trust in the relations between the CEO and the board were posited to have a positive influence on performance.

Applying agency theory, Sapienza and Gupta (1994) examined 51 venture capitalist-entrepreneur dyads and found that the frequency of interaction was shown to depend on the extent of venture capitalist goal congruence, the degree of the CEO's new venture experience, the venture's stage of development, and the degree of technical innovation pursued by the venture. However, the degree of management ownership had no impact on the frequency of interaction.

Sapienza and Korsgaard (1996) examined venture capital value-added from the procedural justice perspective. They carried out a simulation with 44 graduate students and administered a survey answered by 118 U.S. venture capital firms. Corresponding to the procedural justice theory-based hypotheses, timely feedback was found to be important in promoting positive relations between investors and entrepreneurs. In another study examining the influence of procedural justice on the relationships between venture capitalists and entrepreneurs, Busenitz et al. (1998) analyzed 201 venture capital backed firms in the United States and found that the use of covenants and the background of the new venture team influenced the perceived procedural justice in investor relationships.

In a study examining the receptiveness of entrepreneurs for advice from venture

capitalists, Barney et al. (1996) analyzed 205 venture capital backed firms and found systematic differences among new venture teams in their evaluation of learning assistance from venture capitalists. New venture teams with more industry experience and longer team tenure in the current venture were negatively related to both business management advice and operational assistance offered by their venture capitalists. When a new venture team had previously worked together and its primary experience is from another industry, the new venture teams tended to welcome business management advice from its venture capitalist. Business management advice was not highly valued by new venture teams that pursued more technical innovations. Barney et al. (1996) found that current performance was not related to a new venture team's evaluation of venture capital assistance. They concluded that an optimal level of involvement by venture capitalists was contingent on the new venture team's openness to learning.

Higashide and Birley (2002) surveyed 80 venture capitalists about their portfolio companies. Controlling for the agency risk and business risk explanations, they examined the role of cognitive conflict between the venture and the investors on the venture performance. In support of their hypotheses, they found that cognitive goal conflict (disagreement) was positively related to venture performance while affective goal conflict (as personal friction) was negatively related to venture performance. Contrary to their expectations, the level of involvement was negatively related to venture performance. They concluded that the problem might be in the causality, so that the more troubled the venture, the more venture capitalists have to get involved. In another study, Higashide and Birley (2000) examined the same sample from another perspective and found that the quality of information being exchanged between venture capitalists and entrepreneurs was positively related to venture performance. In support of their hypotheses, they also found that the venture capitalist continuance commitment was negatively, and

venture capitalist affective commitment was positively, related to venture performance.

Taken together, these studies suggest some factors that may influence the value-added provided by venture capital investors. Related to the venture characteristics, this research suggests that the younger, less experienced, and riskier the venture is, the more it receives attention from the venture capitalist. Related to the relationship characteristics, the reviewed research suggests that the closer and the more open the relationship is between the venture and the investor, the more the venture benefits from hands-on involvement.

#### 2.3.3.3 Value-added in China

Chinese firms have major incentives to access resource and knowledge and to convert them into effective capabilities. Given their relatively resource-poor conditions, Chinese firms, especially technology-based firms, must access resource and learn knowledge continuously in order to survive in their new competitive environments (Bartlett and Ghoshal, 2000; Dawar and Frost, 1999; Manikutty, 2000; Prahalad and Lieberthal, 1998). As China's market is becoming more open, foreign entrants bring their often considerable skills to the competition. Thus, Chinese firms must develop strong and new capabilities to survive. In addition, many Chinese firms also desire to move into markets outside their home country. In other words, they desire to build capabilities that allow them to compete in global markets, including other emerging markets and eventually in developed markets. To do so often requires that they develop sophisticated managerial and technological capabilities that will allow them to compete effectively in these markets. Venture capital firms provide opportunities for them to access the needed resource and knowledge. In other words, Chinese firms can achieve a strategic advantage if they access complementary resource and

knowledge and create new value to improve their capabilities. In short, there is an increased demand for venture capital value added in China.

However, there is little mention of value-added in previous research on China's venture capital industry. The main reason is that the early venture capital investors were generally passive investors and provided little or no advisory services in addition to their capital (White et al., 2002). Even early foreign venture capital investment tended to be made by China experts rather than venture capital experts. As a result, both venture capitalists and entrepreneurs are still learning how to add value into their funded companies. Only recently, Chinese entrepreneurs are slowly getting accustomed to the fact that an outside investor would want to get so involved in their firms, and managers still seldom seek strategic input from venture capitalists. However, the need for their guidance may be greater than in comparable situations in the West. Venture capitalists are also very keen to reinvent their value-added techniques in Chinese business setting (Ahlstrom et al., 2007).

Nevertheless, all the previous research has emphasised the critical role of Guanxi and the need for different approaches to providing value-added to the funded firms. In Western countries, advice provided to CEOs of funded firms can be very direct and may occur in regular interactions (Fried and Hisrich, 1995). However, in China, when there is a need for managerial input, one of the keys in such situations is to allow managers the opportunity to maintain "face" or respect (Ahlstrom et al., 2007). Thus, closer Guanxi is essential to providing the value-added to the funded firm. Better Guanxi can mediate the conflicts between venture capitalists and entrepreneurs and smooth the progress of value-added.

Taken together, although there is only very limited research regarding venture

capital valued-added in China. All of this research suggests that a close and good Guanxi is crucial for effective value-added in China.

# Conclusions from Research on Value added for Ventures in Venture Capital

Many previous studies have found differences and also identified mechanisms through which venture capitalists add value to ventures. The most important forms of value-added by venture capital investors can be synthesized to be in arranging additional financing, supporting strategy making, and recruiting key executives.

Regarding the factors influencing the value-added mechanisms, it has been found that a close relationship is an important factor influencing the extent of value-added delivered by venture capitalists. In line with similar research on Western countries, previous research found that Guanxi plays a critical role to providing value-added to the funded firms in China.

# 2.4 Applicability of the Theoretical Approaches to the Present Study

The present study will therefore develop a multi-theoretic framework of the mechanisms of monitoring and value-added in inter-organizational relationships and of the key factors, namely Guanxi and complementarities, influencing those mechanisms. The integrative use of several theories in building the models is justified by numerous studies suggesting that a multi-theoretic approach is required to understand the complexity of inter-organizational relationships (Gulati, 1998; Osborn and Hagedoorn, 1997; Park et al., 2001; Smith et al., 1995:19). We believe that the relationships between technology-based companies and their venture capital investors with a mix of strategic and financial objectives are by no

means less complex than other potential inter-organizational relationships and thus require ideas from several theories to be properly understood. In this study, we build the models applying primarily the institutional view, agency theory, asymmetric information theory, resource-based view, and the social capital theory. All these theoretical approaches has been explained in Chapter one in more detail. Next chapter will present the models and hypotheses.

## **CHAPTER 3**

# THE ANALYTICAL FRAMEWORK

#### 3.1 Introduction

In this chapter, models and hypotheses on the influence of China's venture capital on the performance of technology-based firms are developed on the basis of key insights gained from the literature review. In the first section, the various potential forms of monitoring and value-added are synthesized to a simple and testable framework of monitoring and value-added mechanisms. The first section argues that venture capital firms monitor technology-based companies mainly in two forms: formal monitoring and informal monitoring and provide value-added mainly in two forms: resource access and knowledge access. The second section develops a model and hypotheses on factors influencing these mechanisms.

# 3.2 Monitoring Mechanisms

As discussed earlier, uncertainty and informational asymmetries often characterize technology-based firms and there is the need for monitoring to address the agency problem faced by venture capital investors to reduce asymmetric information and constrain opportunistic behaviour by firms' managers. Previous research on the forms of monitoring was reviewed in Chapter 2. In this section, we develop hypotheses on two specific theoretically and empirically grounded monitoring mechanisms that are hypothesized to account for the majority of the supervision provided by venture capital firms. The two forms of monitoring mechanisms are (1) formal monitoring, and (2) informal monitoring. Formal monitoring refers to the specified contractual conditions. Informal mechanisms include all the monitoring activities that are not clearly codified in a formal contract (Grossman and Hart, 1986; Hart, 1995). Formal and informal

monitoring are all hypothesized to be positively related to the accuracy and adequacy of perceived information form portfolio companies, which is the direct intention of monitoring. These two forms of monitoring are hypothesized to account for all the monitoring provided by venture capital firms. These forms of monitoring and the related hypotheses are discussed more thoroughly in the following section. The model on the value-added mechanisms is illustrated in Figure 3-1.

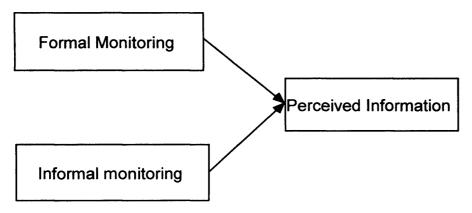


Figure 3-1 Model of the Monitoring

## 3.2.1 Formal Monitoring and Perceived Information

Formal monitoring refers to the specified contractual conditions such as restriction on management's actions and requirements for the provision of detailed and regular information encoded in a business contract and enterprise's Articles of Association/Corporate Charter. An organization is the nexus of contracts, written and unwritten, among owners of factors of production and customers. These contracts specify the rights of each agent in the organization, performance criteria on which agents are evaluated, and the payoff functions they face (Fama and Jensen, 1983). To deal with agency risk, venture capital firms typically specify contractual conditions that place restrictions on management's behavior. These conditions included restriction on borrowings, restriction on changes in ownership, restriction on mergers and acquisition, restriction on capital expenditure and acquisitions, and restriction on managers' appointments (Kaokab and Stromberg,

Previous literature has identified two primary approaches on contract research: the optimal contract approach (Hart, 1995), and the incomplete contract approach (Spier, 1992). The first approach relies on the premise that contracts can be complete. More comprehensive contracts can be formulated to influence the behavior of the agent (Pettit and Singer, 1985). While these contracts specify the rights of the contracting parties, stipulation of investee behavior may be more difficult. Spier (1992) argued that it is impossible for principal to know all the potential outcomes and state all contingent terms in a contract which will eliminate all potential agency risks. Similarly, Amihud and Lev (1981) argue that managers may take actions that are in their own best interests and not necessarily those of shareholders. Previous research on incomplete contract all lead to similar conclusions that principal cannot eliminate all the potential agency risks through contract restriction alone due to the bounded rationality of economic agents.

To summarize, we first argued that venture capital firms could ease certain degree of agency risk involved in venture capital investments by using stringent contractual provisions. Subsequently, we introduced some common contractual restriction used by venture capital firms. Afterwards, we explained two primary approaches on contract research. Finally, we argued that formal monitoring is positively related to the accuracy and adequacy of perceived information from portfolio companies. Therefore, we hypothesize:

Hypothesis 1. The higher the level of formal monitoring applied to Chinese portfolio companies, the higher the accuracy and adequacy perceived information received by venture capital firms

#### 3.2.2 Informal Monitoring and Perceived Information

Informal mechanisms include all the monitoring activities that are not specifically codified in a formal contract, such as residual rights of control that are bestowed through ownership and monitoring through personal interactions (Grossman and Hart, 1986; Hart, 1995). As mentioned, stipulation of investee behaviour may be more difficult and it is not possible to write a complete contract due to the bounded rationality of economic agents. These problems which associated with trying to anticipate future contingencies in drawing up the initial contract are well documented (Hart, 1995; Sahlman, 1990). Evidence from bank monitoring relationships (Citron et al., 1997; Holland, 1994) and venture capital firm entrepreneur relationships (Mitchell et al., 1995; Sapienza and Korsgaard, 1996; Steier and Greenwood, 1995; Sweeting, 1991) both suggest that in order to overcome these problems, informal personal relationships or implicit contracts are used in addition to formal contracts. Informal personal interactions are viewed as complementary to formal contracts as they can help build trust and confidence in situations of asymmetric information and uncertainty (Beamish and Banks, 1987).

Furthermore, compared to Western countries, China's formal institutional constraints such as laws and regulations are relatively weak and the effect of formal monitoring may be subdued. Therefore, informal monitoring may play a more important role in facilitating information exchanges and hence assert a more significant impact on monitoring effect. Bruton et al. (2004) find the monitoring is done much more through personal interactions with the entrepreneur who founded the firm in Eastern Asia.

The institutional regulatory environment can also influence the technology-based firm's behaviour. One of the key aspects of the institutional support framework concerns the regulation of financial reporting, which has major implications for

the nature and reliability of the information made available to venture capital firms for monitoring purposes. Accounting rules and reporting standards around East Asia can deviate significantly from international norms (Broadman, 1999; Low, 2000; Peng, 2000). Even in those cases where financial information is produced by one of the established international accounting firms, there can be considerable concerns about the validity of the information presented (Peng, 2000). Therefore, building and maintaining relationships, and locating close to the venture are paramount to monitor the technology-based firm (Bruton et al., 2004).

To summarize, China's relatively weaker institutional and contracting environment may have made it difficult for investor to use contractual restrictions as the sole means by which to solve agency problem efficiently (Zeng, 2004). In order to overcome these problems, informal monitoring is used in addition to formal contracts. We argued that informal monitoring positively related to the accuracy and adequacy of perceived information form technology-based firms which are the main object of monitoring. Therefore, we hypothesize:

Hypothesis 2. The higher the level of informal monitoring applied to Chinese portfolio companies, the higher the accuracy and adequacy of perceived information received by venture capital firms

## 3.3 Value-adding Mechanisms

In earlier surveys, venture capitalists have been suggested to provide many different forms of value-added services for their portfolio companies. Previous research on the forms of value-added was reviewed in Chapter 2. In this section, we develop hypotheses on two specific theoretical and empirical grounded mechanisms of value-added benefits that are hypothesized to account for the majority of the value-added provided by venture capital firms. The two forms of

value-added are (1) resource access, and (2) knowledge access. Resource access refers to the concrete resources of the venture capital investor start-up company accesses to through the investment relationship. Knowledge access refers to the venture capital firms' various knowledge portfolio company accessed through the investment relationship. Resource access and knowledge access are all hypothesized to be positively related to the value-added activities and are hypothesized to account for most of the value-added provided. These forms of value-added and the related hypotheses are discussed more thoroughly in the following section. The model on the value-added mechanisms is illustrated in Figure 3-2.

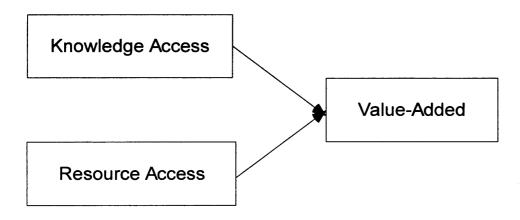


Figure 3-2 Model of the Value-added

#### 3.3.1 Resource Access and Value-added

Various studies on technology-based firms have argued that technology-based firms are highly dependent on their external environment for acquiring the necessary resources (Jarillo 1989, Yli-Renko et al. 2001b). The resource dependence perspective (Pfeffer and Salancik 1978) suggests that firms are dependent on others but try to reduce their dependence. However, Das and Teng (2000) and Park et al. (2001) have argued that inter-organizational relationship is established to create added value through combination of complementary resources. This proactive logic has been explicated by Dyer and Singh (1998) who

suggested that not only are resources inside the company critical for competitive advantage but that non-imitable resources can also be associated with inter-organizational relationships instead of, or in addition to, those controlled exclusively and internally by the benefiting firm.

In relationships between venture capitalists and technology-based firms, the venture capital investor often possesses resources that the venture might be able to access through the relationship including distribution channels, production facilities, research and development, technology, and input products and services at lower cost (Maula et al., 2003). Globally leading venture capital have typically developed broad links with product distributors and research centres spanning several markets, which is rarely the case for small technology-based firms (Almus et al., 1999). Similarly, technology-based firms are often superior in developing technology and new products but inferior in putting the product in large-scale production (Teece 1986). Access to resources of venture capital would therefore be valuable for scaling up the production in many industries.

To summarize, we first argued that technology-based firms could build their competitive advantage not only on the basis of the resources they control themselves, but additionally on the basis of resources available through relationships with venture capital investors. Thereafter, we suggested several forms of potentially valuable, resources of venture capital that a start-up company may potentially be able to access through an investment relationship. Finally, we argued that the resource access is positively related to value-added. Therefore, we hypothesize:

Hypothesis 3. the higher the level of resource Chinese portfolio companies can access though the venture capital investment relationship, the higher the value venture capital firm can add on their portfolio companies

### 3.3.2 Knowledge Access and Value-added

A wide body of literature has examined knowledge access in inter-organizational relationships between firms (Forrest and Martin, 1994; Lang, 1996; Shan et al., 1994; Yli-Renko et al., 2001a). While there appears to be few empirical research focusing on the value of knowledge access by technology-based firms from their venture capital investors, the existence of learning benefits in venture capital investments has been suggested in previous research on venture capital (Dube, 2000:49; Kelley and Spinelli, 2001; Maula and Murray, 2000; Maula et al., 2001).

The premise for the creation of value through knowledge access is the existence of knowledge. There are good reasons to believe that venture capital firms often possess non-redundant knowledge that might be valuable for technology-based firms. While technology-based firms typically focus on some specific technological area and are very knowledgeable about the specific technology, venture capital firms often have more experience and a broader view (Brander, Amit, Antweiler, 2002). There are various potential areas of knowledge often possessed by venture capital that would be non-redundant and valuable for technology-based firms should they gain access via relationship with their venture capital investors.

Knowledge is the base of firm capabilities and thus, to develop capabilities, firms must acquire the appropriate knowledge stocks and integrate them. Manufacturing capabilities often require specific types and levels of technological knowledge, for example. Marketing capabilities require knowledge of markets and

consumer behaviour as well as promotional activities. Firms in all markets must regularly search for and acquire knowledge to continuously reconfigure their resource portfolio and build new capabilities in order to remain competitive in dynamic markets (Sirmon et al., 2005).

For instance, leading venture capital typically creates very detailed, strategic 'road maps' as to how they see individual technologies and their market potential developing over time (Maula et al., 2001). This intelligence can be of major value to the young firm starting or expanding its sales activities. Thus, access to complementary, strategic information from the venture capital may generate major savings in cost and, critically, time.

Technology-based firms are also often predominantly focused on their technologies and products. However, they can sometimes lack a broader perspective on the market and customer needs (Van Auken, 2004; Rosenstein, 1988). On the other hand, venture capital firms spend large amounts of money on their market research and operate nationally or even globally. From their existing customer relationships, they have a different and deeper understanding of the market needs than a start-up developing a product for future markets. Access to the market understanding of the venture capital firms may be invaluable for a technology-based firm.

Venture capital firms can also provide their portfolio companies with relevant information on competition (Maula et al., 2001). Whereas technology-based firms are focused on their product development, they often have fewer resources for competitor intelligence. Many start-ups also try to avoid publicity until they are ready to launch their products. Venture capital firms often put large resources into competitive intelligence. They understand where other manufactories are trying to

position themselves in their markets. Access to this kind of information on the competitive situation may be valuable for technology-based firms.

To summarize the above discussion, we first argued the importance of knowledge for the sustainable competitive advantage of the technology-based firm. Thereafter, we described several areas of knowledge, which venture capital firms typically possess, and which can be valuable for technology-based new firms. Finally, we argued that knowledge access is positively related to value-added. Therefore, we hypothesize:

Hypothesis 4. the higher level of knowledge Chinese portfolio companies can access though the venture capital investment relationship, the more value venture capital firm can add to their portfolio companies

# 3.4 Model on the Role of Complementarities in Monitoring and Value-added

In this section, a model is developed to describe the factors influencing the monitoring and value-added mechanisms. This model focuses on the factors influencing the incentives of the portfolio companies to cooperate with their venture capital investors. This model is illustrated in Figure 3-3 and described in the following sections.

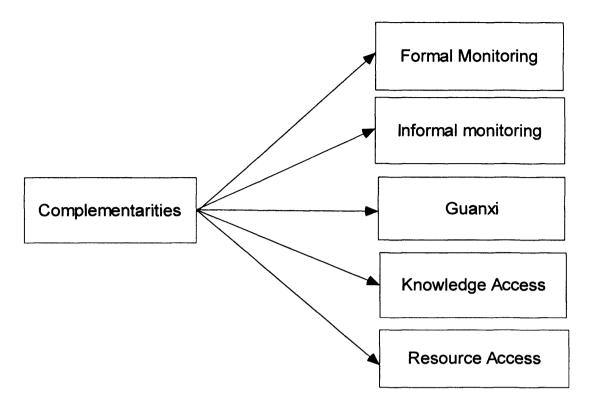


Figure 3-3 Model of the Value-added

## 3.4.1 Complementarities and Guanxi

While it has been recognized in earlier research that Guanxi can facilitate monitoring, and aid access to resources and knowledge (Ahlstrom et al., 2007), it is not fully understood what role Guanxi plays in an inter-organizational relationships and greater understanding is needed to explain the role of Guanxi.

In this study, we argue that expected economic benefits from collaboration are an important factor determining the willingness of technology-based firms to form a partnership with venture capital, and also the motivation for venture capital investors to enter in an inter-organizational relationship and devote time for start-up management.

Contributing to the literature on the influence of complementarities on partner formation, Doz (1988) observed that the complementarities between partnering

firms were typically clear prior to the negotiations on the terms of contract. It was the existence of complementarities that brought the potential alliance partners together in the first place. Similarly, Shan and Hamilton (1991) found support for the important role of complementarities in forming strategic alliances in the biotechnology industry. Nohria and Garcia-Pont (1991) reported that in the global automobile industry, firms in certain strategic groups formed alliances in a complementary manner with firms in other strategic groups in order to increase the benefits of cooperation. Supporting the importance of complementarities in partner formation, Gulati (1995b) found that firms occupying complementary resources had higher likelihood of forming alliances. Hitt et al. (2000) examined 202 companies in developed and emerging market countries and compared the factors affecting their alliance partner selection. They concluded that firms both in emerging and developed markets consider complementary resources as a valuable determinant in their partner selection and the form of partnership. The 'Terms of Alliance' is the settlement of differences in which each side makes concessions. We argued that once venture capital and technology-based firms realise they could create better value by combining their complementary resources and capabilities through the relationship, both parties will be willing to collaborate and maintain a close Guanxi.

The resource-based views regard complementarities in resources and capabilities as the primary reason for firms entering into inter-organizational relationships (Chung et al., 2000; Das and Teng, 2000; Hitt et al., 2000). Closely related to the context of the present study, Teece (1986) argued that firms in high-growth industries have to form alliances with other firms with complementary capabilities to ensure timely product introduction and to marshal a full array of the required capabilities. Furthermore, complementarities have been found to influence both the formation of inter-organizational relationships (Chung et al., 2000; Doz, 1988,

1996; Gulati, 1995b; Hitt et al., 2000; Niederkofler, 1991; Nohria and Garcia-Pont, 1991; Shan and Hamilton, 1991) and their performance (Harrigan, 1985; Johnson et al., 1996; Sarkar et al., 2001).

The resource-based views have also been used to explain the partners' incentives and willingness to invest in the relationship. Supporting the role of economic motivation for successful collaboration, Park and Ungson (1997) found in their event history analysis of 186 joint ventures that opportunistic threat and rivalry were positively related to the dissolution of joint ventures. Similarly, Larson (1992) conducted case analyses of seven alliances of entrepreneurial firms and found that economic incentives and mutually beneficial strategic rewards were a necessary condition for the effective development of an exchange relationship.

Summarising the arguments derived from the above-described literature, it can be concluded that they all lead to similar conclusions regarding the relationship between technology-based and venture capital frims and the incentives to form the partnership or to engage in close Guanxi. Synthesizing these arguments leads to the hypothesis that complementarities create incentives for collaboration and promote motivation for Guanxi both before and after signing a contract. Therefore, we argued that complementarities are positively related to Guanxi before and after signing a contract in China. Therefore, we hypothesize:

Hypothesis 5. (A) The greater the complementarities between the venture capital firm and the portfolio company, the closer the Guanxi between the two companies before signing a contract.

Hypothesis 5. (B) The greater the complementarities between the venture capital

firm and the portfolio company, the closer the Guanxi between the two companies after signing a contract.

### 3.4.2 Complementarities and Formal / Informal Monitoring

The previous section has argued that the expected economic benefits from collaboration are an important factor determining the willingness of portfolio companies to collaborate that includes making more concessions on deal negotiation and accept more rigorous monitoring requirement. Hsu (2004) evaluated the value of venture capital firm's reputation, and showed that reputable venture capital funds negotiate better deal terms, i.e. lower valuations. The author confirmed the proposition that entrepreneurs are willing to accept more rigorous terms in order to form a partnership with venture capital firm with better reputations. This implies that venture capital firms' complementary resources may be more distinctive than their financial capital and have significant impact on deal negotiation—formal monitoring. Therefore, we argued that complementarities are positively related to formal monitoring:

Hypothesis 6. The greater the complementarities between the venture capital investor and the portfolio company, the more formal monitoring requirement is applied by venture capital investor.

Similarly, we argued that the expectation of reciprocal benefits through combining complementary resources collaboratively from collaboration may enhance the portfolio companies' willingness to accept more informal monitoring requirement from venture capital investors. Thus: Hypothesis 7. The greater the complementarities between the venture capital investor and the portfolio company, the more informal monitoring requirement is applied by venture capital investor.

# 3.4.3 Complementarities and Resource Access/Knowledge Access

The combination of complementary resources is a significant potential source of inter-organizational competitive advantage (Dyer and Singh 1998). Previous literature has argued that complementary resources are one of the primary reasons for firms to enter inter-organizational relationships. Central to this argument is the idea that complementarities create the potential for value creation through combination of complementary resources. After forming a relationship with a partner possessing complementary resources, it is likely that some of the complementary resources will be combined (Larsson and Finkelstein 1999). Therefore, we argued that complementarities are positively related to resource access:

Hypothesis 8. The greater the complementarities between the venture capital investor and the portfolio company, the greater resources access for the portfolio company.

Another important factor that can determine the incentive for seeking venture capital investment is the complementarity of their knowledge bases. Learning crystallizes when the new knowledge encourages the entrepreneur to re-examine its assumptions, combine the new knowledge with existing ones, or modify its procedures and practices (Zahra et al., 2000). Greater opportunities to acquire, understand and assimilate new knowledge exist when entrepreneur complement rather than substitute their existing knowledge (Hoskisson and Busenitz, 2001). If

the venture capital firm has the complementary knowledge, entrepreneur definitely would like to access and exploit the complementarities. This can facilitate new product and process developments that improve profitability and growth (Block and MacMillan, 1993). Therefore, we argued that complementarities are positively related to knowledge access:

Hypothesis 9. The greater the complementarities between the venture capital investor and the portfolio company, the greater knowledge access for the portfolio company.

# 3.5 The Role of Guanxi as a Facilitator in Monitoring and Value-added

In this section, a model of Guanxi as a facilitator in monitoring and value-added mechanisms is developed. Adding to the previously described complementarities model, this model focuses on the idea that besides influence of the complementarities, Guanxi also influences the monitoring and value-added mechanisms. This model is illustrated in Figure 3-4 and described in the following sections. We use the Chinese concept of Guanxi to develop this model. However, some of hypotheses are primarily consistent with Western literature, particularly in venture capital and sociology. In general, previous research has found that most models of interpersonal relationships proposed by Western psychologists are also applicable to Chinese people (Bond and Hwang 1987, p. 241).

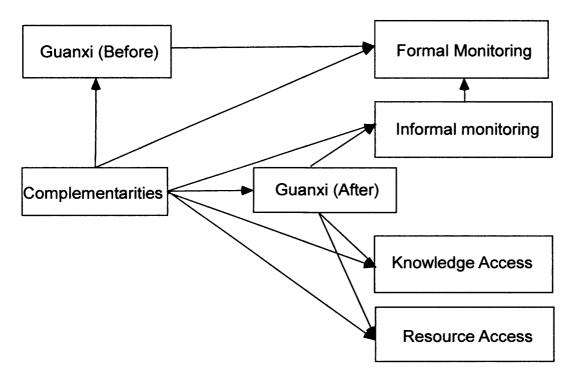
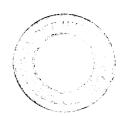


Figure 3-4 Model of Guanxi as a Facilitator

## 3.5.1 Guanxi and Formal Monitoring

Once a venture is selected for investment, negotiations about the components of the deal begin. Previous research found even in the rules-based mature market economies with strong property rights enforcement (Zacharakis, 2004; Peng, 2003), inter-organization and inter-personal relationships have a strong influence on contractual term negotiations. In her recent paper focused on venture capital relationship in UK, Smith (2005) showed that contract was a combination of mutual understanding and legal documentation. Venture capitalists in UK set out at least the minimum expected requirements on contract, even they believed it is important to have a very friendly relationship from the start which they considered to be 'hands-on' with a 'level of trust'.

In contrast, we argued that in the relationship-based transitional economies where the enforcement of property rights are weak (Zacharakis, 2004; Peng, 2003),



inter-organizational and inter-personal relationships have much more significant influence on contractual term negotiation. This is because an insistence on rigorous contractual covenants that directly protect investors' interests will send a signal of distrust and reduced commitment to the entrepreneurial team (Batjargal and Liu, 2004). To convince the entrepreneurial team to accept those contractual covenants depends on the willingness and understanding of entrepreneurial team. We argue that a better Guanxi between two parties will facilitate the understanding of usage of contractual covenants and improve the willingness of entrepreneur to accept them. Therefore, the better the Guanxi between the venture capital and technology-based firms, the more likely the management team is to accept the attached terms and conditions.

To summarize the above discussion, despite the institutional differences, previous research on Guanxi and venture capital deal negotiation all lead to a similar conclusion, namely those strong ties between entrepreneurs and venture capitalists before signing a contract influence the usage of contractual covenants. Therefore, we argued that Guanxi before signing a contract is positively related to formal monitoring:

Hypothesis 10. The closer the Guanxi between the venture capital investor and the portfolio company before signing a contract, the greater the level of contractual restrictions.

# 3.5.2 Guanxi and Informal Monitoring

As mentioned before, venture capitalists will not legalize all the monitoring measures in their formal contract as a compromise of their relationship with the investee (Smith, 2005; Peng; 2000; Tsui, 2004; Batjargal, 2004). As a result, venture capital firm needs to require much more detailed information than contract

requirement (Smith, 2005) as the complementary formal monitoring mechanism. Through informal monitoring activities, venture capital investors can help the investee stay on the right track, protect the interest of the venture capital firm, ameliorate the problems of information asymmetry and increase the likelihood of higher returns on investment (Sahlman, 1990). Informal monitoring is viewed as complementary to formal contracts in situations of asymmetric information and uncertainty.

In the West, informal monitoring typically involves extensive personal interaction with the funded firm. When monitoring a funded firm in China, venture capitalists must be even more diligent (Bruton, 2003) because of China's relatively weak institutional environment and problematic enforcement of judgments (Lubman, 2001; Peng et al., 2001; Young et al., 2001). As a consequence, the cultivation of long-term, reliable Guanxi and the adoption of a Guanxi-oriented management style builds the trust that is necessary to conduct business transactions and are essential for survival (Redding, 1990). Venture capitalists have to rely on Guanxi with the funded firm to aid in the monitoring process (Bruton et al., 2002). And better Guanxi facilitates the funded firm's understanding of informal monitoring and increases the willingness of the funded firm to accept these requirements.

Furthermore, venture capital investors also expected a "full and frank exchange of 'need to know' information" for efficient monitoring (Smith, 2005:769). The quality of information obtained through these monitoring mechanisms depends on the portfolio companies committed to this activity (Harris and Raviv, 1979), and the portfolio companies' committed to monitoring depend on how well the relationship is between two parties. If the venture capitalists are to properly monitor their investment, they must develop trust with the entrepreneur so that

they obtain the desired information and ensure its accuracy. Good Guanxi provided venture capitalists with better access to senior management and other important individuals and is likely to lead to fine-tuned, honest, precise, and timely information exchanges between the venture team and venture capital firm (Batjargal and Liu 2004). Good Guanxi is extremely important when a venture capitalist requires information from investees in transitional economies, such as China. A less market-oriented systems may also be associated with a lower willingness to disclose non-mandatory information (Wright et al 2004). In particular, in a Chinese culture setting, there are typically clear insiders and outsiders and the flow of information to outsiders is severely restricted (Goa et al., 1996). When venture capitalists have frequent contact and take time to interact with entrepreneurs in a business or social context, trust can be engendered because an entrepreneur can observe the venture capitalist's behaviour across a variety of situations. Thus, information obtained in interactions enables an entrepreneur to foresee the venture capitalist's future behaviour with confidence, which fosters trust and in turn increases the willingness of the entrepreneur to accept informal monitoring. Therefore, we argue that Guanxi is positively related to informal monitoring:

Hypothesis 11. The closer the Guanxi between the venture capital investor and the portfolio company after signing a contract, the more informal monitoring requirement applied.

The motivation of informal monitoring is to help the investee stay on the right track and improve their performance. Informal monitoring is not a mandatory mechanism based on a formal contract. To conduct informal monitoring smoothly and efficiently depends on the willingness and understanding of the funded firm, which depends on the Guanxi between two parties. In short, deepening Guanxi

enables more efficient informal monitoring.

China is generally recognized as having different cognitive institutions than the United States and Western Europe (Orru et al., 1997; Peng, 2000). Chinese culture also emphasizes the importance of relationships in business (Boisot and Child, 1996; Bruton et al., 1999). As the venture capital industry is less regulated and established than the banking industry in China, this suggests that Guanxi could be even more important in the venture capital industry (Bruton et al., 2002). Therefore, we hypothesize that whilst complementarities are the key enabler to the willingness of the funded firm to collaborate informal monitoring activities and to feed more information to the venture capital investor, that effect is mediated by Guanxi.

Hypothesis 12. Guanxi mediates the positive relationship between complementarities and informal monitoring.

## 3.5.3 Formal and informal Monitoring

It has been argued that there exists a strong tie between formal and informal monitoring (Smith, 2005; Peng, 2000; Tsui, 2004; Batjargal, 2004). If a portfolio company has the willingness to accept more informal monitoring requirement after signing a contract, it is likely that the company has accepted more rigorous formal monitoring terms in a formal contract. Therefore:

Hypothesis 13. Informal monitoring is positively related to formal monitoring.

#### 3.5.4 Guanxi and Resource Access

Although the complementarities between the venture and the investor create potential for value creation through a combination of complementary resources

and the fact that the potential is likely to be exploited in these relationships, there is still a lack of understanding as to what facilitates this potential. This study argues that Guanxi plays a key role in facilitating the potential benefits from complementarities between the two companies.

As Larsson and Finkelstein (1999) argued in their research on synergy realization in acquisitions, the existence of complementary resources is not enough for fully actualizing the potential benefits, and it takes interaction between the parties to achieve the potential benefits from complementarities. Guanxi therefore facilitates the exchange of information and other resources and assists in the identification of opportunities for cooperation (Cohen and Levinthal 1990, Dyer and Singh 1998, Lane and Lubatkin 1998, Nahapiet and Ghoshal 1998, Starr and MacMillan 1990, Zahra et al. 2000a).

Examining the entrepreneur-venture capitalist relationship from the 'Prisoner's Dilemma' (Poundstone, 1992) perspective in U.S., Cable and Shane (1997) argued that the probability of cooperative entrepreneur-venture capitalist relationships increases with the quality and frequency of their communications. We predict a similar effect in venture capital investor-portfolio firm relationships in China. Therefore:

Hypothesis 14. The closer the Guanxi between the venture capital investor and the portfolio company after signing a contract, the greater resource access for the portfolio company.

# 3.5.5 Guanxi and Knowledge Access

Previous research has argued that those venture capital firms which are likely to possess knowledge of markets, technology, and competition will be most useful to

their portfolio companies (Bygrave, 1987; Zider, 1998). However, the mere existence of complementary knowledge is not enough for the realization of the potential combination benefits.

The extent to which a technology-based firm can access external knowledge from its venture capital investors will depend on the existence of external knowledge, on the ability of the firm to recognize and assess the value of the knowledge, on close relationship (Guanxi in Chinese case), and on the willingness of the dyad firms to share information (Cohen and Levinthal, 1990; Dyer and Singh, 1998; Lane and Lubatkin, 1998). Nahapiet and Ghoshal (1998) argued that social capital facilitates knowledge access by affecting conditions necessary for the exchange and combination of existing intellectual resources, whilst Lane and Lubatkin (1998) have pointed out that dyadic learning relationships involve a pattern of interactions that affects the learning of both members of the dyad.

Chinese culture also makes Guanxi play an even more important role in offering knowledge to portfolio companies. In the US, advice provided to CEOs of funded firms can be very direct and may occur in regular interactions (Fried and Hisrich, 1995). However, in China the venture capitalist must deal appropriately with the rather formidable cognitive institution known as *mianzi*—face or respect. Its relative greater importance in a Chinese culture is widely recognized (Bond, 1988), and venture capitalists must advise managers whilst allowing them to maintain face. Rather than giving an ultimatum, for example, ideas are best put forth as suggestions or even posed as questions and are not made in front of a manager's subordinates (Bruton 2003). It is has been argued good Guanxi facilitates understanding and trust of each party, and those venture capitalists who have a good Guanxi with their investees can advise them more directly and frankly.

To summarize the above discussion, despite the institutional difference, previous research on Guanxi and venture capital knowledge transfer all leads to similar conclusion that strong ties between entrepreneurs and venture capitalists facilitate knowledge sharing. Therefore, following Dyer and Singh (1998), Lane and Lubatkin (1998), Zahra et al. (2000a), we argued that Guanxi facilitates the exchange of information and assists in the identification of opportunities for cooperation. Therefore:

Hypothesis 15. The closer the Guanxi between the venture capital investor and the portfolio company after signing a contract, the greater knowledge access for the portfolio company.

Complementarities are a key activator for resource sharing, but Guanxi helps in understanding the values and beliefs of each party better, facilitates interpersonal and cognitive trust, and identifying opportunities for cooperation. Without Guanxi, the investee may not be able to access investor's resource or may only access a limited extend. Cultural features of the Chinese, such as a strong sense of role obligation, favouritism, and inclinations to categorize people into in-group and out-group circles (Farh et al. 1998) may also facilitate better communication and resource sharing between investors and entrepreneurs who know each other better. Thus, we argue that, good Guanxi gives investee preferential access to an investor's resource and Guanxi mediates the influence of complementarities on resource access:

Hypothesis 16. Guanxi mediates the positive relationship between complementarities and resource access.

The existence of complementary knowledge creates a learning opportunity but it

does not yet make the learning happen. According to received theories and empirical research, network/Guanxi is essential for organizational learning (Peng and Luo, 2000; Bresman et al., 1999; Cohen and Levinthal, 1990; Nahapiet and Ghoshal, 1998; Yli-Renko et al., 2001a). While complementarities are likely to create potential for valuable learning opportunities, these opportunities would remain largely unachieved without Guanxi facilitating the knowledge transfer. Therefore, this study suggests that Guanxi will mediate the effect of initial conditions on knowledge access in the venture capital investor-portfolio firm dyad:

Hypothesis 17. Guanxi mediates the positive relationship between complementarities and knowledge access.

# 3.6 Relationship between Value Added and Perceived Information

In this section, a model of the relationship between value-added and the accuracy and adequacy of perceived information is developed. Adding to the previously monitoring model, this model focuses on the idea that besides influence of the formal and informal monitoring mechanisms value-added also influence the result of monitoring—the accuracy and adequacy of perceived information. This model is illustrated in Figure 3-5 and described in the following sections.

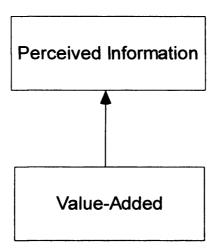


Figure 3-5 Model on relationship between Value-added and perceived information

Some scholars, i.e. Schindele (2002), have argued that there are strong ties between monitoring and valued added and the financier's incentives for advice are in line with entrepreneurial incentives for monitoring. Since the ultimate goal of monitoring is to mitigate the information asymmetry, we argued that the portfolio companies are willing to disclose more detailed and accurate information to venture capital investors when they receive value added from venture capital investors through the investment relationship. Our argument is also in line with Chinese cultural norm—renging (reciprocal favour). The rules of reciprocal favour require the member of network who has received favour or help from others, he/she should return it as soon as the opportunity arises (Hwang 1987). Reciprocal favour is morally binding for Chinese people, and those who do not repay favours are considered to have "no credibility" and they lose face, reputation, and ultimately personal relationships and their peers' trust. The norm of reciprocal favour requires that all members of a group perform favours to help those in need and that all favours be repaid. Therefore, we hypothesized value added is positively related to perceived information:

Hypothesis 18. The greater the valued added received by the portfolio companies, the more accurate and adequate of perceived information received by venture capital firms

# 3.7 Summary

In order to examine the factors influencing monitoring effect and driving the value-added benefits, a model of the monitoring and value added mechanisms and the factors influencing these mechanisms was developed based on previous research. There are five sub models in the model, namely (1) monitoring mechanisms, (2) value-added mechanisms, (3) the role of complementarities in monitoring and value-added mechanisms (4) the role of Guanxi as a facilitator in informal monitoring and value-added (5) the relationship between value-added and perceived information. The summary of the hypotheses is presented in Table 3.1:

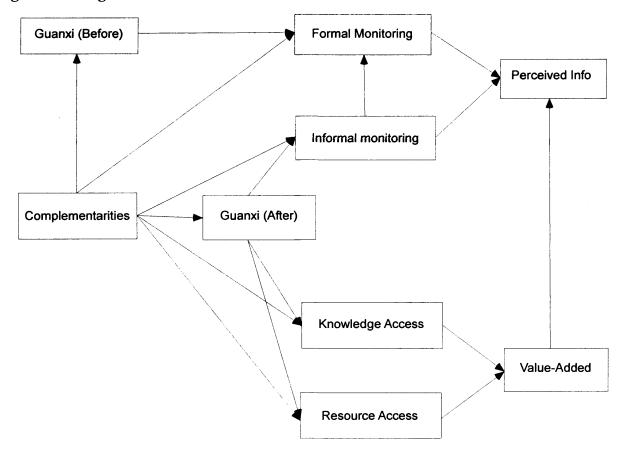
Table 3.1 Summary of the Hypotheses

Table 3.1 Summary of the Trypotheses			
Hypothesis			
Model	Model on Monitoring mechanisms		
H1	Formal monitoring is positively related to perceived information		
H2	Informal monitoring is positively related to perceived information		
Model on Value-added mechanisms			
Н3	Resource access is positively related to value-added		
H4	Knowledge access is positively related to value-added		
Model on the role of complementarities in Monitoring and Value-add			
H5A	Complementarities are positively related to Guanxi before signing contract		
H5B	Complementarities are positively related to Guanxi after signing contract		
Н6	Complementarities are positively related to formal monitoring		
H7	Complementarities are positively related to informal monitoring		
Н8	Complementarities are positively related to resource access		
Н9	Complementarities are positively related to knowledge access		
Model on the Role of Guanxi as a Facilitator in informal monitoring and Value-added			
H10	Guanxi is positively related to formal monitoring		
H11	Guanxi is positively related to informal monitoring		
H12	Guanxi mediates the positive relationship between complementarities and informal monitoring		
H13	Informal monitoring is positively related to formal monitoring		
H14	Guanxi is positively related to resource access		

H15	Guanxi is positively related to knowledge access	
H16	Guanxi mediates the positive relationship between complementarities and resource access	
H17	Guanxi mediates the positive relationship between complementarities and knowledge access	
Model on Relationship between value-added and perceived information mechanism		
H18	8 Value added is positively related to perceived information	

The five sub-models together comprise an integrated model the monitoring and value-added mechanisms and the factors influencing those mechanisms in relationship between venture capital investor and their portfolio companies. Figure 3-6 illustrates the integrated hypothesized model.

Figure 3-6 Integrated model



## CHAPTER 4 RESEARCH METHODOLOGY

#### 4.1 Introduction:

This chapter discusses the methodology used in the present study. First, the sources of primary data and the survey are discussed. Then, the statistical methodology used in the present study is discussed. Thereafter, the operationalization of constructs is discussed. Finally, the chapter discusses the various elements or reliability, validity, and generalizability and how those elements have taken into account in the present study.

# 4.2 Population and Sample

The sample venture capital firms were identified from the latest China Venture Capital Directory maintained by Zero2IPO Venture Capital Research Centre, a commercial consultant company based in Beijing, China. This extensive source has been used in earlier research on China's venture capital (Zeng, 2004) and is widely recognized as the leading source of China's venture capital investment data. The directory currently contains information on 263 venture capital firms which actively invest in mainland China. A questionnaire was sent to the fund managers of all these venture capital firms in July 2006.

# 4.3 Survey

The primary source of data in this research is a mail survey administered to the fund managers of the whole population of the identified venture capital firms. Additional interviews were conducted in Guangzhou and Beijing, China. The survey is described in the following sections.

#### 4.3.1 Questionnaire

The survey instrument used in the present study was a two page questionnaire

with sections covering background information, screening and diligence, valuation, monitoring and value-added provided by the venture capital investor, relationship with these investors, and more specific questions on the relationship with the venture capital investor. In order to identify and eliminate potential problems (Hunt et al., 1982), the questionnaire was pre-tested with several fund managers and researchers. The relevance and clarity of the questions were also checked with several venture capital investors and researchers familiar with the topic area. Answering was encouraged by promising a summary of the results in return. Appendix B shows the final version of the questionnaire.

An important factor in questionnaire design was that data gathered are compatible with statistical software package SAS and SPSS for data processing and analysis. This aspect was kept in mind throughout the questionnaire design process.

## 4.3.2 Mailing Process and Response Pattern

A pervasive problem in studying the venture capital industry is the lack of data (Lerner, 2001). To boost the response rate, there were altogether three mailings administered to the fund manager of the sample firms in the survey of the present study. First, a mailing consisting of a cover letter, a letter from researcher's supervisor (Professor Dylan Jones-Evans) as shown in appendix A, and the two-page questionnaire were sent to 263 venture capital firms in three batches. A week later, reminder emails were sent. Four weeks later, the third and final fax was sent to non-respondents as a reminder.

The total number of firms to which the questionnaires was sent was 263. Of these firms, 27 could not be located or the named recipient was not employed by the company anymore. Therefore, the effective maximum sample was 236

companies. Of these 236 firms, 59 returned the filled questionnaire. This translates to a response rate of 25.0 %. This response rate can be considered acceptable, given that it was requested that the two-page questionnaires were completed by the fund managers. Management time is a critically scarce resource for this group and therefore Gaedeke and Tootelian (1976) forecasted a 20 percent response rate from surveys of top executives.

Most of returned questionnaire were from Beijing, Shanghai and Guangzhou. Illustrating these sample venture firms, the average age of the venture capital firms is 7.78 years, with an average of \$157.6 million dollars funds available for investing in mainland China. The fund managers of these VC firms were likely to be under strong investor pressure to focus on their business rapidly (and not to spend their busy time answering any surveys). Most of the venture capital firms in China is not just focused on technology-based investment but also places much attention on the traditional sector, e.g. dairy products. These investment environments may have had an adverse effect on the willingness of fund managers to participate in this survey research.

Of the 59 returned questionnaires, one company was excluded from the analysis because the respondent had not provided sufficient information on the corporate investor. The final number of ventures included in the analyses is 58.

As the survey was answered by a single key informant, it is important that the respondent is knowledgeable as to the operations of the venture capital firm (John and Reve 1982). The survey was sent primarily to the fund managers of the venture capital firms. In the absence of the contact information of the fund managers, the survey was sent to the managing director. The great majority of the respondents were fund manager of the sample companies.

# 4.3.3 Missing Value Analysis

There were very few missing values in the data (2.29% of all used measurement items). We analyzed the missing values and did not find any significant patterns of missing values. The influence of missing data appeared to be insignificant. Mean substitution was used to replace the missing values. We tested the effect of this and noted that this choice did not influence the results in this study.

## 4.3.4 Analysis of Common Method Variance

As there are no close proxies or external measures available for many of the critical variables examined in the present study (such as informal monitoring from a venture capital investor relationship) we had to rely on the self-reported assessment of fund managers of the sample venture capital firms on these variables. Because of this approach, it is important to ensure that common method variance is not causing the relationships between variables (Avolio et al., 1991; Podsakoff and Organ, 1986). In order to ensure that common method variance does not undermine the results, we used earlier validated measures as much as possible (Spector 1987). We also examined the possibility of common method variance using Harman's single factor test as suggested by Podsakoff and Organ (1986). Inclusion of all the items used in the multi-item scales yielded 9 factors with an eigenvalue of over 1.00. The first factor explained 46% of the variance (see Chapter 4.6.1). Based on this analysis, it appears that common method variance is not a serious threat to the validity of this study.

#### 4.4 Statistical Methods

In order to test the hypotheses developed in the study, the present study employed four main statistical methods. First, confirmatory factor analysis was employed in testing the validity of the constructs. Second, multiple regression analysis was used in testing the paths between constructs. Third, an application of

the multiple regression analysis was used to test the mediation effects. Fourth, structural equation modelling was employed to test simultaneously the paths in the integrated model. These methods, their assumptions, and the interpretation of the results are explained in the following sections.

## 4.4.1 Confirmatory factor analysis

In the present study, factor analysis was used to confirm that the observed measurement items define latent theoretical constructs as expected, on the basis of theoretical grounds. This method, known as confirmatory factor analysis (CFA) is used to test that the number of factors and the loadings of measurement items on them conform to what is expected on the basis of pre-established theory. Measurement items are selected on the basis of prior theory and factor analysis is used to see whether they load as predicted on the expected number of factors. Confirmatory factor analysis thereby complements the use of Cronbach's alpha coefficients in evaluating the reliability and validity of constructs.

Based on an extensive literature review, Guadagnoli and Velicer (1998) concluded that the solutions generated from principal component analysis differ little from those derived from factor analytic techniques. In reality, there are some circumstances for which this statement is untrue. Stevens (1992) summarizes the evidence and concludes that with 30 or more variables and communalities greater than .7 for all variables, different solutions are unlikely; however, with fewer than 20 variables and any low communalities (<.4) differences can occur.

Confirmatory factor analysis assumes that a number of a priori defined factors explain the majority of the covariation among the observed variables. The variance of each observed variable consists of the proportion of variance determined by a linear combination of the common factors and the proportion determined by a

specific component unique to the variable. The coefficients, which define the linear combination of factors for each variable, are called factor loadings. A factor loading can be interpreted as a standardized partial correlation coefficient between the variable and the factor while controlling for the other factors (Schumacker and Lomax, 1996).

Eigenvalues represent the amount of variance accounted for by a factor. They are commonly used as the basis of extracting factors in factor analysis. The common guideline is that any factor with an eigenvalue of less than 1.00 should not be used because such factors explain less variance than a single variable (Hair et al., 1998). In the present study, this eigenvalue criterion was used to confirm that the number of factors that emerge from the data corresponds to the number of factors determined a priori on the basis of theoretical grounds.

Besides confirming the correct number of factors, the factor analysis was used to confirm that the measurement items loaded on correct factors. In confirmatory factor analysis, a common rule of thumb is that only items with factor loadings of .60 or higher on the primary factor and loadings of .40 or lower on any other factor are retained. These guidelines were employed in the present study.

There are two primary alternative methods available for extracting factors: principal component analysis (PCA) and principal factor analysis (PFA). In PCA, factors are based on the total variance (common, specific, and error variance) whereas in PFA factors are based on a reduced correlation matrix excluding the specific and error variance (Hair et al. 1998). PFA uses a PCA strategy but applies it to a correlation matrix in which the diagonal elements are not 1's, as in PCA, but iteratively-derived estimates of the communalities. PCA by far is the most common form of factor analysis. PCA was also used in the present study for

extracting factors.

Factor rotation is an important part of factor analysis and is needed to make the factor solution interpretable. There are various alternative methods for factor rotation of which Varimax rotation is most often used. Being an orthogonal rotation algorithm, Varimax rotation creates a factor solution consisting of factors that are uncorrelated with each other. Varimax rotation aims at finding a factor solution where a variable loads highly on one particular factor and loads as low as possible on the other factors. In the present study, Varimax rotation algorithm was used whenever a factor solution consisted of more than one factor.

## 4.4.2 Multiple linear regression analysis

Multiple regression is used to account for (predict) the variance in an interval dependent, based on linear combinations of interval, dichotomous, or dummy independent variables. Multiple regression can establish that a set of independent variables explains a proportion of the variance in a dependent variable at a significant level (through a significance test of R<sup>2</sup>), and can establish the relative predictive importance of the independent variables (by comparing beta weights). Power terms can be added as independent variables to explore curvilinear effects. Cross-product terms can be added as independent variables to explore interaction effects. One can test the significance of difference of two R<sup>2</sup>'s to determine if adding an independent variable to the model helps significantly. Using hierarchical regression, one can see how most variance in the dependent can be explained by one or a set of new independent variables, over and above that explained by an earlier set. Of course, the estimates (b coefficients and constant) can be used to construct a prediction equation and generate predicted scores on a variable for further analysis.

In the present study, multiple regression analysis was used as the main statistical method to test the hypotheses. The general form of the multiple linear regression equation is  $y_j = b_0 + b_1 x_{1j} + b_2 x_{2j} + ... + b_n x_{nj} + e_j$ , where  $y_j$  represents the values of the dependent variable that is explained in the regression,  $x_{1j} - x_{nj}$  are the observations of the independent variables,  $b_0$  is the constant,  $b_1$ -  $b_n$  are the regression coefficients for  $x_{1j} - x_{nj}$ , and  $e_j$  is the error term representing observed residuals from fitting the regression line to the set of observations.

Of the various regression analysis methods, ordinary least squares regression (OLS) is the most common regression analysis method. In the ordinary least squares regression, the sum of squared residual vertical distances between the data points and associated points in the regression line are minimized. The present study employs OLS regression.

#### Assumptions in Multiple Regression Analysis

Multiple linear regression is based on several assumptions concerning the quality of the data and the nature of the phenomenon analyzed. The most important assumptions are (1) metric data; (2) linearity of the phenomenon; (3) constant variance of the error term; (4) independence of the error terms; (5) normality of the error term distribution; (6) low multicollinearity and (7) sufficient sample size. These assumptions and their implications for the present study are discussed below.

Metric data. The data has to be metric or transformed appropriately (Hair et al., 1998). In this study, the statistical properties of the variables are examined in order to identify any violations. In this study, the categorical variables such as industry sector are included as dummy variables (Hair et al. 1998).

Linear relationships. The relationships between the dependent and independent variables should be linear. The linearity of the relationship between dependent and independent variables represents the degree to which the change in the dependent variable (the regression coefficient) is constant across the range of value for the independent variable. Linearity can be detected using residual plots. Any curvilinear pattern indicates a non-linearity. Non-linearity of a relationship can be overcome using data transformation techniques (Hair et al. 1998). In the present study, data transformations are used when the analyses indicate nonlinear relationships.

Dependent variable normally distributed. The dependent variable should be normally distributed. The normality of the variables can be tested using normal probability plots in which standardized residuals are compared with the normal distribution. Some normality issues can be dealt with by transformations such as logarithmic transformation in the case of lognormal distribution (Hair et al. 1998). In this study, the normality of the dependent variable and non-dummy independent variables were examined using the Normal P-P plot. In the Normal P-P plot, the cumulative proportion for a single numeric variable is plotted against the cumulative proportion expected if the sample were from a normal distribution. If the sample is from a normal distribution, points will cluster around a straight line. In the present study, the variables are transformed to achieve normality when necessary.

Constant variance of the error term. The variance of the error term should be constant. The presence of unequal variance in the error term (heteroscedasticicity) violates the assumptions of OLS regression. Heteroscedasticity can be detected for instance by using the Levane test for homogeneity of variance, which measures the

equality variances for a single pair of variables. In case heteroscedasticity is present, it can be dealt with appropriate transformations, or if the violation can be attributed to a single independent variable, the procedure of weighted least squares can be employed (Hair et al. 1998). An effective method for dealing with heteroscedasticicity is to use the White (1980) correction for heteroscedasticity. In this study, the presence heteroscedasticicity was tested and transformations were employed in order to homogenize the variance when needed.

Independent error terms. The error terms should be independent. The predicted values should not be sequenced by any variable. Possible violations of this assumption can be detected by plotting the residuals against any possible sequencing variable. If the residuals are independent, the pattern should appear random. Violations occur when basic model conditions change but are not included in the model. Data transformations such as first differences in a time series model, or specially formulated indicator variables can be used to deal with this violation. In the present study, several control variables were used in order to take the potential differences in the basic conditions into account.

Low multicollinearity. The independent variables that are included in a model should not be multicollinear. Multicollinearity means that independent variables are highly correlated and makes it difficult to determine the contribution of each independent variable because the impact is mixed. High correlations among the independent variables, 0.90 and above, indicate substantial multicollinearity (Hair et al. 1998:191). However, lack of high correlation values does not ensure a lack of collinearity. Thus, better indicators of multicollinearity are the tolerance value and variance inflation factor (VIF), which tell the degree to which each independent variable is explained by other independent variables. Tolerance is the amount of variability of the selected independent variable not explained by the

other independent variables. Thus, very small tolerance values (and high VIF values) denote high collinearity. A common cut-off threshold is a tolerance value of .10, which corresponds to VIF values above 10 (Hair et al. 1998). In case multicollinearity is detected, it can be dealt with by (1) omitting one or more highly correlated predictor variables and identifying other, better predictor variables; (2) using the model only for prediction and making no attempt to interpret the regression coefficients; (3) using simple correlations between each predictor and dependent variable to understand the predictor-dependent variable relationship; and/or (4) use a more sophisticated method of analysis such as Bayesian regression or regression on principal components to obtain a model that clearly reflects the simple effects of the predictors (Hair et al. 1998). In this study, the existence of potential multicollinearity is examined on the basis of correlation matrices and variance inflation factors.

Sufficient sample size. Sample size has a strong impact on the explanatory power of multiple regression analysis. Hair et al. (1998) have suggested a minimum of 5 times as many observations as there are independent variables in the model to avoid an over fitting of the model and enabling generalizability. However, too large samples may cause the regression analysis to become overly sensitive (Hair et al. 1998). In the present study, the sample size is in line with the above recommendations. Darlington (1997) suggested 50 or more sample for clear and simple factor structure and 100 or more sample would be much preferable for a less clear structure.

#### Interpretation of the Results in Multiple Regressions

The statistical significance of each regression coefficient  $b_j$  is tested with a t-test. The t value indicates how many standard error measures the coefficient is from zero, and the probability value p indicates the significance of the test that  $b_j$  is different from zero. A common threshold value for the regression coefficients to be considered as significant is .05. Unstandardized regression coefficients have a clear interpretation and can be used to build forecasting models. Standardized regression coefficients are needed when comparing the explanatory power of several regression coefficients in the same equation. In the present study standardized coefficients are reported to allow comparison between independent variables.

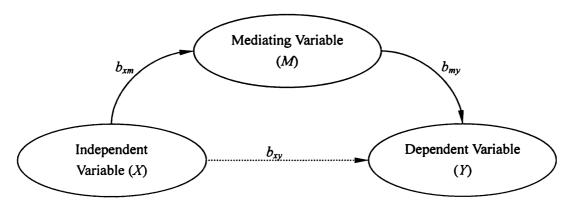
When comparing regression models, the most common standard used is overall predictive fit measured as the coefficient of determination  $(R^2)$ . However, the drawback of this measure is that when adding new explanatory variables, the measure can never decrease. Thus, inclusion of all independent variables would give the maximum  $R^2$ , even if the same level had achieved using fewer variables. In order to take into account the number of explanatory variables, the adjusted  $R^2$  can be used. Adjusted  $R^2$  is also useful in comparing models between different data sets because it compensates for the different sample sizes. In the present study, both adjusted and unadjusted  $R^2$  are reported.

The statistical significance of the overall model is indicated by the F-test of the analysis of variance. The overall model can be considered significant when the significance level of the F-statistic is below .05. In the present study, F-statistics are also reported in the analyses.

# 4.4.3 Testing Mediating Effects

Once a relationship between two variables is established, it is common for researchers to consider the role of other variables in this relationship (Lazarsfeld, 1955). In addition to testing relationships with a single dependent variable and a

number of independent variables, the multiple regression method can be extended to the analysis of paths of relationships (e.g. Aguinis and Pierce 1999, Baron and Kenny 1986, Cohen and Cohen 1975). In this study, multiple regression analysis is used to test mediation effects. A variable may be considered a mediator to the extent to which it carries the influence of a given independent variable to a given dependent variable (Baron and Kenny 1986). Illustration of mediation is presented in Figure 4-1 below.



Direct Effect= $b_{xy}$  Mediated Effect= $b_{xm}+b_{my}$ Total Effect= $b_{xv}+b_{xm}+b_{mv}$ 

Figure 4-1 Illustration of Mediation Effect

If the effect of X on Y is zero when the mediator is included ( $b'_{xy} = 0$ ), there is evidence for mediation (Judd and Kenny, 1981a, 1981b). This would be a full mediation.

If the effect of X on Y is reduced when the mediator is included ( $b'_{xy} < b_{xy}$ ), then the direct effect is said to be partially mediated.

### Steps in Establishing Mediation

Baron and Kenny (1986), the social psychological researchers presented four steps in establishing mediation. This study follows these steps in testing mediation hypotheses. Maula (2001) also used this methodology to test value-added

mechanism in a corporate venture capital investment scenario.

Baron and Kenny (1986) have presented four steps in establishing mediation. This study follows these steps in testing mediation hypotheses. The steps are presented below for variable M mediating the relationship between independent variable X and dependent variable Y as illustrated in Figure 4-1.

Step 1. Show that the independent variable is correlated with the outcome variable ( $b_{XY} > 0$ ). Use Y as the criterion variable in a regression equation and X as a predictor. This step demonstrates that there is an effect that can be mediated.

Step 2. Show that the independent variable is correlated with the mediator  $(b_{XM} > 0)$ . Use M as the criterion variable in the regression equation and X as a predictor. This step essentially involves treating the mediator as if it were an outcome variable.

Step 3. Show that the mediator affects the outcome variable ( $b_{MY} > 0$ ). Use Y as the criterion variable in a regression equation and X and M as predictors (estimate both  $b_{MY}$  and  $b_{XY}$ ' in same the model). It is not sufficient just to correlate the mediator with the outcome; the mediator and the outcome may be correlated because they are both caused by the independent variable X. Thus, the independent variable must be controlled in establishing the effect of the mediator on the outcome.

Step 4. To establish that M completely mediates the  $X \rightarrow Y$  relationship, the effect of X on Y controlling for M should be zero ( $b_{XY}$ ' = 0). The effects in both Steps 3 and 4 are estimated in the same regression equation.

If all four of these steps are met, then the data are consistent with the hypothesis that variable M completely mediates the  $X\rightarrow Y$  relationship. However, if the first three steps are met but Step 4 is not, then partial mediation is indicated. Moreover, Step 1 is not necessarily required for establishing mediation, because a path from the independent variable to the outcome variable is implied if Steps 2 and 3 are met. If  $b_{XY}$ , is opposite in sign to  $b_{XM} * b_{MY}$ , then it could be the case that Step 1 is not met, but there is still mediation. In this case, the mediator acts like a suppressor variable. Therefore, the essential steps in establishing mediation are Steps 2 and 3.

The amount of mediation is defined as the reduction of the effect of the initial independent variable on the dependent variable between the unmediated and mediated model. This difference in coefficients can be shown to equal exactly the product of the effect of X on M times the effect of M on Y ( $b_{XM} * b_{MY} = b_{XY} - b_{XY}$ '). The exact equality holds for multiple regression and structural equation modeling without latent variables, but it holds only approximately for structural equation model with latent variables. The amount of reduction in the effect of X on Y is not equivalent to either the change in variance explained or the change in an inferential statistic such as F or a p value. It is possible for the F from the independent variable to the outcome to decrease dramatically even when the mediator has no effect on the outcome.

#### Test of Mediation

If Step 2 (the test of  $b_{XM} > 0$ ) and Step 3 (the test  $b_{MY} > 0$ ) are met, it follows that there necessarily is a reduction in the effect of X on Y in the mediated model. An indirect and approximate test that  $b_{XM} * b_{MY} = 0$  is to test that both  $b_{XM}$  and  $b_{MY}$  are zero (Steps 2 and 3).

Baron and Kenny (1986) provided a direct test of  $b_{XM}$  \*  $b_{MY}$  which is a modification of a test originally proposed by Sobel (1982). It requires the standard error of  $b_{XM}$  or  $s_{XM}$  (which equals  $b_{XM}/t_{XM}$  where  $t_{XM}$  is the t-test of coefficient  $b_{XM}$ ) and the standard error of  $b_{MY}$  or  $s_{MY}$ . Following Goodman (1960), the standard error of  $b_{XM}$  \*  $b_{MY}$  can be shown to equal

Goodman(I)Test: 
$$S \tan darderror = \sqrt{b_{MY}^2 * s_{XM}^2 + b_{XM}^2 * s_{MY}^2 + s_{XM}^2 * s_{MY}^2}$$

The test of the indirect effect is given by dividing  $b_{XM} * b_{MY}$  by the above standard error and treating the ratio as a Z test (i.e., larger than 1.96 in absolute value is significant at the .05 level).

However, different versions of the above standard error have been published (Baron and Kenny 1986, Goodman 1960, MacKinnon et al. 1995, Sobel 1982). The above formula (Goodman I) is a population formula (Baron and Kenny 1986, Goodman 1960). In the Goodman II version of the test the third term is subtracted for an unbiased estimate of the variance of the mediated effect, which can sometimes have the unfortunate effect of yielding a negative variance estimate. Sobel (1982) presented an approximation of the above formula without the last term. The formulas only differ in the last term and its size is usually trivial in that it depends on sample size squared whereas the other terms depend only on sample size. Baron and Kenny (1986) recommended using the Goodman I version of the Sobel test because it does not make an unnecessary assumption that the product of s<sub>XM</sub> and s<sub>MY</sub> would be negligible small. MacKinnon et al. (1995) analyzed these tests using simulation and concluded that the Sobel test and the Goodman I test performed best in their analysis and converged closely with sample sizes greater than 50. In this dissertation, the first version (Goodman I) of the mediation test is used (Baron and Kenny 1986, Goodman 1960). The formula is

$$Goodman(I) Test : Z_{Value} = \frac{b_{xm}^{2} * b_{my}^{2}}{\sqrt{b_{my}^{2} * \frac{b_{xm}^{2}}{t_{xm}^{2}} + b_{xm}^{2} * \frac{b_{my}^{2}}{t_{my}^{2}} + \frac{b_{xm}^{2}}{t_{xm}^{2}} * \frac{b_{my}^{2}}{t_{my}^{2}}}}$$

## 4.4.4 Structural Equation Modelling

Structural equation modelling is a multivariate method that can be used to examine a set of regression equations simultaneously (Bollen 1989, Hair et al. 1998:584). Structural equation modelling may be used as a more powerful alternative for instance to multiple regression, path analysis, factor analysis, time series analysis, and analysis of covariance. These procedures can be viewed as special cases of structural equation modelling which is an extension of the general linear model.

Structural equation modelling has some advantages compared to multiple regression including for instance more flexible assumptions, use of confirmatory factor analysis to reduce measurement error by having multiple indicators per latent variable, overall testing of the model fit rather than coefficients individually, the ability to test models with multiple dependent variables, the ability to model mediating variables, the ability to model error terms.

Structural equation modelling is normally viewed as a confirmatory rather than exploratory procedure (Byrne 2001:3). It uses goodness-of-fit tests to determine if the pattern of variances and covariances in the data is consistent with the hypothesized structural model specified a priori. It can also be used to test two or more causal models to determine which has the best fit (Loehlin 1987). As structural equation modelling cannot itself draw causal arrows in models or resolve causal ambiguities, theoretical insight and judgment by the researcher is critically important.

#### Interpretation of the Results in Structural Equation Modeling

The fit of a structural equation model is a multidimensional concept and should therefore be examined from a variety of perspectives. The examination of model fit includes the assessment of the parameter estimates and the model as a whole. The procedures used to examine the model fit in the present study are discussed below in more detail.

Parameter estimates. Byrne (2001:75) summarizes three areas of assessment on parameter estimates: (1) the feasibility of the parameter estimates, (2) the appropriateness of standard errors, and (3) the statistical significance of the parameter estimates.

The first step when assessing the model fit on the parameter estimate level is the examination of the feasibility of the parameter estimates. Parameters should have the correct sign and size according to the underlying theory. Clear examples of unreasonable estimates include correlations >1.00, negative variances, and covariance or correlation matrices that are not positively definite (Byrne 2001).

The second step in the determination of the model fit on the parameter estimate level is the assessment of the appropriateness of the standard errors. Standard errors that are either excessively large or small are indicative of poor model fit (Byrne 2001). However, this assessment is subjective because the magnitude of standard errors is dependent on the unit of measurement and the parameter estimates.

The third step in the assessment of the model fit on the parameter estimate level

is the examination of the statistical significance of the parameter estimates. Non-significant parameter estimates, with the exception of error variances, can be considered unimportant for the model. However, it should be noted that sample size influences the significance of the parameters (Byrne 2001).

These three steps were followed in the analyses carried out in the present study.

The model as a whole. When examining the fit of the model as a whole, multiple indices are typically used to determine the model fit. Table 4.1 describes the goodness-of-fit measures used in this study.

Table 4.1 Goodness-of-fit criteria in structural equation modeling used in this study

Criterion	Description	Interpretation
Chi-Square	Calculation of difference between observe and estimated covariance matrices	p>.05 for model to be acceptable; sensitivity to sample size
Normed Chi-Square	Chi-square adjusted for degree of freedom	Recommendation between 1.0 and 2.0
Goodness of fit index(GFI)	Predicted squared residuals compared with obtained residual, not adjusted by degrees of freedom	Range between 0 (not fit) to 1.0 (perfect fit); recommendation above .90
Non-Normed fit index (NNFI)(=Tucker and Lewis's index/TLI)	Proposed model compared with the null model, adjusted by degrees of freedom	Range between 0 (not fit) to 1.0 (perfect fit); recommendation above .90
Comparative fit index (CFI)	Proposed model compared with the null model, adjusted by degrees of freedom	Range between 0 (not fit) to 1.0 (perfect fit); recommendation above .95
Akaike information criterion (AIC)	Compares models with different number of constructs	Value closer to zero indicate better fit and greater parsimony
Parsimony normed fit index (PNFI)	The PRATIO times normed fit index. PRATIO (parsimony ratio) is the ratio of the degrees of freedom in your model to degrees of freedom in the independence (null) model.	When comparing nested models, the model with the lower PNFI is better

One of the commonly used measures of model fit is the chi-square test where the

predicted covariance matrix is tested for statistical difference from the original covariance matrix. If the difference is statistically insignificant, the model fit is considered to be good. Besides the chi-square test, there are many other indices used in the testing of model fit. *Normed chi-square* adjusts the chi-square by the degrees of freedom. Values between 1.0-2.0 are considered to indicate a good fit (Hair et al. 1998).

Goodness of fit index (GFI) is calculated by comparing the predicted squared residuals with the obtained residuals. This measure is for absolute fit, and not adjusted by degrees of freedom. The range of this index is between 0 (no fit) and 1.0 (perfect fit). Models with GFI is above .90 are considered to have a good fit. This index has been argued to be insufficient because, for example, it is overly influenced by sample size (Fan et al. 1999).

Non-normed fit index (NNFI) compares the proposed model with a null model. This index is also called Tucker and Lewis' index (TLI). NNFI is adjusted by degrees of freedom and ranges between 0 (no fit) and 1.0 (perfect fit). Models with NNFI above .90 have traditionally been considered to have a good fit. However, it should be noted that when the sample size is small, the NNFI tends to reject correct models too easily (Hu and Bentler 1999).

Comparative fit index (CFI) compares the proposed model to the null model. This index is also adjusted by the degrees of freedom. Also CFI ranges between 0 (no fit) and 1.0 (perfect fit) Models with CFI above .90 are considered to have a good fit (Bentler 1992). However, the recent research recommends higher cut-off value close to .95 (Hu and Bentler 1999).

Akaike information criterion (AIC) compares models with different number of

constructs. AIC is based on information theory. Values closer to zero indicate better fit and greater parsimony. When comparing different models, the model with the lowest AIC is considered to have the best fit (Akaike 1987).

Parsimony normed fit index (PNFI), is equal to the PRATIO times normed fit index. PRATIO (parsimony ratio) is the ratio of the degrees of freedom in your model to degrees of freedom in the independence (null) model. The PNFI takes into account the number of degrees of freedom used to achieve a level of fit. When comparing nested models, the model with the lower PNFI is better (James et al., 1982).

Model misspecification. Finally, after the assessment of the model on the parameter estimate level and the model as a whole, the potential model misspecification is examined. The residual covariance matrix is the discrepancy between the restricted hypothesized model and the sample covariance matrix. Each residual represents the difference between the observed and hypothesized parameter estimate. Large residuals indicate potential misfit in the model. Because the magnitude of residuals is dependent on the measurement units, standardized residuals are typically used in this analysis. Standardized residuals, being defined as fitted residuals divided by their asymptotical standard errors, are analogous to Z scores (Byrne 2001). Jöreskog and Sorbom (1988) suggested a cut-off value of 2.58 residuals to be considered large. In order to identify signs of potential misspecification, residuals are examined in the present study following the above guideline.

Structural equation model is often used to combine confirmatory factor analysis and path analysis. Various processes have been proposed for doing this (Anderson and Gerbing 1988, Mulaik and Millsap 2000). In the present study, a relatively

small sample size prevents the use of these techniques. Instead, path analysis was carried out using separately validated summated scales employing structural equation modeling.

In line with some other recent studies (e.g. Zahra et al. 2000a), the present study used multiple regression analysis with summated scales as the primary analytical method. However, the multiple regression analyses were supplemented with path analyses carried out using structural equation modeling in order to test all the hypotheses simultaneously and to test that there are no other important paths in the model. Path analysis using structural equation model thereby enables a test of the whole model and thereby adds to the multiple regression analyses. The use of two methods to carry out the analyses increases the robustness of the results and conclusions.

# 4.5 Construct Operationalizations

This section discusses the operationalization of the constructs of the five sub-models tested in this dissertation. The section discusses the selection of the measurement items, inter-item reliability, results of the confirmatory factor analyses and descriptive statistics.

Whenever an objective measure was not available, constructs were operationalized as multi-item scales (Spector, 1992). Whenever possible these constructs and their measurement items were derived from existing research. All frequency/statement-style items were measured on a scale from 1 (never) to 5 (always). Confirmatory factor analysis and Cronbach's alpha tests were used to test the unidimensionality and inter-item reliability of the measures.

The dependent variables in the integrated model are:

- Perceived information
- Value-added
- Formal monitoring
- Informal monitoring
- Resource access
- Knowledge access
- Controls: Venture capital firm age, Venture capital firm size, Ownership
  of venture capital firm, Location of venture capital firm's ultimate head
  office

The independent variables in the integrated model are:

- Complementarities
- Guanxi before signing a contract
- Guanxi after signing a contract
- Controls: Venture capital firm age, Venture capital firm size, Ownership
  of venture capital firm, Location of venture capital firm's ultimate head
  office

#### 4.5.1 Variables in the Model of Monitoring and Value-added

#### **Mechanisms**

There is little research examining the monitoring or value-added activities provided by venture capitalists for technology-based firms in transitional economies and particularly in China. The majority of the previous research on monitoring are based on institutional theory (Peng and Heath, 1996; Brutona and Ahlstrom, 2003) and finds that China's institutional environment creates a number of significant differences from the West in terms of ways of monitoring. One of

the few studies examining the value-added service (White, Gao and Zhang, 2002) compares the different types of venture capital firms (government, corporate, university and foreign-backed) and find that foreign backed venture capital firms provided more value-added service to the investees. However, the starting points for these studies were the general finding in the difference between the West and China or the difference between four types of venture capital firms. The purpose of this study is to create a deeper understanding of the monitoring and value-adding mechanisms and the factors influencing them. Creating this understanding while relying on secondary data would be difficult because of the lack of suitable data and measures for many of the important constructs (Das and Teng, 2000). The research strategy was to rely on primary data collected from key informants, namely the fund managers of venture capital firms.

#### 4.5.1.1 Monitoring

In the model of monitoring mechanisms, the dependent variable is the accuracy and adequacy of the information perceived by venture capital firms. The use of survey-based measures has recently been warranted (Das and Teng, 2000:53). While reliance on dependent variables operationalized using perceptual data may introduce problems, perceptual measures have been argued to be well-suited to the measurement of inter-organizational relationships. Providing empirical support for the reliability of perceptual measures in measuring the value creation provided by venture capitalists, Sapienza (1992), and Sapienza and Gupta (1994) demonstrated high correlation between perceptual value creation measures and venture performance validated by later objective measures and high inter-rater reliability between venture capitalists and entrepreneurs on both sides of the dyads. Similarly, the reliability of perceptual measures has been argued and shown to be good in many of the studies examining analogous situations such as performance of strategic alliances (Bucklin and Sengupta, 1993; Saxton, 1997; Weaver and Dickson, 1998), joint ventures (Geringer and Hebert, 1989, 1991; Lyles and Salk,

1996), and performance in vertical supplier-customer relationships (Anderson and Narus, 1990; Heide and John, 1990; Mohr and Spekman, 1994; Yli-Renko et al., 2001a). The use of perceptual measures in many of the studies has been based on the notion that success is determined, in part, by how well the partnership achieves the performance expectations set by the partners (Anderson and Narus, 1990; Mohr and Spekman, 1994; Saxton, 1997; Weaver and Dickson, 1998).

Following the traditions in research on the performance implications of inter-organizational relationships, we measured the overall accuracy and adequacy information perceived by venture capitalists using a multi-item scales. As the ultimate goal of monitoring is to ease the information asymmetry, we use the information accuracy and sufficiency construct to measure the effect of monitoring requirement demanded by the venture capital investors.

The construct of perceived information was operationalized using ten measurement items. Responses to the ten measurement items were subjected to a principal component analysis using ones as prior communality estimates. The principal axis method was used to extract the factor. Table 4.2 provides the initial eigenvalues table for analysis.

Table 4.2 Initial Eigenvalues

Es store	Initial Eigenvalues				
Factor	Total	% of Variance	Cumulative %		
1	7.43	74.33	74.33		
2	0.80	7.98	82.32		
3	0.38	3.78	86.10		
4	0.33	3.35	89.45		
5	0.27	2.73	92.17		
6	0.24	2.38	94.55		
7	0.19	1.93	96.49		
8	0.17	1.68	98.17		
9	0.11	1.14	99.30		

10	0.07	0.70	100.00

Extraction Method: Principal Component Analysis.

There is only one factor displayed eigenvalues greater than one in table 4.2. The eigenvalue table also shows that the first item account for over 74% of the total variance.

Measurement items and corresponding factor loadings are presented in Table 4.3. All the factor loadings are above .791. Scale reliability was assessed by calculating coefficient alpha (Cronbach, 1951). The Cronbach's alpha inter-item reliability coefficient for this construct is .961 which is pretty high. There is evidence that the items are well measuring a single unidimensional latent construct.

Table 4.3 measurement items and factor loadings for the monitoring construct

Measurement Item	Mean	Std. Deviation	Communality	Loading
Management account	3.621	0.855	0.776	0.881
Balance sheet	3.638	0.912	0.766	0.875
Cash flow	3.828	0.958	0.752	0.867
Decision-making processes	3.897	0.949	0.749	0.866
Product development	3.897	0.810	0.843	0.918
Marketing of product	3.897	0.872	0.695	0.834
Strategy of business	3.759	0.865	0.772	0.879
Patents	3.810	0.868	0.625	0.791
Goodwill	3.603	0.815	0.724	0.851
Training of staff	3.862	0.888	0.731	0.855

Principal Component Analysis. Unrotated

The descriptive statistics of the dependent variable in the model of monitoring mechanisms (factor-based scales) is presented in Table 4.4

Table 4.4 descriptive statistics of the dependent variable in the model of monitoring mechanisms

	N	Minimum	Maximum	Mean	Std. Deviation
Perceived Information	58	2.4	4 9	3 779	0.760
Accuracy and adequacy	20	4. <del>4</del>	4.9	3.119	0.700

#### Constructs Measuring the Monitoring Mechanisms

In the model of monitoring mechanisms, the independent variables are formal and informal monitoring. The control variables are venture age, venture size (total size of funds available to investment in Mainland China), ownership of venture capital firm, and location of venture capital firm. The descriptive statistics of the independent variables in the model of monitoring mechanisms are presented in Table 4.5.

Table 4.5 Descriptive Statistics of the independent variables in the model of monitoring mechanism

	Mean	Median	Std. Deviation	Minimum	Maximum	N
Formal Monitoring	3.417772	3.461538	0.574215	2.384615	4.538462	58
Informal Monitoring	4.031034	4	0.410052	3.2	5	58
Venture age	7.781818	7	3.690282	2	21	55
Size (logarithm)	1.787719	1.69897	0.609519	0.778151	3.041393	53

The confirmatory factor analysis was conducted simultaneously for the two monitoring mechanisms. The factor analysis identified the number of factors above one is two. Table 4.6 shows that the cumulative percent of variance accounted for by factor 1 and 2 is over 74.67%.

Table 4.6 Initial Eigenvalues

Factor	Initial Eigenvalues				
	Total	% of Variance	Cumulative %		
1	11.4007	63.3371	63.3371		
2	2.0396	11.3314	74.6684		
3	0.7658	4.2546	78.9230		
4	0.7304	4.0576	82.9806		
5	0.5709	3.1719	86.1526		
6	0.5164	2.8687	89.0212		
7	0.3871	2.1504	91.1717		
8	0.3485	1.9359	93.1076		

9	0.2749	1.5273	94.6349
10	0.2575	1.4305	96.0654
11	0.1763	0.9795	97.0449
12	0.1616	0.8977	97.9427
13	0.1151	0.6395	98.5822
14	0.0842	0.4680	99.0502
15	0.0653	0.3630	99.4132
16	0.0456	0.2535	99.6667
17	0.0374	0.2080	99.8747
18	0.0226	0.1253	100

Extraction Method: Principal Component Analysis.

The principal factor method was used to extract the factors, and this was followed by a promax (oblique) rotation. In interpreting the rotated factor loading, an item was said to load on a given factor if the factor loading was .40 or greater for that factor, and was less than .40 for the other. Using these criteria five items were confirmed to load on the first factor, which was previously labelled the Informal monitoring factor. Thirteen items also loaded on the second factor, which was labelled the formal monitoring factor. Measurement items and corresponding factor loadings and factor structure are presented in the Table 4.7.

Table 4.7 Rotated factor pattern matrix and Factor structure matrix

	Factor	Loading	Factor Structure		
Measurement Items	Formal Monitoring	Informal Monitoring	Formal Monitoring	Informal Monitoring	
Formal Monitoring Measurement Items	3				
Restrictions on changes in ownership	0.6187*	0.2629	0.6719*	-0.0237	
Restrictions on mergers & acquisition	0.8783*	0.2272	0.8919*	-0.1659	
No capital expenditure beyond certain limits without approval	0.8881*	0.2022	0.8902*	-0.1927	
Restrictions on asset disposals	0.8782*	0.1050	0.8401*	-0.2766	
Restrictions on additional borrowings	0.8375*	0.2787	0.8767* -	-0.1019	
Restrictions on top manager's appointment	0.8808*	0.2101	0.8869*	-0.1824	
Restrictions on director management's remuneration	0.8351*	0.1987	0.8407*	-0.1735	

Audited annual accounts	0.8802*	0.3041	0.9262*	-0.0971
Requirement of certain accounting policies	0.8846*	0.3211	0.9374*	-0.0835
Requirement to use a particular auditing firm	0.8519*	0.2829	0.8916*	-0.1043
Requirement for direct access to investee's accounting system	0.8680*	0.2476	0.8912*	-0.1431
Requirement for monthly management accounts	0.8824*	0.3038	0.9280*	-0.0983
Requirement for evaluation of monthly performance	0.8364*	0.2779	0.8754*	-0.1022
Informal Monitoring Measurement Items				
VCs has seat on board at the investee company	0.2382	0.7944*	0.5521*	0.6189*
VCs has observer seat on board at the investee company	0.0409	0.7942*	0.3733	0.7022*
VCs membership of investee's audit committee	0.2896	0.6631*	0.5431*	0.4782*
Frequency of full board meetings	0.2395	0.7698*	0.5428*	0.5961*
Regular meetings with entrepreneur	0.3475	0.7630*	0.6378*	0.5442*

Extraction Method: Principal Component Analysis. Rotation Method: Varimax with Kaiser Normalization. Value greater than 0.4 or less than -0.4 have been flagged by an '\*'

#### Formal Monitoring Mechanism

Formal monitoring mechanisms refers to requirements for the provision of detailed and regular information and restriction on management's actions encoded in the contract and enterprise's Articles of Association/Corporate Charter (Purthi, Wright and Lockett, 2003). The formal monitoring mechanism construct was defined using thirteen measurement items. The items were adopted from Grossman and Hart (1986) and Hart (1995) and Purthi, Wright and Lockett (2003) and modified slightly to fit the context of the present study.

The formal monitoring measurement items and corresponding factor

loadings/structure are presented in the Table 4.7. All items loaded on the correct factor and had factor loadings .62 or higher, suggesting a good convergent validity. The Cronbach's alpha inter-item reliability coefficient for this construct is .976, indicating the thirteen measurement items measure the single unidimensional latent construct well.

#### Informal Monitoring Mechanism

In contrast to formal monitoring mechanisms, which refer to requirements encoded in the contract and enterprise's Articles of Association/Corporate Charter, informal mechanisms refers to all the monitoring activities that are not clearly codified in a formal contract, such as residual rights of control that are bestowed through ownership and monitoring through personal interactions (Grossman and Hart, 1986; Hart, 1995). Informal mechanisms mainly derive from board representation and regular meeting between the venture capitalist and the entrepreneur (Mitchell, Reid and Terry, 1995).

The informal monitoring mechanism construct was defined using five indicators. As before, the items were adopted from Mitchell, Reid and Terry (1995), Hart (1995) and Purthi, Wright and Lockett (2003) and modified slightly to fit the context of the present study. The five informal monitoring measurement items and corresponding factor loadings/structure are presented in the Table 4.7. All items loaded on the factor with factor loadings higher than .66, suggesting a good convergent validity. The Cronbach's alpha inter-item reliability coefficient for this construct is .85, suggesting good reliability for this construct.

#### 4.5.1.2 Value-added

We measured the overall efficacy of value-added offered by venture capitalists

using a multi item scales measuring the value-added support provided by the venture capital investors. The construct was operationalized using three measurement items. The items were adopted from Maula (2003) and modified slightly to fit the context of the present study. Responses to the three measurement items were subjected to a principal component analysis using ones as prior communality estimates. The principal axis method was used to extract the factor. Table 4.8 provides the initial eigenvalues table for analysis.

Table 4.8 Initial Eigenvalues

Footon	Initial Eigenvalues				
Factor	Total	% of Variance	Cumulative %		
1	2.526	84.191	84.191		
2	0.270	8.990	93.180		
3	0.205	6.820	100		

Extraction Method: Principal Component Analysis.

There is only the first factor displayed eigenvalues greater than one in table 4.8. The eigenvalue table also shows that the first factor account for over 84% of the total variance.

Measurement items and corresponding factor loadings are presented in Table 4.9. All the factor loadings are above .908. The Cronbach's alpha inter-item reliability coefficient for this construct is .905. This coefficient exceeds the minimum value of .70 recommended by Nunnally (1978). The high reliability coefficient is suggesting a good reliability for this construct.

Table 4.9 measurement items and factor loadings for the value-added construct

Measurement Item	Communality	Loading
Our value-added support has been critical for our investee's success	.865	.930
Our value-added support is extremely valuable for our investee.	.825	.908
Our investee are very happy about our value-added support	.836	.914

Principal Component Analysis. Unrotated

The descriptive statistics of the dependent variable in the model of value added mechanisms (factor-based scales) is presented in Table 4.10.

Table 4.10 Descriptive statistics of the dependent variable in the model of monitoring mechanisms

	Mean	Median	Std. Deviation	Minimum	Maximum	N
VC value-added provision	3.7931	3.6667	0.8534	2.3333	5.0000	58

#### Constructs Measuring the Value-added Mechanisms

In the model of value-added mechanisms, the independent variables are knowledge access and resource access. The control variables are venture age, venture size (total size of funds available to investment in Mainland China), ownership of venture capital firm, and location of venture capital firm. The descriptive statistics of the independent variables in the model of monitoring mechanisms are presented in Table 4.11.

Table 4.11 Descriptive Statistics of the independent variables in the model of monitoring mechanism

	Mean	Median	Std. Deviation	Minimum	Maximum	N
Knowledge access	3.9808	3.6667	0.6051	3	5	58
Resource Access	1.5345	1.0000	1.0796	1	5	58
Venture age	7.781818	7	3.690282	2	21	55
Size (logarithm)	1.787719	1.69897	0.609519	0.778151	3.041393	53

The confirmatory factor analysis was conducted simultaneously for the two value-added mechanisms. The factor analysis identified the number of factors above one is two. Table 4.12 shows that the cumulative percent of variance accounted for by factor 1 and 2 is 74.41%.

Table 4.12 Initial Eigenvalues

Factor	Initial Eigenvalues				
Factor	Total	% of Variance	Cumulative %		
1	5.9227	45.5595	45.5595		
2	3.7510	28.8536	74.4132		
3	0.8334	6.4106	80.8238		
4	0.6862	5.2781	86.1020		
5	0.4194	3.2258	89.3278		
6	0.3346	2.5740	91.9018		
7	0.3203	2.4636	94.3654		
8	0.2745	2.1116	96.4770		
9	0.1895	1.4576	97.9346		
10	0.1220	0.9381	98.8727		
11	0.0817	0.6287	99.5014		
12	0.0405	0.3113	99.8128		
13	0.0243	0.1872	100		

Extraction Method: Principal Component Analysis.

The principal factor method was used to extract the factors, and this was followed by a promax (oblique) rotation. In interpreting the rotated factor loading, an item was said to load on a given factor if the factor loading was .40 or greater for that factor, and was less than .40 for the other. Using these criteria nine items were confirmed to load on the first factor, which was previously labelled the knowledge access factor. Four items also loaded on the second factor, which was labelled the resource access factor. Measurement items and corresponding factor loadings and factor structure are presented in the Table 4.13.

Table 4.13 Rotated factor pattern matrix and Factor structure matrix

	Factor	Loading	Factor Structure	
Measurement Items	Knowledge Access	Resource Access	Knowledge Access	Resource Access
Knowledge Access Measurement Items				
Managerial knowledge	0.7152*	0.0197	0.7104*	-0.0853
Marketing knowledge	0.7994*	-0.0532	0.7830*	-0.1698
Strategic knowledge	0.8686*	-0.0671	0.8494*	-0.1936
Accounting knowledge	0.6955*	0.0422	0.6942*	-0.0602

Market research on investee's products	0.7979*	0.0739	0.8001*	-0.0438
Global competition Information	0.8253*	-0.0149	0.8142*	-0.1357
Local competition Information	0.8532*	-0.0289	0.8398*	-0.1536
Information/knowledge on customer needs & trends	0.8750*	0.0823	0.8776*	-0.0468
Customer list	0.8161*	0.2052	0.8373*	0.0834
Resource Access Measurement Items				
Production facilities	0.0715	0.9636*	0.2120	0.9427*
Technology	0.0028	0.9725*	0.1453	0.9616*
Research & Development	0.0667	0.9388*	0.2035	0.9189*
Distribution Channel	-0.0240	0.9885*	0.1211	0.9813*

Extraction Method: Principal Component Analysis. Rotation Method: Varimax with Kaiser Normalization. Value greater than 0.4 or less than -0.4 have been flagged by an '\*'

#### Resource Access

Resource access refers to the concrete resources the investee company has acquired or got access to through the investment relationship (Maula, 2001). Resource access can be further divided into resources related to production and technology and resources related to marketing and distribution of the products.

The measurement items for resource access included production facilities, technology, R&D and as distribution channels. These items were adopted from Maula (2001) and modified slightly to fit the context of the present study. The measurement items and factor loadings are presented in Table 4.13. All items loaded on the factor with factor loadings higher than .94 suggesting a good convergent validity. The Cronbach's alpha inter-item reliability coefficient for this construct is .976, indicating the four measurement items measure the single unidimensional latent construct well.

#### Knowledge Access

In contrast to resource acquisition which refers to accessing concrete resources of the investor through the investor relationship, knowledge access refers to the learning benefits realized in the investor relationship. Start-up companies may learn from their investor about markets, for instance, and customer needs, competition, and technological issues.

The knowledge access construct was defined using nine indicators. The items were adopted from Yli-Renko et al. (2001a) and Kale et al. (2000) and modified slightly to fit the context of the present study. The knowledge access construct is in line with Huber's (1991:97) 'grafting' process of organizational learning. The measures of the knowledge access construct cover access to knowledge on market trends, customer needs, and competition, etc.

The measurement items and factor loadings are presented in Table 4.13. All items loaded on the correct factor with factor loadings higher than .70, suggesting a good convergent validity. The Cronbach's alpha inter-item reliability coefficient for this construct is .928, providing additional evidence of construct validity.

## 4.5.1.3 The integrated Monitoring and Value-added Model

In the integrated monitoring and value-added model, the independent variables are complementarities and Guanxi (before and after signing a contract). The control variables are venture age, venture size (total size of funds available to investment in Mainland China), ownership of venture capital firm, and location of venture capital firm. The descriptive statistics of the independent variables in the monitoring and value-added model are presented in Table 4.14.

Table 4.14 Descriptive Statistics of the independent variables in the model of monitoring mechanism

	Mean	Median	Std. Deviation	Minimum	Maximum	N
Complementarities	3.7413	3.6	0.6201	2.6	5	52

Guanxi (Pre-Contract)	3.8491	4	0.5276	2.5	5.25	52
Guanxi (Post-Contract)	4.4137	4.5	0.8077	2.75	6	52
Venture age	7.94	7	3.870	2	21	49
Size (logarithm)	1.8559	1.7853	.60833	.78	3.04	47

#### **Complementarities**

Literature espousing the resource-based view stresses the strategic importance of exploiting complementarities in resources and capabilities. In addition to resources and capabilities, complementarities can also stem from the product or service offerings of two companies (Amit and Zott 2001, Brandenburger and Nalebuff 1996). Amit and Zott (2001) argued that complementarities are present whenever having a bundle of goods together provides more value than the total value of having each of the goods separately. Similarly, Brandenburger and Nalebuff (1996) stated that, "a player is your complementor if customers value your product more when they also have the other player's product than when they have your product alone" (1996:18). Complementors are players from whom customers buy complementary products or to whom suppliers sell complementary resources (Brandenburger and Nalebuff 1995). As an example, hardware and software companies are classic complementors. Faster hardware increases users' willingness to pay for more powerful software. More powerful software, such as the latest Microsoft Office, increases the users' willingness to pay for faster hardware (Brandenburger and Nalebuff 1995). In this research, complementarities are examined both in resources and capabilities as well as in the products and services offered to customers.

In order to capture the wide range of complementarities, the construct was defined using five indicators covering complementarities both in resources and/or capabilities and in products and/or services. Only one factor over 1.0 emerged in the factor analysis indicating good construct validity. The factor loadings were all

above .78 for this construct. The measurement items and factor loadings of this construct are presented in Table 4.15. The Cronbach's alpha inter-item reliability coefficient for this construct is .887.

Table 4.15 measurement items and factor loadings for the complementarities construct

Measurement Item	Loading
Our resource/knowledge facilitates the use of the investee's products/services	0.7782
Our resource/knowledge completes a solution set that the investee's customers are demanding	0.7952
Our resource/knowledge increases the demand for our investee's products/service	0.8842
Our resource/knowledge is highly complementary with the resource/knowledge of our investee's	0.8932
We have superior capabilities/skills in some areas compare to our investee	0.8388

Extraction Method: Principal Component Analysis. Unrotated

#### Guanxi

The idea of social networks and networking in the Chinese context captures the indigenous social phenomenon called Guanxi (King, 1991; Luo, 2000; Tsui and Farh, 1997). Guanxi is ubiquitous and comes in many varieties. In this present research, a distinction was made between Guanxi before signing a contract and Guanxi after signing a contract. We argued that the relationship in these two periods is substantially different because two independent companies legally and officially form an alliance after signing a contract.

We argued that the better Guanxi between investor and investee before signing a contract, the more likely the portfolio companies to accept more rigorous restrictions. In order to tackle this research question, it is essential to measure the Guanxi between entrepreneur and venture capitalists before signing a contract. The measurement items and factor loadings of this construct are presented in Table 4.16. Only one factor over 1.0 emerged in the factor analysis indicating good

construct validity. The factor loadings were all above .74 for this construct. The Cronbach's alpha inter-item reliability coefficient for this construct is .828.

Table 4.16 measurement items and factor loadings for the pre-contract Guanxi construct

Measurement Item	Loading
How often are you in contact with your investees at working before signing a contract	0.7433
How often do you meet your Investees after work before signing a contract	0.8178
To what extend do you trust your investees before signing a contract	0.8693
To what extend do you know your investees' senior manager on a personal level before signing a contract	0.8471

Extraction Method: Principal Component Analysis. Unrotated

The first two items (frequency of interaction both formally and informally) were adopted from Lee and Dawes (2005). The two other items (trust and knowledge of investee's people on personal level) have earlier been used by Ganesan (1994), Chen and Peng (2008), Tsai and Ghoshal (1998) and Yli-Renko et al. (2001a) in measuring social interaction in organizational relationships.

Similarly, in informal monitoring mechanism model, Guanxi after signing a contract was defined using four indicators measuring various facets of the social interaction between the venture and the venture capital investor. The measurement items and factor loadings of this construct are presented in Table 4.17. The factor loadings were all above .85 in this construct. The Cronbach's alpha inter-item reliability coefficient for this construct is .868.

Table 4.17 measurement items and factor loadings for the post-contract Guanxi construct

Measurement Item	Loading
How often are you in contact with your investees at working after signing a contract	0.8537
How often do you meet your Investees after work after signing a contract	0.8554
To what extent do you trust your investees after signing a contract	0.8710
To what extent do you know your investees' senior manager on a personal level after	0.8636

#### 4.5.1.4 Control Variables

Firm age was measured in years since founding on the basis of information provided by the respondents. Firm size was measured as the total size of funds available to investment in Mainland China at the end of 2006 according to the information provided by the respondents. The logarithm of the amount of available funds was used in the modelling. Ownership and location of venture capital firm effects were controlled in the multiple regression analyses by including dummy variables in the analyses.

# 4.6 Reliability and Validity Analysis

In the dissertation, a considerable amount of attention has been given for ensuring the reliability and validity of the results. The hypotheses have been developed based on received theories. Related earlier research has been used when developing the constructs and measurement items. Most reliable available data sources have been used, and the primary data collected in this research has been validated through external validation the measures. Statistical methods have been carefully selected and employed after ensuring fulfilment of the assumptions. Finally, results and conclusions have been carefully analyzed to ensure their feasibility. In the following section, the various elements of reliability and validity are reviewed in more detail (Carmines and Zeller 1979, Litwin 1995, Nunnally 1978, Venkatraman and Grant 1986). A summary of the elements is presented in Table 4.18. In the following sections, the process by which each of these elements has been taken into account in the research is discussed.

Table 4.18 Elements of reliability, validity, and generalizability

Reliability	Reliability of data sources
	Reliability of measures
Validity	Face validity: construct conforms to common understanding of the concept

- Content validity: construct covers all relevant facts of the concept
- Construct validity: construct theoretically reflects the phenomenon under study
  - Convergent validity: different measures of the same construct are correlated
  - o Discriminant validity: constructs of the study are conceptually distinct
- Criterion-related validity: results are in consonance with theory and previous results
  - Concurrent validity: measure is associated with previous validated measure
  - Predictive validity: measure predicts another measure as predicted in theory

Generalizability

- Representativeness
- Generalizability to other contexts

### 4.6.1 Reliability

Reliability refers to the extent the results of the measurement can be replicated. Reliable measurement values are close to their "true" values with little measurement error. In this dissertation, several methods were used to ensure the reliability. Two dimensions of reliability are explicitly discussed in the next section (1) reliability of the empirical data, and (2) reliability of the constructs.

#### Reliability of the Empirical Data

Reliability of the empirical data refers to the extent how reproducible the measurement is (Litwin 1995:6). The analyses in the present study are primarily based on primary data collected from the fund managers of venture capital firms because of the lack available secondary data covering the measures of interest of this study. Several steps were taken to ensure the reliability of the single-respondent, self-reported data.

First, in order to maximize the reliability of the data collected by survey, the surveys were administered to key informants (John and Reve, 1982). In this study, there are the fund managers of the venture capital firms who can be considered to be knowledgeable of investment relationships of their investees. In the venture capital industry, the fund manager has typically the closest working relationship with their portfolio companies. No other person in venture capital firms can be expected to be equally knowledgeable of the particular investee relationships and their portfolio companies' performance.

Second, the questionnaire instrument was carefully designed with several rounds of revisions. The questionnaire was tested with several VCs and researchers familiar with the research questions (Fowler 1993:100-102, Spector 1992). Several interviews and the pre-testing of the questionnaire gave confidence to expect that the respondents would not have problems understanding the questions and that they would be knowledgeable about the issues covered by the questionnaire.

Third, the quality of the data appeared to be good. There were very few missing values in the data (only 2.78% of the measurement items missed in the dissertation present). The influence of missing values appeared to be insignificant.

#### Reliability of the Constructs

Reliability of the constructs refers to the extent the measurement of the constructs can be considered as reliable. Multi-item scales were used to measure all the constructs (Spector 1992). Two main methods were used to examine the reliability of the measurement of the constructs: (1) inter-item reliability of the constructs and (2) test-retest reliability of the constructs.

Inter-item reliability of the constructs refers to the extent measurement items in multi-item scales are correlated with each other. It reflects the degree to which the items represent a common latent unobserved construct. The inter-item reliabilities of the multi-item constructs were tested using the Cronbach's alpha measure. These measures were .872 or more for all constructs in the analysis. The common threshold value for Cronbach's alpha is .70 (Nunnally 1978). Therefore, all the multi-item constructs appear on the basis of this analysis to be highly reliable and have high degree of internal consistency (Thorndike, 1996). The results of the confirmatory factor analyses and Cronbach's alphas of the constructs were reported in section 4.5. The constructs are summarized in Table 4.19.

Table 4.19 Summery of the constructs

	Number of Measurement items	Cronbach's Alpha	N
Perceived Information Accuracy and adequacy	10	.961	52
Formal Monitoring	13	.976	52
Informal Monitoring	5	.850	52
VC value-added provision	3	.905	52
Knowledge access	9	.928	52
Resource Access	4	.976	52
Complementarities	5	.887	52
Guanxi (Pre-Contract)	4	.828	52
Guanxi (Post-Contract)	4	.968	52
Venture age (Years)	1		55
Size (Funds)	1		53

# 4.6.2 Validity

Validity refers to the extent a measurement instrument does what it is intended to do (Nunnally 1978:86). In the present study, previously validated measures have been used when possible in order to improve the validity of the study. In the following, the validity of the constructs is discussed in detail divided into four dimensions: face validity, content validity, construct validity, and criterion related

validity (Carmines and Zeller 1979, Litwin 1995, Nunnally 1978).

#### **Face Validity**

Face validity refers to the extent a construct conforms to the common understanding of the related concept (Anastasi, 1988), and was ensured in several ways. First, an extensive review of the literature was carried out in order to understand the relevant concepts both in theory and in practice. Second, the constructs and measurement items were developed on the basis of previous research as far as was possible. Third, the questionnaire was developed and pre-tested with venture capitalists in the target group academics with experience in the relevant fields of research. The measures are in line with common understanding of the concepts and previous literature. Therefore, the constructs should have good face validity.

#### **Content Validity**

Content validity refers to the extent "to which an empirical measurement reflects a specific domain of content" (Carmines and Zeller, 1979:20; Venkatraman and Grant, 1986). Construct should cover all relevant facets of the concept. In this study, several methods were used to ensure and test content validity. First, extensive literature reviews were carried out in order to understand the phenomena and to identify the most important facets of the constructs. The constructs were developed based on previous research and discussions with entrepreneurs and investors. Second, all the constructs were operationalized using multiple measurement items in order to improve content validity. Content validity was kept in mind when developing the constructs and items measuring the constructs. Third, the questionnaires were also pre-tested with several VCs and researchers familiar

with the research questions. The content validity and the comprehensiveness of the measurement items in measuring the constructs are discussed in more detail in the section discussing the construct operationalization.

#### **Construct Validity**

Construct validity refers to the extent to which an operationalization measures the concept it is supposed to measure (Bagozzi et al., 1991). Construct validity can be assessed employing confirmatory factor analysis (Bagozzi et al., 1991; Spector, 1992). In this study, confirmatory factor analysis was employed to confirm the unidimensionality of the multi-item constructs. Confirmatory factor analysis indicated that only one factor was represented in each set of items measuring a construct and that items measuring different constructs did not load on a common factor. In a more in-depth analysis, construct validity can be divided in two dimensions that are tested separately: (1) convergent validity and (2) discriminant validity.

Convergent validity is the degree to which multiple attempts to measure the same concept are in agreement (Bagozzi et al., 1991; Venkatraman and Grant, 1986). Two or more measures of the same concept should covary highly if they are valid measures of the concept (Bagozzi et al., 1991). In this study, several methods were used to ensure and test convergent validity. First of all, earlier validated constructs and measurement items were used whenever possible. Second, new constructs and measurement items were developed on the basis of theory and earlier related research. Third, measurement item level correlation matrices were examined in order to identify potentially low correlations among measurement items belonging to the same constructs. Within factor measurement item correlations were found to be high, with 99% of the within factor inter-item

correlations above .50, and all of them exceeding the recommended cut-off value of .30 (Hair et al., 1998:118). Fourth, confirmatory factor analysis was carried out. All the remaining measurement items load .66 or higher on their primary factor, clearly exceeding the common threshold value of .50 (Hair et al., 1998:111) and indicating a high degree of internal consistency (Thorndike, 1996).

Discriminant validity is the degree to which measures of different constructs are distinct (Bagozzi et al., 1991; Venkatraman and Grant, 1986). If two or more concepts are unique, then valid measures of each should not correlate too highly (Bagozzi et al., 1991). In this study, several methods were used to ensure and test discriminant validity. First, previous validated constructs and measurement items were used whenever possible. Second, new constructs and measurement items were developed based on theory and earlier related research. Third, measurement item level correlation matrices were examined in order to identify potentially high correlations among measurement items belonging to different constructs. Inter-factor measurement item correlations were found to be low, with 96% of the inter-factor correlations below .70, and all of them below the recommended cut-off value of .85 (Dijkstra, et al., 1998).

Furthermore, in order to ensure common method variance (Avolio et al., 1991), we also examined the possibility of common method variance using Harman's single factor test as suggested by Podsakoff and Organ (1986) and Straub (1989). In this procedure, all of items used in the multi-item scales are entered into a factor analysis. Following this, the results of the unrotated factor solution are examined to determine the number of factors that are necessary to account for the variance in the variables. All 57 items yielded 9 factors using the eigenvalue-one criterion combined interpretability criteria (Hatcher, 1994: P22-27). The first factor explained 59% of the variance and the cumulative percent of variance accounted

for by first 9 factors is 82.8%. Based on this analysis, it appears that common method variance is not a serious threat to the validity of this study.

#### **Criterion-Related Validity**

Criterion-related validity refers to the extent results are in consonance with theory and previous results. It is used to demonstrate the accuracy of a measure or procedure by comparing it with another measure or procedure which has been demonstrated to be valid. Criterion-related validity can be divided in two dimensions: (1) concurrent validity, and (2) predictive validity. Concurrent validity refers to the extent the measure is associated with previously validated measures (Litwin, 1995:37). There are some earlier validated measures in the study that can be used to determine the concurrent validity. In the measure of Guanxi, two of the measures had been validated by Yli-Renko et al. (2001a) and Tsai and Ghoshal (1998). These measures correlated significantly in the present study, indicating concurrent validity. Similarly, measures of knowledge access were adopted from previously validated constructs and correlated significantly in the present study providing further evidence of the concurrent validity.

Predictive validity refers to the extent the measure predicts another measure as predicted in theory (Hough, 1998). Predictive validity is demonstrated in the results of the tests of the hypotheses. Results on the hypothesis testing are discussed in the next chapter.

#### 4.6.3 Generalizability

Generalizability refers to the extent the results of the study represent the whole population (representativeness) and he extent the results can be generalized to other contexts. The representativeness and the generalizability of the study to other

contexts are discussed in detail in chapter 6.4 'limitations.'

## 4.6.4 Structural Equation Modelling (SEM) Method

Finally, confirmatory factor analysis within structural equation modelling has been used to assess reliability and validity. The results of the confirmatory factor analyses on the measurement model (first stage of the two-stage modelling procedure) showed the measurement model performed well: standardized factor loadings ranged from 0.52 to 0.99 exceeding clearly the recommended minimum of 0.40 (Ford et al., 1986). The construct reliabilities ranged from 0.872 to 0.976, exceeding the recommended minimum of 0.70. The average variances extracted (AVE) ranged from 0.58 to 0.76, exceeding the recommended minimum of 0.50 (Fornell and Larcker, 1981). Thus, all of the constructs demonstrated good internal consistency and reliability. Discriminant validity of the constructs was evaluated based on the measurement model. Constructs demonstrate discriminant validity when the variance extracted for each is higher than the squared correlation between the constructs (Fornell and Larcker, 1981). We examined each pair of constructs in our measurement model and found that all demonstrate discriminant validity. Convergent validity is also evident from high intra-factor correlations between measurement items (five out of seven intra-factor correlations exceeded 0.50; the remaining two exceeded 0.40). The overall fit of the measurement model is also good. The goodness-of-fit index, non-normed fit index and comparative fit indices are each over the recommended threshold limit of 0.90. The chi-square statistic is also between 1.0 - 2.0 (Hair et al., 1995). Thus, the results indicate that all of the constructs are adequate for use in the second stage.

# **CHAPTER 5 RESEARCH RESULTS**

This chapter presents the empirical results from the analyses. First, descriptive analyses of the sample companies are reported. The objective is to create a clear picture of the venture capital firms included in the analyses. Second, results from the statistical analyses are presented. The analyses are presented in three groups according to the models developed in Chapter 3: (1) model on monitoring mechanisms, (2) model on value-added mechanisms, and (3) model on the role of complementarities and Guanxi in monitoring and value-added. For each set of hypotheses, the correlation structure is first analyzed followed by a multiple regression analysis and mediation tests. Thereafter, an integrated model is tested using structural equation modelling.

# 5.1 Descriptive Analysis

The descriptive analysis is based on the survey and database variables using nonmissing values. The purpose of the descriptive analysis is to give an overview of the sample firms. In this section, characteristics discussed include firm age, the total size of funds available to investment in Mainland China, location where respondent based, ownership of the organization, respondent's industry preference, and respondent's education background and work experience.

## 5.1.1 Description of the Sample Firms

#### Age of the Sample Firms

The age of the sample firms refers to number of total years venture capital firm operated in mainland China at the time of the survey in the end of year 2006. The mean age of the sample companies is 7.78 years. More than 80% of the sample VC

firms were younger than 10 years old (Table 5.1). Particularly, more than 60% of the sample VC firms were set up in 1999, 2000, and 2001. The location of the sample venture capital ultimate head office was used as the indicator for the determination of cross-border (foreign) venture capital firm and domestic venture capital firm. Sample data shows the increase number of venture capital firms after 1996 is mainly driven by domestic venture capital firms. 40 out of 43 sample domestic venture capital firms (93%) were launched after 1996. In contrast, only 5 out of 12 foreign VC firms (42%) were established at the same period.

Table 5.1 Age of sample firms

Year of			Nonmissing	Cumulativ	Location of ultima	te head office
funded	Frequency	Percent	Percent	e Percent	(Frequency)	
Tullueu			rercent	e Percent	In China	Outside China
2	1	1.72	1.82	1.82	0	1
3	1	1.72	1.82	3.64	1	0
4	2	3.45	3.64	7.27	2	0
5	6	10.34	10.91	18.18	5	1
6	13	22.41	23.64	41.82	11	2
7	15	25.86	27.27	69.09	15	0
8	5	8.62	9.09	78.18	4	1
9	2	3.45	3.64	81.82	2	0
10	1	1.72	1.82	83.64	0	1
11	1	1.72	1.82	85.45	0	1
12	1	1.72	1.82	87.27	0	1
13	2	3.45	3.64	90.91	1	1
14	2	3.45	3.64	94.55	1	1
17	1	1.72	1.82	96.36	1	0
19	1	1.72	1.82	98.18	0	1
21	1	1.72	1.82	100	0	1
Sub Total	55	94.82	100		43	12
Missing	3	5.17				
Total	58	100				

Mean	Median	Std. Deviation	Minimum	Maximum
7.781818	7	3.690282	2	21

The data reflected the dramatical development of Chinese venture capital

industry. Several important changes happened in the late 1990s that fundamentally changed venture capitalists' perceptions of Chinese firms, especially small private firms, which led to continuing capital inflows. Since 1997, venture capital firms have been set up by local government, corporations, international venture capital funds and even individuals.

As mentioned in Chapter 2, the Chinese government has played an important role in the venture capital boom since 1997. In 1997, Chinese government announced that the private economy is "an important component" of China's economy. In the context of Chinese politics, this language change was a fundamental change of policies and China's Constitution was amended in 1999 to further promote the status of private ownership, with private firms were allowed to be listed on China's domestic stock exchanges in the late 1990s. The listing quota system that heavily favoured state-owned-enterprises (SOEs) was abolished in 2000. These more-secure property rights have encouraged private firms to plan for long-term development and to be more receptive to external financing. Venture capitalists also came increasingly to believe that private firms, especially small private firms, could succeed in China's market.

The Chinese government sees the development of venture capital as a tool to promote China's science and technology (White, Gao and Zhang, 2002) and encouraged the establishment of state owned enterprise (SOE) venture capital firms in the late 1990s to invest in high-tech firms. More than 50 domestic venture capital firms were established by the Chinese governments and SOEs in the late 1990s. The Chinese government also give high-tech firms preferential access to IPOs, with a NASDAQ-like 'second board' established in 2004 which makes it easier for small firms to have IPOs. All these policies have encouraged the establishment of new venture capital firms in late 1990s.

The data also revealed venture capital is a relatively new phenomenon in China. Venture capital investment was brought by foreign venture capitalists. Only 6.9% of the sample domestic VC firms were established before 1997. The sample data was in line with AVCJ's annual report (2002) that shows foreign venture capital firms accounted for more than 90% of the total fund raised from 1991-1997, although the proportion fell to just above 35% from 1998 to 2000.

#### Size of the Sample Firms

The size of the sample firms was measured in terms of the total size of funds available to investment in Mainland China at the time of the survey in the end of year 2006. On average, the sample companies had US\$157 million funds available to invest in China, with half of the companies having less than US \$50 million, and the biggest firm having US\$1100 million (Table 5.2). Most of sample domestic VC firms have relatively small funds with 36 out of the 42 domestic venture capital firms' (85.7%) fund size below average. In contrast, only 2 out of 11 sample foreign venture capital firms' (18%) have a fund size lesser than average.

Table 5.2 Fund size of the sample firms (USD Million)

Fund Size (US\$Million	Frequenc	Percent	Nonmissin		Location of (Frequency)	ultimate head office
)	<b>y</b>		g Percent	e rercent	In China	Outside China
6	2	3.45	3.77	3.77	2	0
9	1	1.72	1.89	5.66	1	0
10	1	1.72	1.89	7.55	1	0
12	1	1.72	1.89	9.43	1	0
13	4	6.90	7.55	16.98	4	0
14	1	1.72	1.89	18.87	1	0
15	1	1.72	1.89	20.75	1	0
17	2	3.45	3.77	24.53	2	0

					***	
19	1	1.72	1.89	26.42	1	0
21	1	1.72	1.89	28.30	1	0
25	2	3.45	3.77	32.08	2	0
28	2	3.45	3.77	35.85	2	0
30	4	6.90	7.55	43.40	4	0
42	1	1.72	1.89	45.28	1	0
46	1	1.72	1.89	47.17	1	0
50	2	3.45	3.77	50.94	1	1
60	2	3.45	3.77	54.72	2	0
61	1	1.72	1.89	56.60	1	0
64	1	1.72	1.89	58.49	1	0
79	1	1.72	1.89	60.38	1	0
80	1	1.72	1.89	62.26	0	1
100	1	1.72	1.89	64.15	1	0
110	1	1.72	1.89	66.04	1	0
141	2	3.45	3.77	69.81	2	0
150	1	1.72	1.89	71.70	1	0
163	1	1.72	1.89	73.58	1	0
165	1	1.72	1.89	75.47	0	1
170	1	1.72	1.89	77.36	0	1
200	1	1.72	1.89	79.25	0	1
257	1	1.72	1.89	81.13	1	0
300	2	3.45	3.77	84.91	0	2
400	1	1.72	1.89	86.79	0	1
428	1	1.72	1.89	88.68	1	0
450	1	1.72	1.89	90.57	0	1
470	1	1.72	1.89	92.45	1	0
693	1	1.72	1.89	94.34	1	0
800	2	3.45	3.77	98.11	0	2
1100	1	1.72	1.89	100	1	0
Sub Total	53	91.37	100		42	11
Missing	5	8.63				
Total	58	100	,			

Mean	Median	Std. Deviation	Minimum	Maximum
157.6226	50	236.927	6	1100

## Geographic location of the Sample Firms

The geographical location of the sample companies was clustered in several key areas following the general geographical distribution of venture capital firms in the

Mainland China. Beijing was the most common spot, with 41.38% of the sample venture capital firms being located there. Shanghai was the second most common location, with 20.69% of the sample venture capital firms. Followed by Guandong where 12.07% of the sample venture capital firms were based. All of the foreign sample venture capital firms were based either in Beijing or Shanghai (Table 5.3).

Table 5.3 Geographic location of the sample firms

X no adda no	E	D4	Completive Descent	Location of ultir	nate head office (Frequency)
Location	Frequency	Percent	Cumulative Percent	In China	Outside of China
Anhui	1	1.72	1.72	1	0
Beijing	24	41.38	43.10	17	7
Fu Jian	3	5.17	48.28	3	0
Guangdong	7	12.07	60.34	7	0
Hubei	4	6.90	67.24	4	0
Heilongjiang	1	1.72	68.97	1	0
Henan	1	1.72	70.69	1	0
Jilin	1	1.72	72.41	1	0
Jiangsu	2	3.45	75.86	2	0
Shanghai	12	20.69	96.55	7	5
Shanxi	1	1.72	98.28	1	0
Tianjing	1	1.72	100	1	0
Total	58	100		46	12

#### Ownership of the organization

There are several types of venture capital firms in China. The most mainstream of venture capital firm is government-owned investment firm that helps start up companies either through state or local venture capital funds (Bruton, 2003). Government owned venture capital firms were controlled by national or local government, usually led by the national/local bureau of the science and technology commission and supported by the finance department of national/local government. Government-owned venture capital firms have linkages to the local government and thereby represent preferential access to information and investment opportunities. This can also be a weakness, however, since they are also

susceptible to local government pressure to support new ventures whose risk and return prospects are not attractive (White et al., 2002).

The second most common type of venture firm is an independent venture firm that has no affiliations with any other institution. These firms invest their capital through funds organized as limited partnerships in which the venture capital firm serves as the general partner. These are called "independent firms".

Venture capital firms may also be affiliates or subsidiaries of an industrial corporations who make investments on behalf of the parent itself. These firms are typically called "corporate venture capital investors." As most of the big Chinese corporations are state-owned, the government has significant influence on these venture capital firms operations.

There are a number of venture capital firms which are backed by universities. These venture capital firms benefit tremendously from their university ties, giving them privileged access to new venture investment opportunities. On the other hand, their investment opportunities are in practice limited to those that emerge from the university. University-backed venture capital firms generally followed a relatively similar mode of state-owned corporation's operation (White, Steven, Gao and Zhang, 2002).

The ownership of the sample firms are quite representative of the country at large with 46.55% of the sample firm being government-owned venture capital firms and 36.21% being independent venture capital firms. All of the foreign sample venture capital firms are independent venture firm. 59% of domestic sample firms are government owned. (Table 5.4).

Table 5.4 Ownership of the sample firms

			Cumulati	Location of ultimate head office		
Ownership	Frequency	Percen	ve		(Frequency)	
		τ	Percent	In China	Outside of China	
Independent VC	21	36.21	36.21	9	12	
Corporate VC Firm	9	15.52	51.72	9	0	
University-backed VC	1	1.72	53.45	1	0	
Government own firm	27	46.55	100	27	0	
Total	58	100		46	12	

#### Industry preference of respondent

This research focuses only on the relationship between venture capital firms and their high-technology based start-up investees. As specified earlier, the classification of high technology firms was drawn from the Venture Economics database, which includes seven categories: Biotechnology, Communications, Computer Hardware, Computer Software and Services, Internet Specific, Medical/Health, and new energy. The respondents from foreign venture capital firms mainly invested in semiconductors, internet specific and Medical/Health science areas. Fund managers from domestic venture capital firms prefer semiconductor investment, although their industry preference is quite evenly spread (Table 5.5). The computer software and services sector is most unfavourable for both foreign and domestic venture capitalists as piracy seriously obstructs the software industry's development and their profit perspectives.

Table 5.5 Industry preference of respondent

Ownership	Frequenc	Percen	Cumulati ve	Location of ultimate head office (Frequency)	
	y	t	Percent	In China	Outside of China
Biotechnology	9	15.52	15.52	9	0
Medical/Health science	7	12.07	27.59	4	3
Internet specific	9	15.52	43.10	5	4
Communications	8	13.79	56.90	8	0
Computer software and					
services	2	3.45	60.34	2	0

Semiconductors/other electron	18	31.03	91.38	14	4
New energy	5	8.62	100	4	1
Total	58	100		46	12

#### Respondent's education background and previous work experience

The educational background of respondents spans all the levels of education with 3 (5.17%) at PhD level. While 38 or 65.52% have Master degree including 22 (37.93%) with MBA degree. 17 (29.31%) all have Bachelor degrees. More than half of the respondents from sample foreign venture capital firms have MBA degree while the domestic respondent's academic levels are fairly well distributed (Table 5.6). The majority of the respondents (58.62%) have technology/engineering education background (Table 5.7).

Table 5.6 Education level

Education	Frequenc	Percen	Cumulati ve	Location of ultimate head office (Frequency)	
(Highest Degree)	y	t	Percent	In China	Outside of China
Phd	3	5.17	5.17	1	2
Master (not MBA)	16	27.59	32.76	15	1
MBA	22	37.93	70.69	15	7
Bachelor	17	29.31	100	15	2
Total	58	100		46	12

Table 5.7 Degree subject

Education	Frequenc Percen	Cumulati ve	Location of ultimate head office (Frequency)		
(Degree Subject)	y	t	Percent	In China	Outside of China
Technology/Engineerin					
g	34	58.62	58.62	25	9
Finance/Banking	17	29.31	87.93	15	2
Accounting	1	1.72	89.66	0	1
Other	6	10.34	100	6	0
Total	58	100		46	12

The data shows that most of respondents have previous work experience. Only

one respondent hasn't worked anywhere else before joining their current employer. The previous work experience of respondents also varies from banking professionals through civil servants in government. While industry technicians make up the majority of the respondents, more than half of the respondent worked in industry before joining current venture capital firm. There are 7 (12.07%) respondents, all from domestic venture capital firms, who worked in government before joining their current venture capital firm (Table 5.8).

Table 5.8 Previous work experience

Work Experience	Frequency	Percen	Nonmissin g percent	Cumulati ve		of ultimate head office (Frequency)
(industry)		ı		Percent	In China	Outside of China
Banking	12	20.69	21.05	21.05	11	1
Venture capital	8	13.79	14.04	35.09	2	6
Industry	30	51.72	52.63	87.72	25	5
Government	7	12.07	12.28	100	7	0
Sub Total	57	98.28	100		45	12
Missing	1	1.72				
Total	58	100				

The average years of venture capital investment experience is 6.09. In terms of venture capital investment experience, respondents from sample foreign venture capital firms clearly have the predominance with 67% having above average investment experience as compared with only 13% from domestic sample firms (Table 5.9). 67% of respondents from sample foreign firms have undertaken venture capital investments outside of China while only 9% of the respondents from domestic firms have the same experience (Table 5.10).

Table 5.9 Years in venture capital industry

Years in VC	Frequency	Percen	1 tommissin Cumulati		of ultimate head office (Frequency)	
industry		τ		Percent	In China	Outside of China
3	11	18.97	19.30	19.30	9	2
4	12	20.69	21.05	40.35	12	0
5	13	22.41	22.81	63.16	13	0

6	7	12.07	12.28	75.44	5	2
7	1	1.72	1.75	77.19	0	1
8	3	5.17	5.26	82.46	1	2
10	1	1.72	1.75	84.21	0	1
11	2	3.45	3.51	87.72	2	0
12	2	3.45	3.51	91.23	2	0
13	2	3.45	3.51	94.74	1	1
14	1	1.72	1.75	96.49	0	1
15	1	1.72	1.75	98.25	0	1
17	1	1.72	1.75	100	0	1
Sub Total	57	98.28	100		45	12
Missing	1	1.72				
Total	58	100				

Mean	Median	Std. Deviation	Minimum	Maximum
6.088	5	3.471	3	17

Table 5.10 Venture capital experience outside of China

VC Experience	Frequenc Perc	Percen	Cumulati ve	Location of ultimate head office (Frequency)			
outside of China	y	t	Percent	In China	Outside of China		
Yes	12	20.69	20.69	4	8		
No	46	79.31	100	42	4		
Total	58	100		46	12		

## 5.1.2 Summary of the Descriptive Analysis

To summarize the analysis of the characteristics of the sample venture capital firms, it can be said that most of the sample venture capital firms are young. As compared to domestic firms, foreign venture capital firm were relatively larger and only focused on a few industry sectors in the limited geographic area. The majority of the domestic venture capital firms are government owned. They spanned nearly all over the country and invested in every single high-tech industry sector because they have the responsibility to follow the National Technology Development Guideline and balance investment geographically.

# 5.2 Model on the Monitoring Mechanisms

This section reports the results of analyses testing the model on the monitoring

mechanisms.

## 5.2.1 Correlations Among Variables

Table 5.11 presents the inter-correlations among variables in the model on the monitoring mechanisms. Correlations indicated that both formal and informal monitoring mechanism factors are significantly correlated with the perceived information accuracy and adequacy from investees ( $p \le .001$ ), as hypothesized. All the correlations are below .75 (recommended threshold value .85) suggesting that multicollinearity should not be a problem in the model.

Table 5.11 Correlations among variables in the model on the value-added mechanisms

	Variable	1	2	3	4	5
1	Perceived information	-				
2	Formal monitoring	0.742***	-			
3	Informal monitoring	0.720***	0.554***	-		
4	Firm age	0.138	0.149	0.051	-	
5	Firm Size (log)	0.290*	0.470***	0.238‡	0.324*	-
6	Independent VC (dummy)	0.686***	0.566***	0.626***	0.222	0.406**
7	Corporate VC (dummy)	0.047	0.098	0.045	0.055	-0.199
8		-0.711**	-0.632**	-0.639**		
	Government-owned VC (dummy)	*	*	*	-0.230‡	-0.290*
9	University subsidiary VC					
	(dummy)	0.039	0.070	-0.003	-0.066	0.004
1		-0.505**		-0.427**	-0.405*	-0.516**
0	Domestic VC (dummy)	*	-0.353**	*	*	*
1						
1	Foreign VC (dummy)	0.505***	0.353**	0.427***	0.405**	0.516***

<sup>\*\*\*</sup> $p \le 001$ , \*\*  $p \le 01$ , \* $p \le 05$ ,  $p \le 10$ , two tailed.

## 5.2.2 Multiple Regression Analysis of Hypotheses

Multiple regression analysis was used to test the hypotheses in the model on the monitoring mechanisms. After confirmatory factor analysis, factor-based scales (Hatcher, 1994) were used in testing the hypothesized relationships between the variables.

# Regression Tests of Hypotheses 1-2: formal and informal monitoring influencing the accuracy and adequacy of perceived information from investees

Table 5.12 presents the results of the regression analyses for Hypotheses 1-2. In the table, unstandardized coefficients b-value, standardized coefficients b-value, standardized beta coefficients are presented for independent variables and control variables. For the hypothesized paths, the significance tests are one-tailed. For the control variables, the significance tests are two-tailed. All variables were entered simultaneously. In the regression analysis, variance inflation factors were examined to detect potential problems from multicollinearity. All VIF statistics were 3.1 or lower and tolerance statistics were .322 or higher indicating that multicollinearity should not cause problems in the regression analysis (Myers, 1990; Bowerman and O'Connell, 1990; Menard, 1995).

Table 5.12 Regression Tests of Hypotheses 1-2: formal and informal monitoring influencing the accuracy and adequacy of perceived information from investees

	Predicted	Dependent variable: Perceived			
	direction	information			
		В	Std. Error	Beta	
Independent variable					
Hypothesis 1: formal monitoring	+			0.518**	
		0.608	0.123	*	
Hypothesis 2: Informal monitoring	+	0.436	0.181	0.254*	
Control variables					
Firm age		0.000	0.019	-0.001	
Firm Size (log)		-0.285	0.129	-0.219*	
Independent VC (dummy)		0.325	0.201	0.206	
Corporate VC (dummy)		0.112	0.235	0.039	
University subsidiary VC (dummy)		0.256	0.416	0.046	
Foreign VC (dummy)		0.419	0.200	0.223*	
Model indices					
$R^2$				.776	

\*\*\* $p \le 001$ , \*\*  $p \le 01$ , \* $p \le 05$ ,  $p \le 10$ , Hypothesized paths one-tailed tests, controls two tailed.

Hypothesis 1 predicted positive relationships between the formal monitoring mechanism and the perceived information accuracy and adequacy. Hypothesis 1 received strong support from the data. Formal monitoring mechanism was significantly positively related to perceived information ( $\beta = .518$ ,  $p \le .001$ ). The significant  $\beta$  associated with larger t value indicates the informal monitoring mechanism was making a significant contribution to the model (t = 4.94).

Hypothesis 2 predicted a positive relationship between informal monitoring mechanism and the perceived information accuracy and adequacy. This hypothesis also received support from the regression analysis presented in Table 5.12. Informal monitoring was significantly positively related to perceived information  $(\beta = .254, p \le .05)$ .

Of the control variables, firm size is negatively related to perceived information accuracy and adequacy ( $\beta$  = -.219,  $p \le .05$ ). The smaller the company, the more accurate and adequate perceived information. Also, compared to the base group (domestic venture capital firm), foreign venture capital firms enjoyed more accurate and adequate perceived information through informal monitoring ( $\beta$  = .223, p  $\le$  .05).

### 5.3 Model on the Value-added Mechanisms

This section reports the results of analyses testing the model on the value-added mechanisms.

#### 5.3.1 Correlations Among Variables

Table 5.13 presents the correlations among variables in the model on the value-added mechanisms. As hypothesized, correlations indicated that knowledge access was significantly correlated with the value-added provision ( $p \le .001$ ). However, resource access was not significantly related to value-added provision. This result will be discussed in the next chapter. Most of the correlations are well below .75, and all of the correlations are below recommended threshold value .85 suggesting that multicollinearity should not be a problem in the model.

Table 5.13 Correlations among variables in the model on the value-added mechanisms

Vai	riable	1	2	3	4	5
1	Value-added provision	-				
2	Resource access	0.113	-			
3	Knowledge Access	0.779***	0.069	-		
4	Firm age	0.123	0.022	0.169	-	
5	Firm Size (log)	0.260	-0.076	0.371**	0.324*	-
6	Independent VC (dummy)	0.754***	-0.141	0.835***	0.222	0.406**
7			0.650**			
	Corporate VC (dummy)	-0.073	*	-0.146	0.055	-0.199
8		-0.675**		-0.704**		
	Government-owned VC (dummy)	*	-0.249	*	-0.230	-0.290*
9	University subsidiary VC					
	(dummy)	-0.072	-0.035	-0.094	-0.066	0.004
1		-0.477**		-0.702**	-0.405*	-0.516**
0	Domestic VC (dummy)	*	0.126	*	*	*
1	· · · · · · · · · · · · · · · · · · ·					
1	Foreign VC (dummy)	0.477***	-0.126	0.702***	0.405**	0.516***

<sup>\*\*\*</sup> $p \le 001$ , \*\*  $p \le 01$ , \* $p \le 05$ ,  $p \le 10$ , two tailed.

### 5.3.2 Multiple Regression Analysis of Hypotheses

Multiple regression analysis was used to test the hypotheses in the model on the value-added mechanisms. After confirmatory factor analysis, factor-based scales (Hatcher, 1994) were used in testing the hypothesized relationships between the variables.

## Regression Tests of Hypotheses 3-4: Resource Access and Knowledge access Influencing Value-added provison

Table 5.14 presents the results of the regression analyses for Hypotheses 3-4. In the table, unstandardized coefficients b-value, standardized coefficients b-value, standardized beta coefficients are presented for independent variables and control variables. For the hypothesized paths, the significance tests are one-tailed. For the control variables, the significance tests are two-tailed. All variables were entered simultaneously. In the regression analysis, variance inflation factors were examined to detect potential problems from multicollinearity. All VIF statistics were 5.4 or lower and tolerance statistics were .19 or higher indicating that multicollinearity should not cause problems in the regression analysis (Myers, 1990; Bowerman and O'Connell, 1990; Menard, 1995).

Table 5.14 Regression Tests of Hypotheses 3-4: resource access and knowledge access influencing the accuracy and adequacy of perceived information from investees

	Predicted	Dependen	t variable: Value-	added
	direction			
		В	Std. Error	Beta
Independent variable		4		
Hypothesis 3: Resource access	+	0.148	0.114	0.185
Hypothesis 4: Knowledge access	+	0.623	0.293	0.443*
Control variables				
Firm age		0.003	0.026	0.013
Firm Size (log)		-0.089	0.165	-0.062
Independent VC (dummy)		-0.916	0.546	-0.286
Corporate VC (dummy)		-0.775	0.309	-0.453
University subsidiary VC (dummy)		-0.625	0.622	-0.100
Foreign VC (dummy)		-0.105	0.331	-0.050
Model indices				
$R^2$				.655
Adjusted R <sup>2</sup>				.591

F 10.21\*\*

\*\*\* $p \le 001$ , \*\*  $p \le 01$ , \* $p \le 05$ ,  $p \le 10$ , Hypothesized paths one-tailed tests, controls two tailed.

Hypothesis 3 predicted positive relationships between resource access and the value-added provision. However, resource access was not significantly positively related to value-added provision ( $\beta = .185$ , n.s.). The small value of t also suggests resource access was not making a significant contribution to the model (t = 1.29). This result will be discussed in the discussion of results in next chapter.

Hypothesis 4 predicted a positive relationship between knowledge access and the value-added provision. This hypothesis received strong support from the regression analysis presented in Table 5.14. Knowledge access is significantly positively related to value-added ( $\beta = .443$ ,  $p \le .05$ ).

# 5.4 The role of Complementarities and Guanxi in Integrated Monitoring and Value-added Model

This section reports the results on analyses testing the role of complementarities and Guanxi in integrated monitoring and value-added model.

### 5.4.1 Correlations Among Variables

Table 5.15 presents the correlations among variables in the role of complementarities and Guanxi in the integrated monitoring and value-added model. Correlations indicate that complementarities, formal monitoring, informal monitoring, perceived information, knowledge access, value-added provision, Guanxi before signing contract, and Guanxi after signing contract were all significantly related to each other. However, resource access was not significantly related to other variables. 90% of the correlations are well below .75,

and all of the correlations are below recommended threshold value .85 suggesting that multicollinearity should not be a problem in the model.

Table 5.15 Correlations among variables in the model on the value-added mechanisms

Vario	able	1	2	3	4	5	6	7	8	9	10	11
1	Formal monitoring	-										
2	Informal monitoring	0.554***	-									
3	Resource access	0.141	0.205	-								
4	Knowledge Access	0.564***	0.724***	0.069	-							
5	Complementarities	0.601***	0.798***	0.278*	0.839***	-						
6	Guanxi (pre contract)	0.107	-0.098	-0.135	-0.092	-0.280*	-					
7	Guanxi (post contract)	0.620***	0.761***	0.218‡	0.843***	0.816***	-0.149	-				
8	Perceived information	0.742***	0.720***	0.167	0.749***	0.777***	-0.153	0.764***	-			
9	Value-added provision	0.595***	0.647***	0.113	0.779***	0.748***	-0.129	0.784***	0.783***	-		
10	Firm age	0.149	0.051	0.022	0.169	0.127	-0.068	0.097	0.138	0.123	-	
11	Firm Size (log)	0.470***	0.238‡	-0.076	0.371**	0.414**	0.102	0.267‡	0.290*	0.260‡	0.324*	-
12	Independent VC (dummy)	0.566***	0.626***	-0.141	0.835***	0.696***	-0.019	0.780***	0.686***	0.754***	0.222	0.406**
13	Corporate VC (dummy)	0.098	0.045	0.650***	-0.146	0.161	-0.308*	0.054	0.047	-0.073	0.055	-0.199
14	Government-owned VC (dummy)	-0.632***	-0.639***	-0.249‡	-0.704***	-0.772***	0.180	-0.768***	-0.711***	-0.675***	-0.230‡	-0.290*
15	University subsidiary VC (dummy)	0.070	-0.003	-0.035	-0.094	-0.030	0.102	-0.110	0.039	-0.072	-0.066	0.004
16	Domestic VC (dummy)	-0.353**	-0.427***	0.126	-0.702***	-0.616***	0.036	-0.507***	-0.505***	-0.477***	-0.405**	-0.516***
17	Foreign VC (dummy)	0.353**	0.427***	-0.126	0.702***	0.616***	-0.036	0.507***	0.505***	0.477***	0.405**	0.516***

<sup>\*\*\*</sup> $p \le 001$ , \*\*  $p \le 01$ , \* $p \le 05$ ,  $p \le 10$ , two tailed.

### 5.4.2 Multiple Regression Analysis of Hypothesis

Multiple regression analysis was used to test the role of complementarities and Guanxi in the monitoring and value-added model. After confirmatory factor analysis, factor-based scales (Hatcher, 1994) were used in testing the hypothesized relationships between the variables.

#### Regression Test of Hypothesis 5: Complementarities Influencing Guanxi

Table 5.16 presents the results of the regression analyses testing the hypothesis of complementarities influencing the Guanxi between venture capitalist and investee both before and after signing a contract. In the table, standardized beta coefficients are presented for independent variables and control variables. For the hypothesized paths, the significance tests are one-tailed. For the control variables, the significance tests are two-tailed. All variables were entered simultaneously. All VIF-statistics for hypotheses 5b were 3.7 or lower and tolerance statistics were .27 or higher indicating that multicollinearity should not cause problems in the regression analysis (Myers, 1990; Bowerman and O'Connell, 1990; Menard, 1995).

Table 5.16 Regression Tests of Hypotheses 5: resource access and knowledge access influencing the accuracy and adequacy of perceived information from investees

	Predicte	Dependent vari	able: Guanxi
	d	Before signing	After signing
	directio	contract	Contract
	n		
Independent variable			
Hypothesis 5a: Complementarities	-	-0.348	
Hypothesis 5b: Complementarities	+		0.551***
Control variables			
Firm age		-0.062	-0.044
Firm Size (log)		0.286	-0.092

Independent VC (dummy)	0.037	0.544***
Corporate VC (dummy)	-0.265	0.020
University subsidiary VC (dummy)	0.081	-0.045
Foreign VC (dummy)	-0.003	-0.134
Model indices		
$R^2$	.256	.786
Adjusted R <sup>2</sup>	.137	.753
F	2.16***	23.16***

<sup>\*\*\*</sup> $p \le 001$ , \*\* $p \le 01$ , \* $p \le 05$ , ‡ $p \le 10$ , Hypothesized paths one-tailed tests, controls two tailed.

Hypothesis 5a states that complementarities are positively related to Guanxi before signing a contract. However, complementarities were not significantly related to Guanxi before signing the contract (p > .172). This result will be discussed in the next chapter.

Hypothesis 5b states that complementarities are positively related to Guanxi after signing a contract. Hypothesis 5b received strong support from the regression analysis that presented in Table 5.16. Complementarities are significantly positively related to Guanxi between the venture and the venture capital investor after signing the contract ( $\beta$  = .551, p ≤ .001). The significant  $\beta$  associated with larger t value indicates the complementarities was making a significant contribution to the Guanxi after venture capitalist signed a contract with investee (t = 4.1).

Of the control variables, only the dummy variable "independent venture capital" was significant related to Guanxi after signing contract ( $\beta$  = .544, p  $\leq$  .001) indicating that independent venture capitalists, on average, have closer Guanxi with their portfolio companies among several different type of venture capital firms after signing a contract.

## Regression Tests of Hypotheses 6 and 10: Complementarities and Guanxi influencing formal monitoring

Table 5.17 presents the results of the regression analyses testing the hypothesis of complementarities and Guanxi influencing the usage of formal monitoring measures. In the table, unstandardized coefficients b-value, standard error of unstandardized coefficients b-value, standardized beta coefficients are presented for independent variables and control variables. For the hypothesized paths, the significance tests are one-tailed. For the control variables, the significance tests are two-tailed. All variables were entered simultaneously. All VIF-statistics were 4.34 or lower and tolerance statistics were .23 or higher indicating that multicollinearity should not cause problems in the regression analysis (Myers, 1990; Bowerman and O'Connell, 1990; Menard, 1995).

Table 5.17 Regression Tests of Hypotheses 6 and 10: Complementarities and Guanxi influencing formal monitoring

,	Predicted	Dependent va	riable: Formal m	onitoring
	direction	В	Std. Error	Beta
Independent variable				
Complementarities	+	0.364	0.214	.345 <i>‡</i>
Guanxi (before signing contract)	+	0.309	0.154	.239‡
Control variables				
Firm age		-0.006	0.024	-0.031
Firm Size (log)		0.329	0.149	0.298*
Independent VC (dummy)		0.563	0.240	0.420*
Corporate VC (dummy)		0.560	0.334	0.228
University subsidiary VC (dummy)		0.485	0.502	0.102
Foreign VC (dummy)		-0.378	0.266	-0.236
Model indices				
$R^2$				.544
Adjusted R <sup>2</sup>				.459
F				6.4***

<sup>\*\*\*</sup> $p \le 001$ , \*\*  $p \le 01$ , \* $p \le 05$ , ‡ $p \le 10$ , Hypothesized paths one-tailed tests, controls two tailed.

In the analysis of factors influencing the formal monitoring, hypotheses 6 predicted a positive relationship between complementarities and formal monitoring. Hypotheses 6 received weak support from the regression analysis presented in Table 5.17. The regression analysis shows complementarities were significantly positively related to the usage of formal monitoring measures ( $\beta = .345$ ,  $p \le .1$ ).

Hypotheses 10 predicted a positive relationship between Guanxi and formal monitoring. This hypotheses received support from the data, the regression analysis showed Guanxi was significantly positively related to the usage of formal monitoring measures, although the relationship was weak ( $\beta = .239$ ,  $p \le .1$ ).

Of the control variables in this model, only the dummy variable shows independent venture capital was significantly related to formal monitoring ( $\beta$  = .420, p  $\leq$  .05) indicating independent venture capital used relatively more restriction covenants in a formal contract compared to the base group—state owned venture capital firm. Also, firm size is positively related to usage of formal monitoring ( $\beta$  = .298,  $p \leq$  .05). The larger the venture capital company, the more restriction covenants that are used.

## Regression Tests of Hypotheses 7 and 11: Complementarities and Guanxi influencing informal monitoring

Table 5.18 presents the results of the regression analyses testing the hypothesis of complementarities and Guanxi influencing the informal monitoring. In the table, unstandardized Coefficients b-value, standard error of unstandardized Coefficients b-value, standardized beta coefficients are presented for independent variables and control variables. For the hypothesized paths, the significance tests are one-tailed.

For the control variables, the significance tests are two-tailed. All variables were entered simultaneously. All VIF-statistics were 5.12 or lower and tolerance statistics were .21 or higher indicating that multicollinearity should not cause problems in the regression analysis (Myers, 1990; Bowerman and O'Connell, 1990; Menard, 1995).

Table 5.18 Regression Tests of Hypotheses 7 and 11: Complementarities and Guanxi influencing informal monitoring

	Predicted	Dependent va	riable: Informal n	nonitoring
	direction	В	Std. Error	Beta
Independent variable				
Complementarities	+	0.241	0.152	0.291
	+			0.719**
Guanxi (after signing contract)		0.450	0.110	*
Control variables				
Firm age		0.011	0.015	0.068
Firm Size (log)		0.004	0.090	0.005
Independent VC (dummy)		-0.027	0.180	-0.026
Corporate VC (dummy)		-0.184	0.201	-0.095
University subsidiary VC (dummy)		0.209	0.311	0.056
Foreign VC (dummy)		-0.239	0.167	-0.189
Model indices				
$R^2$				.718
Adjusted R <sup>2</sup>				.666
F				13.7***

<sup>\*\*\*</sup> $p \le 001$ , \*\*  $p \le 01$ , \* $p \le 05$ , ‡ $p \le 10$ , Hypothesized paths one-tailed tests, controls two tailed.

Hypothesis 7 predicted a positive relationship between complementarities and informal monitoring. This hypothesis did not receive support from the regression analysis. Complementarities are not significantly positively related to informal monitoring ( $\beta$  = .291, n.s.). This result will be discussed in the discussion of results in next Chapter.

Hypothesis 11 predicted a positive relationship between Guanxi and informal

monitoring. This hypothesis received support from the regression analysis presented in Table 5.18. Guanxi is significantly positively related to informal monitoring ( $\beta = .719$ ,  $p \le .001$ ).

## Regression Tests of Hypotheses 13: Informal Monitoring relating Formal Monitoring

Table 5.20 presents the results of the regression analyses testing the hypothesis of informal monitoring relating the formal monitoring. In the table, unstandardized coefficients b-value, standardized coefficients b-value, standardized beta coefficients are presented for independent variables and control variables. For the hypothesized paths, the significance tests are one-tailed. For the control variables, the significance tests are two-tailed. All variables were entered simultaneously. All VIF-statistics were 5.13 or lower and tolerance statistics were .20 or higher indicating that multicollinearity should not cause problems in the regression analysis (Myers, 1990; Bowerman and O'Connell, 1990; Menard, 1995).

Table 5.19 Regression Tests of Hypotheses 13: Informal Monitoring influencing Formal Monitoring

	Predicted Dependent variable: Formal Monit			
	direction	В	Std. Error	Beta
Independent variable				
Informal Monitoring	+	0.598	0.170	0.466**
Control variables				
Firm age		-0.010	0.022	-0.050
Firm Size (log)		0.429	0.133	0.385**
Independent VC (dummy)		0.303	0.222	0.224
Corporate VC (dummy)		0.464	0.255	0.187‡
University subsidiary VC (dummy)		0.510	0.467	0.106
Foreign VC (dummy)		-0.186	0.224	-0.115

Model indices	
$R^2$	.599
Adjusted R <sup>2</sup>	.535
F	9.37***

\*\*\* $p \le 001$ , \*\*  $p \le 01$ , \* $p \le 05$ , ‡ $p \le 10$ , Hypothesized paths one-tailed tests, controls two tailed.

Hypothesis 13 predicted a positive relationship between informal monitoring and formal monitoring. This hypothesis received support from the regression analysis. Informal monitoring was significantly positively related to formal monitoring ( $\beta = .466$ ,  $p \le .01$ ).

## Regression Tests of Hypotheses 8 and 14: Complementarities and Guanxi influencing resource access

Table 5.20 presents the results of the regression analyses testing the hypothesis of complementarities and Guanxi influencing the resource access. In the table, unstandardized coefficients b-value, standardized coefficients b-value, standardized beta coefficients are presented for independent variables and control variables. For the hypothesized paths, the significance tests are one-tailed. For the control variables, the significance tests are two-tailed. All variables were entered simultaneously. All VIF-statistics were 5.13 or lower and tolerance statistics were .20 or higher indicating that multicollinearity should not cause problems in the regression analysis (Myers, 1990; Bowerman and O'Connell, 1990; Menard, 1995).

Table 5.20 Regression Tests of Hypotheses 8 and 13: Complementarities and Guanxi influencing resource access

	Predicted	Dependent variable: Resource Access			
	direction	В	Std. Error	Beta	
Independent variable					
Complementarities	+	0.446	0.373	0.259	

Guanxi (after signing contract)	+	0.546	0.269	0.420*
Control variables				
Firm age		0.031	0.037	0.093
Firm Size (log)		0.159	0.221	0.088
Independent VC (dummy)		-0.893	0.440	-0.407
				0.529**
Corporate VC (dummy)		2.119	0.493	*
University subsidiary VC (dummy)		-0.172	0.762	-0.022
Foreign VC (dummy)		-0.631	0.410	-0.241
Model indices				
$R^2$				.608
Adjusted R <sup>2</sup>				.535
F				8.33***

<sup>\*\*\*</sup> $p \le 001$ , \*\*  $p \le 01$ , \* $p \le 05$ , ‡ $p \le 10$ , Hypothesized paths one-tailed tests, controls two tailed.

Hypothesis 8 predicted a positive relationship between complementarities and resource access. This hypothesis didn't receive support from the regression analysis. Complementarities are not significantly positively related to resource access ( $\beta$  = .259, n.s.). This result will be discussed in the next Chapter. Hypothesis 14 predicted a positive relationship between Guanxi and the resource access. The result of the data analysis supports this hypothesis ( $\beta$  = .358, p  $\leq$  .05).

Of the control variables in this model, it can be noted that corporate venture capital was significantly positively related to resource access ( $\beta$  = .529, p  $\leq$  .001) indicating corporate venture capital offered significantly more resource access on their portfolio companies among several different type of venture capital firms.

## Regression Tests of Hypotheses 9 and 15: Complementarities and Guanxi influencing knowledge access

Table 5.21 presents the results of the regression analyses testing the hypothesis

of complementarities and Guanxi influencing the knowledge access. In the table, unstandardized Coefficients b-value, standard error of unstandardized Coefficients b-value, standardized beta coefficients are presented for independent variables and control variables. For the hypothesized paths, the significance tests are one-tailed. For the control variables, the significance tests are two-tailed. All variables were entered simultaneously. All VIF-statistics were 5.32 or lower and tolerance statistics were .19 or higher indicating that multicollinearity should not cause problems in the regression analysis (Myers, 1990; Bowerman and O'Connell, 1990; Menard, 1995).

Table 5.21 Regression Tests of Hypotheses 9 and 14: Complementarities and Guanxi influencing knowledge access

	Predicted	Dependent variable: Knowledge access			
	direction	В	Std. Error	Beta	
Independent variable					
Complementarities	+	0.337	0.117	0.344**	
Guanxi (after signing contract)	+	0.276	0.084	0.372**	
Control variables					
Firm age		0.005	0.012	0.027	
Firm Size (log)		-0.084	0.069	-0.081	
Independent VC (dummy)		0.157	0.138	0.126	
Corporate VC (dummy)		-0.359	0.155	-0.157	
University subsidiary VC (dummy)		-0.080	0.239	-0.018	
Foreign VC (dummy)		0.356	0.129	0.239**	
Model indices					
$R^2$				.880	
Adjusted R <sup>2</sup>				.858	
F				39.57**	
				*	

<sup>\*\*\*</sup> $p \le 001$ , \*\*  $p \le 01$ , \* $p \le 05$ , ‡ $p \le 10$ , Hypothesized paths one-tailed tests, controls two tailed.

Hypothesis 9 states that complementarities are positive related to knowledge access. This hypothesis received support from the regression analysis. There was a significant positive relationship between complementarities and knowledge access

$$(\beta = .344, p \le .01).$$

Hypothesis 15 states that Guanxi are positive related to knowledge access. This hypothesis received strong support from the regression analysis. There was a significant positive relationship between Guanxi and knowledge access ( $\beta = .372$ ,  $p \le .01$ ).

Of the control variables in this model, it can be noted that knowledge access offered by foreign venture capital firm was significantly higher than the base group, i.e. the domestic venture capital firm ( $\beta = .239$ , p  $\le .01$ ).

#### Regression Tests of Hypotheses 18: Value-added Influencing Monitoring

Table 5.22 presents the results of regression analysis testing the hypotheses 18. In the table, unstandardized coefficients b-value, standardized coefficients b-value, standardized beta coefficients are presented for independent variables and control variables. For the hypothesized paths, the significance tests are one-tailed. For the control variables, the significance tests are two-tailed. All variables were entered simultaneously. All VIF-statistics were 3.44 or lower and tolerance statistics were .291 or higher indicating that multicollinearity should not cause problems in the regression analysis (Myers, 1990; Bowerman and O'Connell, 1990; Menard, 1995).

Table 5.22 Regression Tests of Hypotheses 18: Valued added influencing Monitoring

	Predicted	Dependent variable: Perceived			
	direction	information			
		В	Std. Error	Beta	
Independent variable					
Value-added	+	0.496	0.113	0.552***	
Control variables					

Firm age	-0.016	0.022	-0.068
Firm Size (log)	0.021	0.135	0.016
Independent VC (dummy)	0.430	0.231	0.273‡
Corporate VC (dummy)	0.478	0.255	0.166‡
University subsidiary VC (dummy)	0.702	0.470	0.126
Foreign VC (dummy)	0.215	0.228	0.115
Model indices			
$R^2$			.697
Adjusted R <sup>2</sup>			.649
F			14.44***

<sup>\*\*\*</sup> $p \le 001$ , \*\*  $p \le 01$ , \* $p \le 05$ , ‡ $p \le 10$ , Hypothesized paths one-tailed tests, controls two tailed.

Hypothesis 18 predicted a positive relationship between monitoring and value-added. This hypothesis received strong support from the regression analysis presented in Table 5.22. Value-added is significantly positively related to perceived information ( $\beta = .552$ ,  $p \le .001$ ).

Of the control variables in this model, it can be noted that through valued added activities independent venture capital and corporate venture capital firms perceived more accurate and adequate information from portfolio companies ( $p \le .$ 10).

## 5.4.3 Multiple Regression Analysis of Mediation Effects

## Regression Test of Hypothesis 12: Guanxi mediating Complementarities influence to informal monitoring

Three formal tests of mediation developed by Goodman (1960), Sobel (1982), and Aroian (1944/1947) were introduced in the methods section (Chapter 4). The results of the Sobel's, Aroian's and Goodman's test of mediation are presented in Table 5.23. All the test identify the statistically significant mediation ( $p \le .001$ ). Guanxi is the mediator that mediates complementarities influence to informal

#### monitoring.

Table 5.23 Mediation test of Guanxi mediating the positive relationship between complementarities and informal monitoring

	Dependent	variables: Guanxi	Dependent variable	es: Informal monitoring
Independent variables	В	Std. Error	В	Std. Error
Guanxi			.451	.080
Complementarities	1.063	.101	.086	.105
Test Statistic			Z-value	P-value
Sobel Test			4.969	.001
Aroian Test			4.952	.001
Goodman Test			4.987	.001

However, the three tests do not tell one whether partial or full mediation has occurred. To identify the partial or full mediation, we followed the Baron and Kenny (1986) and Judd and Kenny's (1981) four steps in testing mediation that discussed in the methods section for establishing mediation (Chapter 4.4.3). Table 5.24 presents the results of the four steps in testing the mediating effects of Guanxi mediating the complementarities influence to informal monitoring. In Step 1, complementarities (independent variable) are shown to be significantly related to informal monitoring (dependent variable). This is shown in the first model in Table 5.24 ( $\beta$  = .687, p  $\leq$  .001). In the second step, complementarities (independent variable) are shown to be significantly related to Guanxi (mediator variable). This is shown in the second model in Table 5.24 ( $\beta$  = .551, p  $\leq$  .001). In Step 3, Guanxi (mediator variable) is shown to be significantly related to informal monitoring (dependent variable). This is shown in the third model in Table 5.24 (β = .719, p  $\leq$  .001). In this third regression model, both the independent variable and the mediator variable are included in the analysis simultaneously. In Step 4, it is shown that inclusion of Guanxi (mediator variable) in the regression with complementarities (independent variable) reduces the influence of complementarities on informal monitoring. In order to be able to claim complete

mediation in this testing sequence, the effect of the independent variable should be zero when the mediator is included. In this analysis, the effect of complementarities was no longer significant after the inclusion of the mediator ( $\beta$  = .291, n.s.). Therefore, a full mediation has been identified. It can be claimed that Guanxi fully mediates the relationship between complementarities and informal monitoring.

Table 5.24 Regression Tests of Hypotheses 12: Guanxi mediating Complementarities influence to informal monitoring

	Dependent variable				
	Informal monitoring	Guanxi	Informal monitoring		
Independent variable	W				
Complementarities	0.687***	0.551***	0.291		
Guanxi (after signing contract)			0.719***		
Control variables					
Firm age	0.036	-0.044	0.068		
Firm Size (log)	-0.061	-0.092	0.005		
Independent VC (dummy)	0.365*	0.544***	-0.026		
Corporate VC (dummy)	-0.081	0.020	-0.095		
University subsidiary VC (dummy)	0.023	-0.045	0.056		
Foreign VC (dummy)	-0.285 <i>‡</i>	-0.134	-0.189		
Model indices					
$\mathbb{R}^2$	.608	.786	.718		
Adjusted R <sup>2</sup>	.546	.753	.666		
F	9.75***	23.16***	13.71***		

<sup>\*\*\*</sup> $p \le 001$ , \*\*  $p \le 01$ , \* $p \le 05$ ,  $\ddagger p \le 10$ , Hypothesized paths one-tailed tests, controls two tailed.

## <u>Regression Test of Hypothesis 16: Guanxi mediating complementarities</u> influence to resource access

Three more formal tests of mediation developed by Goodman (1960), Sobel (1982), and Aroian (1944/1947) were introduced in the methods section (Chapter 4). The results of the Sobel's, Aroian's and Goodman's test of mediation are

presented in Table 5.25. All the test indicate mediation effects are not statistically significant ( $p \ge .05$ ). Guanxi is not the mediator that mediates complementarities influence to resource access.

Table 5.25 Mediation test of Guanxi mediating the positive relationship between complementarities and Resource Access

	Dependent	variables: Guanxi	Dependent variab	les: Resource Access
Independent variables	В	Std. Error	В	Std. Error
Guanxi			.292	.174
Complementarities	1.063	.101	.484	.223
Test Statistic			Z-value	P-value
Sobel Test			1.657	.097
Aroian Test			1.649	. 099
Goodman Test			1.664	. 096

## Regression Test of Hypothesis 17: Guanxi mediating Complementarities influence to knowledge access

Three more formal tests of mediation developed by Goodman (1960), Sobel (1982), and Aroian (1944/1947) were introduced in the methods section (Chapter 4). The results of the Sobel's, Aroian's and Goodman's test of mediation are presented in Table 5.26. All the test indicate statistically significant mediation effects ( $p \le .001$ ). Guanxi is the mediator that mediates complementarities influence to knowledge access.

Table 5.26 Mediation test of Guanxi mediating the positive relationship between complementarities and informal monitoring

	Dependent	variables: Guanxi	Dependent variabl	les: Knowledge Access
Independent variables	В	Std. Error	В	Std. Error
Guanxi			.639	.052
Complementarities	1.063	.101	.818	.071
Test Statistic			Z-value	P-value
Sobel Test			7.993	.000
Aroian Test			7.978	.000

Goodman Test 8.008 .000

To identify whether partial or full mediation has occurred, we followed the Baron and Kenny (1986) and Judd and Kenny's (1981) four steps in testing mediation that discussed in the methods section for establishing mediation (Chapter 4.4.3). Table 5.27 presents the results of the four steps in testing the mediating effects of Guanxi mediating the complementarities influence to knowledge access. In Step 1, complementarities (independent variable) are shown to be significantly related to knowledge access (dependent variable). This is shown in the first model in Table 5.27 ( $\beta$  = .549, p  $\leq$  .001). In the second step, complementarities (independent variable) are shown to be significantly related to Guanxi (mediator variable). This is shown in the second model in Table 5.27 (β = .551, p  $\leq$  .001). In Step 3, Guanxi (mediator variable) is shown to be significantly related to knowledge access (dependent variable). This is shown in the third model in Table 5.27 ( $\beta = .372$ , p  $\leq .01$ ). In this third regression model, both the independent variable and the mediator variable are included in the analysis simultaneously. In Step 4, it is shown that inclusion of resource acquisition (mediator variable) in the regression with complementarities (independent variable) reduces the influence of complementarities on knowledge access. In order to be able to claim complete mediation in this testing sequence, the effect of the independent variable should be zero when the mediator is included. In this analysis, complementarities still remain significant after the inclusion of the mediator ( $\beta = .344$ , p  $\le .01$ ). Therefore, a partial mediation has been identified. On the basis of this testing sequence, it can be claimed that Guanxi partially mediates the relationship between complementarities and knowledge access.

Table 5.27 Regression Tests of Hypotheses 18: Guanxi mediating Complementarities influence to informal monitoring

	Dependent variable			
	Knowledge access	Guanxi	Knowledge acces.	
Independent variable				
Complementarities	0.549***	0.551***	0.344**	
Guanxi (after signing contract)			0.372**	
Control variables				
Firm age	0.010	-0.044	0.027	
Firm Size (log)	-0.116	-0.092	-0.081	
Independent VC (dummy)	0.328**	0.544***	0.126	
Corporate VC (dummy)	-0.150	0.020	-0.157*	
University subsidiary VC (dummy)	-0.035	-0.045	-0.018	
Foreign VC (dummy)	0.189	-0.134	0.239***	
Model indices				
R <sup>2</sup>	.851	.786	.880	
Adjusted R <sup>2</sup>	.827	.753	.858	
F	35.85***	23.16***	39.57***	

<sup>\*\*\*</sup> $p \le 001$ , \*\*  $p \le 01$ , \* $p \le 05$ , ‡ $p \le 10$ , Hypothesized paths one-tailed tests, controls two tailed.

## 5.5 Integrated Structural Equation Model

This section presents the results from the test of the model integrating the previously tested sub-models. Path analysis is carried out using structural equation modelling.

### 5.5.1 Model Fit and Nested Model Testing

Following the procedure outlined in Chapter 4.4 describing the use of structural equation modelling in this study, we first examined the feasibility of the parameter estimates. The parameter-level examination indicates a good model fit. No correlations above 1.00, or negative variances were found (Byrne 2001:75). The determinant of sample covariance matrix was also positive definite. Standard errors were also reasonable and the direction and significance of the parameters

were according to the underlying theories and hypotheses in fifteen out of sixteen hypothesized parameters, also suggesting good fit of the model. These analyses should reveal potential severe violations in the model fit. Based on these analyses, the model appears to behave well. The parameter estimates are further discussed in later sections discussing the results of hypotheses testing.

Table 5.28 Goodness of fit statistics for the structural equation models

Model	$x^2$	df	p	Normed $x^2$	GFI	NNFI	CFI	AIC	PNFI
1 Null Model	442	36	.000	12.28	.275	.000	.000	460	.445
2 Hypothesized model	28.7	19	.071	1.51	.900	.955	.976	80.7	.095
3 Full mediation model I	29.4	20	.080	1.47	.899	.958	.977	79.4	.091
4 Full mediation model II	43.1	20	.002	2.154	.866	.898	.943	93.1	.142
5 Full mediation model III	30.5	20	.062	1.53	.894	.953	.974	80.5	.096

Full mediation model I: Direct path deleted between complementarities and informal monitoring. Full mediation model II: Direct path deleted between complementarities and knowledge access. Full mediation model III: Direct path deleted between complementarities and resource access. Normed Chi-square = Chi-square adjusted by degrees of freedom, GFI = Jöreskog and Sörbom's goodness-of-fit index, compares predicted squared residuals with obtained residuals, not adjusted by degrees of freedom; NNFI = Non-Normed Fit Index (Tucker and Lewis' index) compares proposed model to null model, adjusted by degrees of freedom; and CFI = compares proposed model to null model, adjusted by degrees of freedom; AIC = Akaike information criterion; PNFI = Parsimonious normed-fit index.

The next phase of the analysis is the examination of the model as a whole. To support the claim of model testing, a nested model approach recommended by Anderson and Gerbing (1988) was used. Five different nested models were estimated, and the fit statistics are provided Table 5.28. Goodness of fit statistics demonstrates hypothesized model (model 2), full mediation model I (model 3) and full mediation model III (model 5) all met the fit criteria. These three models of perfect model fit in the population are all rejected at the .05 level. The Chi-square tests indicate a significant difference between the hypothesized and observed covariance matrices. The Normed Chi-square statistics are within acceptable threshold limits--1.0-2.0 or 3.0 (Hair et al. 1998). Values very close to or above .90 on the goodness-of-fit index and non-normed fit index are also desirable (Bentler and Bonett, 1980). The hypothesized model achieved these confines. The comparative fit index values were over .974 exceeding the new strict criteria

of .950 thus indicating a good fit (Hu and Bentler 1999). Both the Akaike information criterion and parsimonious normed-fit index was relatively smaller among 5 models.

As hypothesized model (model 2), full mediation model I (model 3) and full mediation model III (model 5) all met the fit criteria, a nested model approach recommended by Loehlin (1987:62-67) was employed to assess the fit of the hypothesized model and to test its robustness by comparing it to other alternative models. Nested model tests are means of internally validating a hypothesized model by comparing the Chi-squares of models that differ in the number of paths hypothesized. Nested models can be derived from each other by adding or deleting paths. A significant difference in Chi-square indicates that the more complex model provides a better fit with the data (Steiger et al. 1985: 254).

The five nested models compared in the analysis are: (1) a null model, in which no relationships are posited; (2) the hypothesized model; (3) a full mediation model in which a direct path deleted between complementarities and informal monitoring; (4) a full mediation model in which a direct path deleted between complementarities and knowledge access; and (5) a full mediation model in which a direct path deleted between complementarities and resource monitoring. Table 5.29 summarizes the testing sequence employed.

Table 5.29 Nested model testing sequence and difference tests

More Parsimonious Model		Less Parsimonious Model	$\Delta x^2$	∆ df	p	Preferred
1 Null Model	VS	2 Hypothesized model	413.3	17	<.001	Model 2
3 Full mediation model I	vs	2 Hypothesized model	0.7	1	>.25	Model 2
4 Full mediation model II	vs	2 Hypothesized model	14.4	1	<.001	Model 2
5 Full mediation model III	vs	2 Hypothesized model	1.8	1	>.20	Model 2

In the testing sequence, the first comparison is the comparison between the hypothesized model and the null model. The goodness-of-fit statistics (Table 5.28)

and the nested model test (Table 5.29) indicate that the hypothesized model provides a significant better fit than the null model.

The second comparison is a robustness test testing the strength of the mediation effect of Guanxi mediating the complementarities effects to informal monitoring. In this comparison, the hypothesized model was compared to the full mediation model in which a direct path was deleted from the hypothesized model between complementarities and informal monitoring. The difference in Chi-square is 0.7. A table of Chi-square indicates that the critical value of Chi-square with 1 degree of freedom is 3.841 (p< .05), indicating that there was not significant difference between the hypothesized model and parsimonious model.

The third comparison is a robustness test testing the strength of the mediation effect of Guanxi mediating the complementarities effects to knowledge access. In this comparison, the hypothesized model was compared to the full mediation model in which a direct path was deleted from the hypothesized model between complementarities and knowledge access. The goodness-of-fit statistics (Table 5.28) and the nested model test (Table 5.29) indicate that the hypothesized model provides a significantly better fit than the parsimonious full mediation model II.

The fourth comparison is a robustness test testing the strength of the mediation effect of Guanxi mediating the complementarities effects to resource access. In this comparison, the hypothesized model was compared to the full mediation model in which a direct path was deleted from the hypothesized model between complementarities and resource access. The difference in Chi-square is not significant (p> .20).

Having tested all the relevant model alternatives, we conclude that the

hypothesized model (Model 2) provides the best fit and terminate the model testing. Figure 5-1 presents the diagram of the full mediation model I (Model 3) tested using structural equation modelling.

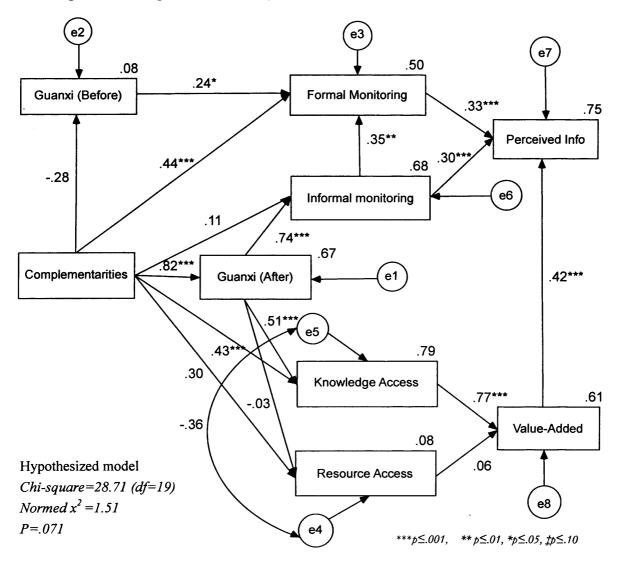


Figure 5-1 Structural equation-modelling results of the hypothesized integrated model

### 5.5.2 Path Analyses

Testing the fit of the hypothesized model and finding no signs of misspecification allowed testing of the hypotheses made in the hypothesized model. Table 5-30 presents the standardized maximum likelihood parameter estimates and their statistical significance levels for the hypothesized path model.

In the hypothesized model, sixteen relationships are tested. Eleven out of sixteen hypotheses received significant support from the empirical data.

Table 5.30 Structure equation modelling tests of hypotheses

Нуро	Hypothesis		otion of Path	Coefficient
Mode	el on Monitoring mechanisms			
Hl	Formal monitoring	<b>→</b> (+)	Perceived information	.33***
H2	Informal monitoring	<b>→</b> (+)	Perceived information	.30***
Mode	el on Value-added mechanisms			
Н3	Resource access	<b>→</b> (+)	Value-added	.06
H4	Knowledge access	<b>→</b> (+)	Value-added	.77***
Mode	el on the role of complementarities	s in moni	toring and Value-added	
H5a	Complementarities	<b>→</b> (+)	Guanxi before signing contract	28
H5b	Complementarities	<b>→ (+)</b>	Guanxi after signing contract	.82***
Н6	Complementarities	<b>→</b> (+)	Formal monitoring	.44***
H7	Complementarities	<b>→</b> (+)	Informal monitoring	.11
H8	Complementarities	<b>→ (+)</b>	Resource access	.30
Н9	Complementarities	<b>→ (+)</b>	Knowledge access	.43***
Mode	el on the role of Guanxi as a facili	tator in v	alue-added and monitoring mech	anism
H10	Guanxi before signing contract	<b>→</b> (+)	Formal monitoring	.24*
H11	Guanxi after signing contract	<b>→</b> (+)	Informal monitoring	.74***
H13	Informal monitoring	<b>→</b> (+)	Formal monitoring	.35**
H14	Guanxi after signing contract	<b>→</b> (+)	Resource access	03
H15	Guanxi after signing contract	<b>→ (+)</b>	Knowledge access	.51***
Mode	el on relationship between value a	dded ana	monitoring mechanism	
H18	Value-added	<b>→</b> (+)	Perceived information	.42***

<sup>\*\*\*</sup> $p \le 001$ , \*\*  $p \le 01$ , \* $p \le 05$ , hypothesized paths one-tailed tests

### Model on the Monitoring Mechanisms

The first set of hypotheses predicts the monitoring mechanisms through which venture capital investments may increase the perceived information accuracy and adequacy venture capitalist receives from portfolio companies. The first hypothesis (Hypothesis 1) predicts formal monitoring is positively related to perceived information accuracy and adequacy. This hypothesis received strong support from the data ( $\beta$  = .33, p  $\leq$  .001). Hypothesis 2 states that that informal monitoring is positively related to perceived information accuracy and adequacy.

This hypothesis received strong support from the data as well ( $\beta = .30$ , p  $\le .001$ ).

#### Model on the Value-added Mechanisms

The second set of hypotheses indicates the mechanisms through which venture capital investments may add value to portfolio companies. Hypothesis 4 states that that knowledge access was positively related to value-added. This hypothesis received strong support from the data ( $\beta$  = .77, p ≤ .001). Hypothesis 3 predicts resource access is positively related to value-added. This hypothesis didn't receive support from the data ( $\beta$  = .06, n.s.). We will discuss potential reasons for this surprising result in the discussion of the results in Chapter 6.

#### Model on the Role of Complementarities in Monitoring and Value-added

The third set of hypotheses concerns complementarities affecting monitoring and value-added mechanisms. The first hypothesis (Hypothesis 5) predicts the influences of complementarities on two different stages of Guanxi. Hypothesis 5a, which states that complementarities are positively related to Guanxi before signing contract, didn't receive support from the data ( $\beta = -.28$ , n.s.). We will discuss potential reasons for this surprising result in the discussion of the results in Chapter 6.1.1. Hypothesis 5b states that complementarities are positively related to Guanxi after signing contract. The data shows complementarities were significantly related to Guanxi after signing contract ( $\beta = .82$ , p  $\leq .001$ ).

The next two hypotheses predict the complementarities influencing two types of monitoring mechanism. Hypothesis 6 states that complementarities are positively related to formal monitoring. This hypothesis received strong support from the data ( $\beta = .44$ , p  $\le .001$ ). Hypothesis 7 states that complementarities are positively

related to informal monitoring. However, this hypothesis didn't receive support from the data ( $\beta$  = .11, n.s.). We will discuss potential reasons for this surprising result in the discussion of the results in Chapter 6.

Finally, Hypothesis 8 and 9 predict the complementarities influencing two types of value added mechanism. Hypothesis 9 states that complementarities are positively related to knowledge access. This hypothesis also received support from the data ( $\beta$  = .43, p ≤ .001). Hypothesis 8 states that complementarities are positively related to resource access. However, this hypothesis didn't receive support from the data ( $\beta$  = .30, n.s.). We will discuss potential reasons for this surprising result in the discussion of the results in Chapter 6.1.1.

## Model on the role of Guanxi as a facilitator in monitoring and value-added mechanism

The fourth set of hypotheses concerns Guanxi affecting monitoring and valued added mechanisms. The first hypothesis in this set of hypotheses (Hypothesis 10) states that Guanxi before signing a contract is positively related to formal monitoring. This hypothesis received support from the data ( $\beta$  = .24, p ≤ .05). Hypothesis 11 states that Guanxi after signing contract is positively related to informal monitoring. This hypothesis received strong support from the data ( $\beta$  = .74, p ≤ .001). hypothesis 13 states that informal monitoring is positively related to formal monitoring. This hypothesis received support from the data ( $\beta$  = .35, p ≤ .01).

The next two hypotheses predict the Guanxi after signing contract influencing two types of value-added mechanism. Hypothesis 14 states that Guanxi after signing contract is positively related to resource access. This hypothesis didn't

receive support from the data ( $\beta$  = -.03, n.s.). Hypothesis 15 states that Guanxi after signing contract is positively related to knowledge access. This hypothesis received support from the data ( $\beta$  = .51, p  $\leq$  .001).

#### Model on relationship between value added and monitoring

Finally, Hypothesis 18 predicts the value-added influencing the result of monitoring. Hypothesis 18 states that value-added activities increase venture capitalists perceived information's accuracy and adequacy from portfolio companies. This hypothesis received strong support from the data ( $\beta$  = .42, p  $\leq$  .001).

#### **Mediation Effects**

Hypothesis 12 predicts that Guanxi mediates the influence of complementarities on informal monitoring. The statistical results presented in Table 5.23 shows the Sobel's t (or z) value was sufficiently large and yielding a p-value of less than .01, indicating a significant mediation which means, in practice, the association between the complementarities and the informal monitoring has been significantly reduced by the inclusion of the mediating variable (Guanxi).

To determine a partial or full mediation for specific relationships, we followed the four steps discussed in the methods section for establishing mediation (Chapter 4.4.3). The statistical results are presented in Table 5.31. First, the independent variable (complementarities) was shown to be related to the mediator (Guanxi). Second, the mediator was shown to be related to the dependent variable (informal monitoring). Third, the relationship between the independent variable (complementarities) and the dependent variable (informal monitoring) was shown

to be insignificant when the mediator is accounted for. Thus, it appears that Guanxi fully mediates the relationship between complementarities and informal monitoring.

Table 5.31 Path analysis of Hypothesis 12

		· · ·		
Path description			Model 2	Model 3
Complementarities	<b>→ (+)</b>	Guanxi	.82***	.82***
Guanxi	<b>→ (+)</b>	Informal monitoring	.74***	.83***
Complementarities	<b>→ (+)</b>	Informal monitoring	.11	

<sup>\*\*\*</sup> $p \le 001$ , \*\* $p \le 01$ , \* $p \le 05$ ,

Hypothesis 16 predicts that Guanxi mediates the influence of complementarities on resource access. The results of the four steps mediation tests presented in Table 5.32 show there are not significant relationship between mediator (Guanxi) and dependent variable (informal monitoring).

Table 5.32 Path analysis of Hypothesis 16

Path description			Model 2	Model 4
Complementarities	<b>→ (+)</b>	Guanxi	.82***	.82***
Guanxi	<b>→ (+)</b>	Resource Access	03	.22
Complementarities	<b>→ (+)</b>	Resource Access	.30	

<sup>\*\*\*</sup> $p \le 001$ , \*\*  $p \le 01$ , \* $p \le 05$ ,

Hypothesis 17 predicts that Guanxi mediates the influence of complementarities on knowledge access. We followed the same four steps discussed earlier. The statistical results presented in Table 5.26 shows the Sobel's t (or z) value was sufficiently large and yielding a p-value of less than .01, indicating a significant mediation which means. in practice, the association between the complementarities and the knowledge access has been significantly reduced by the inclusion of the mediating variable (Guanxi). Furthermore, the regression test results presented in Table 5.27 indicate that Guanxi mediates the relationship between complementarities and knowledge access cannot be claimed that the mediation would be a full mediation.

To determine whether a partial or full mediation has occurred, we tested this hypothesis by examining the results of the nested model tests and then analyzing the specific relationships between the constructs. In the nested model tests (Table 5.29), the hypothesized mediation model (Model 2) provided a better fit than the alternative full mediation model in which a direct path was deleted to the hypothesized model between complementarities and knowledge access (Model 5). This result provides evidence in support of a partial mediating role of Guanxi in mediating the effects of complementarities. Furthermore, the path analysis of model 2 and model 5 (Table 5.33) also indentified a partial mediation as the association between the complementarities and the knowledge access is still significant after inclusion of the mediating variable (Guanxi). Thus, it appears that Guanxi partially mediates the relationship between complementarities and knowledge access.

Table 5.33 Path analysis of Hypothesis 17

Path description			Model 2	Model 3
Complementarities	<b>→ (+)</b>	Guanxi	.83***	.83***
Guanxi	<b>→</b> (+)	Knowledge access	.65***	.91***
Complementarities	<b>→</b> (+)	Knowledge access	.31**	
*** - 001 *:	+ - 01	* - 05		

<sup>\*\*\*</sup> $p \le 001$ , \*\* $p \le 01$ , \* $p \le 05$ ,

Table 5.34 provides further evidence of the critical role of Guanxi and complementarities in China. In this table, the standardized total effects of Guanxi and complementarities on all endogenous variables are estimated on the basis of the structural equation model results for the hypothesized model. The coefficients are relatively high for all endogenous variables.

Table 5.34 Standardized total effect

	Complementarities	Post-Guanxi	Pre-Guanxi
Perceived Information	0.693	0.468	0.079
Formal Monitoring	0.621	-	0.243

Informal Monitoring	0.709	0.737	-
Resource Access	0.278	-0.026	-
Knowledge Access	0.839	0.505	-
Value-added	0.666	0.39	-
Post-Guanxi	0.816	-	-
Pre-Guanxi	-0.28	-	-

<sup>\*\*\*</sup>p≤001, \*\*p≤01, \*p≤05,

## 5.6 Summary of the Results

Table 5.35 provides a summary of the statistical results of both regression analyses and structural equation modelling. All but one hypothesis are supported in both sets of analyses.

Table 5.35 Summary of the results

	Multiple	Structural
Hypothesis	Regression	Equation
	analysis	Modelling
Model on Monitoring mechanisms		
H1 Formal monitoring is positively related to perceived information	Supported	Supported
H2 informal monitoring is positively related to perceived information	Supported	Supported
Model on Value-added mechanisms		
H3 Resource access is positively related to value-added	Not significant	Not significant
H4 Knowledge access is positively related to valued-added	Supported	Supported
Model on the role of complementarities in Value-add and Monitoring		-
H5A Complementarities is positively related to Guanxi before signing contract	Not significant	Not significant
H5B Complementarities is positively related to Guanxi after signing contract	Supported	Supported
H6 Complementarities is positively related to formal monitoring	Supported	Supported
H7 Complementarities is positively related to informal monitoring	Supported	Supported
H8 Complementarities is positively related to resource access	Not significant	Not significant
H9 Complementarities is positively related to knowledge access	Supported	Supported
Model on the Role of Guanxi as a Facilitator in knowledge access and		
informal monitoring		
H10 Guanxi is negatively related to formal monitoring	Supported	Supported
H11 Guanxi is positively related to informal monitoring	Supported	Supported
H12 Guanxi mediates the positive relationship between complementarities and informal monitoring	Supported	Supported
H13 Informal monitoring is positively related to formal monitoring	Supported	Supported

H14 Guanxi is positively related to resource access	Not significant	Not significant
H15 Guanxi is positively related to knowledge access	Supported	Supported
H16 Guanxi mediates the positive relationship between complementarities and resource access	Not significant	Not significant
H17 Guanxi mediates the positive relationship between complementarities and knowledge access	Supported	Supported
Model on Relationship between Value Added and Monitoring mechanism		
H18 Value added is positively related to monitoring	Supported	Supported

### CHAPTER 6

### **DISCUSSION AND CONCLUSIONS**

#### 6.1 Discussion of the Results

This dissertation set out to analyze the relationship between venture capital investors and their portfolio companies in a Chinese business culture setting with the objective of identifying the primary monitoring and values added mechanisms and the factors influencing those mechanisms. In order to identify these monitoring and value-added mechanisms and the factors influencing those mechanisms, earlier research on relationships between venture capital investors and their portfolio companies and Chinese business culture was reviewed. As it was recognized that there is very little earlier research focusing on this topic, the literature review was expanded to cover other related and partly analogous types of inter-organizational relationships in Western countries. Review of earlier research on the research topic and several related fields of empirical research and identification of commonalities in the literature provided a solid basis for hypothesis development.

In addition to the review of empirical research on the research topic and related fields, the most relevant theoretical approaches were reviewed. These included asymmetric information and signalling theory, resource-based view, knowledge-based view, social capital theory, resource dependence perspective, agency theory, and transaction economics. These theories were summarized, their related empirical applications reviewed, and the critiques of these theories were discussed. Finally, the Chinese business culture, Chinese institutional environment and recent research on venture capital in developing countries were also reviewed.

All these theories were compared and their applicability to the present study was assessed. An extensive review of both empirical and theoretical literature relating to the research topic gave a solid basis for hypothesis development.

Building on these reviews of earlier empirical research and relevant theoretical approaches, theoretical models were built focusing on (1) two main forms of monitoring provided by venture capital investors; (2) two main forms of value-added provided by venture capital investors; (3) the effect of complementarities; (4) the role of Guanxi; and (5) value-added influencing the effect of monitoring. Together these five sub-models comprise an integrated model of the monitoring and value-added mechanisms and the factors influencing those mechanisms in relationships between technology-based firms and their venture capital investors.

These models were validated through contemporary survey data collected from the fund managers of venture capital firms which are based in mainland China. The models were tested using factor analysis and regression analysis. These models are the first theory-based, empirically validated models that examine the relationships between Chinese venture capital firms and their portfolio companies. Finally, an integrated model consisting of all the sub-models was tested using structural equation modelling. In the following chapters, the five sub-models are discussed.

The research answers the three research questions posed in chapter 1.2 by indentifying the key monitoring and value-added mechanisms and the factors influencing those mechanisms. The mechanisms are further discussed in the next chapter in the discussion of the model on the monitoring and value-added mechanisms. The factors influencing the monitoring and value-added mechanisms

are discussed in chapters 6.1.3, 6.1.4 and 6.1.5.

Based on the model of these monitoring and value-added mechanisms and the factors influencing those mechanisms, the present study also explains how venture capital investors should select investees and how should venture capital investors manage their relationship with investees. These normative recommendations are discussed in Chapter 6 (6.3 managerial implications).

### 6.1.1 Model on the monitoring mechanism

The model of the monitoring mechanisms posits that venture capital firms deal with information asymmetry primarily through two main mechanisms: formal monitoring and informal monitoring. Formal monitoring refers to the contractual mechanisms such as requirements for the provision of detailed and regular information and restriction on management's actions encoded in a contract and enterprise's Articles of Association/Corporate Charter. Informal mechanisms are derived from board representation and regular meetings between the venture capitalist and the entrepreneur (Mitchell, Reid and Terry, 1995). These monitoring mechanisms were predicted to be associated with the accuracy and adequacy of perceived information.

The paths between both formal and informal monitoring and the perceived information were statistically significant. But the structural equation-modelling analysis shows the total effects from informal monitoring on perceived information is much more intensive than that from formal monitoring (.611 vs .392). It is not a surprising result. Based on the institutional theory, Feng Zeng (2004) and Bruton et al. (2004) predicted that China's relatively weaker institutional and contracting environment should have made it difficult for investor to use contractual restriction alone to solve the agency problem efficiently and

venture capital monitoring is done much more through personal interactions with the entrepreneur who founds the firm. This study has provided empirical evidence to support previous theoretical prediction. Supporting the hypotheses of Feng Zeng (2004) and Bruton et al. (2004), this study found that the formal contract restriction alone could not significantly mitigate the information asymmetry between the principal and the agent, and the improvement of accuracy and adequacy of perceived information is made mainly through informal and non-rule based monitoring approaches. The present study also found both foreign and domestic independent venture capital firms conducted significantly more informal monitoring activities on their investees than the other types of venture capital firms.

#### 6.1.2 Model on the Value-added Mechanisms

The model of the value-added mechanisms posits that venture capital firms provide value-added to their portfolio companies primarily through two main mechanisms: resource access and knowledge access. Resource access refers to concrete resources such as distribution channels and production facilities that the portfolio company can access through its relationship with the venture capital investor. Knowledge access refers to organizational learning by the technology-based firm through its interaction with the venture capital investor and access to their knowledge base. These knowledge access mechanisms were in general shown to be associated with the value-added provision. All of the hypotheses regarding knowledge access mechanisms received support from the analyses.

While all the other hypotheses in the present study received support from the analyses, all the hypotheses related to resource access did not receive support from SEM analysis. The reason for this result is because concrete resources such as

distribution channels and production facilities can only be offered by corporate venture capital and university subsidiary venture capital which only accounted for about 20% of the total sample. 80% of the total sample venture capital firms simply did not possess these resources and had to rate the four resource access measurement items (namely, production facilities, technology, research and development and distribution channel) "totally not accessible". As these four measurement items were not related to any other construct measurement items, all the path coefficients associated with resource access in SEM were not significant.

Overall, the development of a consistent and theoretically grounded framework is a valuable contribution for the understanding of monitoring and value-added of venture capital as a consistent theory-based framework enables the theoretical explanations when and how these mechanisms work.

## 6.1.3 Model on the Role of Complementarities in Monitoring and Value-added

Contributing to a deeper understanding of the monitoring and value-added mechanisms of venture capital firm, the role of complementarities in monitoring and value-added model explains the factors influencing monitoring and value added within the relationship between venture capital and their portfolio companies.

Recognizing organizations as economic actors (although embedded in social context), the economic motivation is an important factor influencing the willingness to collaborate (Amit and Zott 2001, Brandenburg and Nalebuff 1996). Complementarities were argued to be related to economic benefits and therefore create an incentive for collaboration. Supporting this hypothesis, complementarities between the venture capital investor and the portfolio company

were significantly positively related to Guanxi after signing a contract, formal monitoring and knowledge access.

Building on the asymmetric information theory (Gompers, 1995; Sahlman, 1990), this model demonstrates the role of complementarities influencing the usage of rigorous terms in a formal contract. Building on the agency theory (Gompers, 1995; Lerner, 1995), this model also demonstrates the role of complementarities enhance informal monitoring and this influence was fully mediated by Guanxi. Similarly, building on the knowledge-based view (Lane and Lubatkin 1998), the model also indicates the role of complementarities influencing knowledge access. The relationship between complementarities and knowledge access was found significant but the effect was only partially mediated by Guanxi. Finally, building on the resource-based view, this model was designed to examine the role of complementarities as an enabler of value creation through resource sharing (Rothaermel and Deeds 2001, Rothwell 1989, Rothwell and Zegweld 1982, Teece 1986). But the relationship between complementarities and resource access was not significant due to the reason mentioned in chapter 6.1.2.

### 6.1.4 Model on the Role of Guanxi in Monitoring and

#### Value-added

Recognizing the problems of information asymmetry and transferring valuable complementary resources and knowledge over organizational boundaries, the model drew from social capital theory (Nahapiet and Ghoshal 1998, Tsai and Ghoshal, and Yli-Renko et al. 2001a) and demonstrated the important role of Guanxi in facilitating inter-organizational information sharing, knowledge learning and resource access.

Guanxi is widely seen as crucial to business relationship in China, where

important business interactions are rarely conducted between strangers. Guanxi, which relies on social capital drawn from personal contacts, bridges critical information gaps and engender favours based on trust or mutual benefit. Once established, it can substitute for and even override institutional or legal guarantees common in the West.

Guanxi can be vital as a source of information and as a means of monitoring or value-added. It can shape everything from deal sourcing to exit options (Ahlstrom and Bruton, 2007). In this study, Guanxi was strongly positively related to formal monitoring, informal monitoring, knowledge access and resource access in the investment relationship involving venture capital and portfolio companies. Providing support for the hypotheses, Guanxi was shown to mediate the influence of complementarities on informal monitoring and knowledge access. Finally, it was shown that foreign venture capital have closer Guanxi with their portfolio companies than domestic venture capital in deal negotiation period. After signing a contract, both foreign and domestic independent venture capital firm have similar levels of Guanxi with the investees.

## 6.1.5 Model on the relationship between value added and monitoring

This model builds on the earlier research on agency theory, resource-based view, knowledge-based view and inter-organizational relationship. Primarily, it seeks to explain the interaction between value-added and monitoring mechanism. The associated hypotheses in the present study received strong support from the analyses. The value added was significantly positively related to the effect of monitoring—accuracy and adequacy of perceived information. This finding has noteworthy managerial implications for venture capital firm operating in mainland China. Value added could be a powerful monitoring mechanism to relieve the

agency problem in transitional economies where the institutional and contracting environment is relatively weak. In particular, the present research demonstrated independent venture capital firms offered significantly more value-added to their portfolio companies. As a result, they perceived significantly more accurate and adequate information from their investees.

Overall, the model has extended the understanding of the factors influencing monitoring mechanism. The model integrates monitoring and value-added mechanism and predicts how various factors are influencing the accuracy and adequacy of perceived information.

## 6.2 Theoretical and Empirical Contributions of the Dissertation

The present study makes several theoretical and empirical contributions to the literature on venture capital in transitional economy and inter-organizational relationships in general. In the following, these contributions are briefly discussed: firstly from the perspective of venture capital research in transitional economy and secondly from the perspective of research on inter-organizational relationships in general.

# 6.2.1 Contributions to the Literature on Venture Capital in transitional economy

(1) The first rigorous empirical analysis of the relationships between venture capitalists and technology-based firms in a transitional economy. One of the key contributions of the present study relates to the observation made earlier that there has been an important research gap in the rigorous empirical research focusing on the relationships between venture capital investors and technology-based firms in

transitional economies. The few studies (Gompers and Lerner 1998, Kelley and Spinelli 2001, and Maula and Murray 2000a, 2000b) have relied on secondary data and therefore had limitations in creating a more thorough understanding of the dynamics of these relationships. Most existing research has taken place in relatively stable Western economies. It follows that inter-organizational relationship in transitional economies such as Eastern Europe, the former Soviet republics, and China may embody more useful social capital that can compensate for these countries' lack of market supporting institutions such as transparent laws and regulations (Peng and Heath, 1996). By 1) building a theoretically grounded model of the monitoring and value-added mechanisms, which incorporates the factors affecting these mechanisms in transitional economy; 2) collecting primary data from the fund managers of venture capital based in mainland China; and 3) then statistically testing the hypotheses, the present study has contributed to providing empirical support for previous theoretical venture capital research on Guanxi, monitoring and value-added in a transitional economy setting and giving a deeper understanding of the venture capital investors's relationship with their portfolio companies in a transitional economy.

(2) Comprehensive analysis of monitoring and value-adding mechanisms and the factors influencing them. The present study builds on the earlier research on venture capital and provides theory-based and empirically tested explanations for earlier suggestions that venture capitalists use a variety of formal and informal mechanism to mitigate agency risk (Mitchell et al., 1995; Sapienza and Korsgaard, 1996; Steier and Greenwood, 1995; Sweeting, 1991) and offer potential value-added benefits for start-up companies (Gompers and Lerner 1998, Maula and Murray 2000a). Obtaining primary data from the fund managers of venture capital based in mainland China, the present study has been able to get inside the 'black box' of how venture capital mitigates agency risk and how venture capital

adds value to portfolio companies. Employing this primary data, the present study has been able to test the roles of different monitoring and value-adding mechanisms and the factors influencing these mechanisms, especially Guanxi, thus creating an enhanced understanding of the monitoring and value-added processes in venture capital investment in a transitional economy.

## 6.2.2 Contributions to the Literature on Inter-organizational Relationships

In addition to contributing to the scarce literature on venture capital in transitional economies, the present study makes more general contributions to the wider body of literature on inter-organizational relationships.

(3) Multi-theoretic framework of the mechanisms of monitoring, knowledge transfer, resource sharing, and value creation in inter-organizational relationships. The study contributes to the research on inter-organizational relationships by developing a multi-theoretic framework of the monitoring and value added mechanisms in inter-organizational relationships and the factors influencing those mechanisms.

Inter-organizational relationships have been researched from many different theoretical perspectives. While focusing on one theory would help understand how that specific theory works, a multi-theoretic approach is required to understand the complex phenomena related to inter-organizational relationships (Gulati 1998, Lado et al. 1997, Osborn and Hagedoorn 1997, Park et al. 2001, Smith et al. 1995). Two of the underlying bases of the present study are the asymmetric information and resource-based view (Akerlof, 1970, Barney 1991, Penrose 1959, Peteraf 1993). This perspective predicts that resource complementarities are an important factor influencing monitoring effect and value creation in inter-organizational

alliances (Hsu, 2004, Das and Teng 2000, Hitt et al. 2000, Teece 1986). The resource-based view and resource dependence perspective predict that resource access via inter-organizational relationships is important for new ventures (Das and Teng 1998, Jarillo 1989, Park et al. 2001, Pfeffer and Salancik 1978). Knowledge-based view predicts the importance of knowledge access as one of the value creating mechanisms in inter-organizational relationships (Lane and Lubatkin 1998).

Based on the resource-based view and asymmetric information, Hsu (2004) argued that entrepreneurs are willing to accept more rigorous contract terms in order to form a partnership with venture capital firm with better reputations and resource. Similarly, the expectation of reciprocal benefits through combining complementary resources collaboratively enhances the entrepreneurs' willingness to accept more informal monitoring activities and disclose more accurate and adequate information to their venture capital investors. On the other hand, knowledge-based views are also used to recognize the problems of transferring knowledge (especially tacit knowledge) over organizational boundaries. Social capital (Guanxi in the Chinese context) has been found to be an important facilitator of resource and knowledge exchange (Nahapiet and Ghoshal 1998, Tsai and Ghoshal 1998, Yli-Renko et al. 2001a, Fried and Hisrich, 1995, Bruton 2003).

The present study has developed a multi-theoretic framework of monitoring, knowledge transferring, resource sharing, and value creation mechanisms and the factors influencing these mechanisms in inter-organizational relationships between venture capital and investees and tested it in the context of transitional economy. Despite the specific empirical context of transitional economy, the predicted relationships are likely to apply to some extent to inter-organizational relationships in other type of economies because the model has been built on the theories tested

in multiple contexts and combines them after an examination of the commonalities and differences between theories in terms of predicted relationships. The result of this work is a rather comprehensive framework explaining monitoring and value added in inter-organizational relationships, particularly in the Chinese cultural setting, but one which is also reasonably applicable to other cultural contexts involving inter-organizational relationships between venture capital and their investees.

- (4) Contributions to the literature on agency theory in inter-organizational relationships. Contributing to the literature on the agency theory in inter-organizational relationship, the present study integrates the agency theory, asymmetric information, resource-based view, and social capital theory arguments to see how formal contract negotiation and informal monitoring activities are influenced by complementarities directly or through Guanxi, even through value added activities. From organizational economics, the present study adopted the role of expectation of reciprocal benefits influencing the investees' willingness to accept more rigorous monitoring requirements and disclose more accurate and adequate information to investor. This combination of the agency theory with other theories has been used in recent research on venture capital (Hsu, 2004). By integrating monitoring and value added mechanism model, we examined simultaneously these two mechanisms' influence on the elimination of agency risk and provided empirical support for the previous theoretical research on Chinese venture capital (Feng Zeng, 2004; Bruton et al., 2004).
- (5) Contributions to the literature on resource and knowledge access in inter-organizational relationships. Contributing to the research on resource and knowledge access in inter-organizational relationships, the present study integrates the resource-based view which argues the importance of complementary assets for

value created in the inter-organizational relationship with other relevant perspectives. From organizational economics, the present study adopted the role of potential economic benefits influencing the motivation for collaboration. This combination of the resource-based view with other theories has been advocated in research on inter-organizational relationships (Das and Teng 2000:55).

- (6) Contributions to the literature on Guanxi (and the social capital theory in general). From the social capital perspective, the resource and knowledge access model adopted the idea of Guanxi as a facilitator of resource and knowledge access. In doing so, the present study contributes to the existing literature on Guanxi and inter-organizational knowledge transfer by providing further empirical validation for the recent research which suggests the importance of Guanxi in influencing business relations in China (Ahlstrom and Bruton, 2000; Jeng 2000; Liu and Zhang, 2006; Peng 2002; Peng 2005; White 2005). As an important contribution to the literature on Guanxi, the present study has also demonstrated that Guanxi is driven by the effort to mitigate agency risk as well as by the motivation to acquire potential benefits through collaboration. By arguing theoretically and demonstrating empirically the importance of complementarities as a prerequisite for the successful build-up of Guanxi and subsequent formal and informal monitoring, knowledge and resource access, the present study extends the previous understanding and applicability of Guanxi and its link to other theoretical frameworks.
- (7) Contributions to empirical testing of theories in interorganizational relationships. Much of the recent research on the influence of interorganizational relationships on the performance of new ventures employed primarily count-measures with relatively few focusing on the characteristics of partners and relationships (DeCarolis and Deeds 1999, Deeds and Hill 1996, Rothaermel and

Deeds 2001, Shan et al. 1994, Wang et al. 2001). However, some authors have recently argued that the characteristics of the partners and relationships may be much more important than the mere numbers of partners (Stuart et al. 1999, Stuart 2000). Some recent research has suggested that focusing on dyadic level on the relationships with the most important constituencies of the new firms would help to create a better understanding of the influence of interorganizational relationships on their performance (Galunic and Moran 2000, Lane and Lubatkin 1998, Stuart 2000, Yli-Renko et al. 2001a).

Employing this strategy, the present study has been able to gather rich data from the fund managers of Chinese venture capital firms concerning relationships with their technology-based portfolio companies. The present study has extended the understanding on the role of interorganizational relationships by arguing and demonstrating the influence of this relationship on monitoring and value-added mechanisms.

## 6.3 Managerial Implications

The findings of the present study have several implications for venture capitalist and entrepreneurs on monitoring, value-added, eliminating agency risks and managing Guanxi. These implications are briefly discussed in the following chapters.

## 6.3.1 Implications for Venture Capital Investors

#### Investee Selection

The findings of the present study imply that complementarities between the venture capital investor and the portfolio company are a crucially important success factor and a key determinant of value creation. Given that complementarities were found to be an important structural factor influencing the

benefits available from the relationship, complementarities should always be considered by the venture capitalists when considering making investment. The existence and extent of complementarities, therefore, should be explicitly studied during the due diligence process. The success of investment is not only on the basis of the resources investee control themselves, but additionally on the basis of resources available through relationships with venture capital investors.

What complementary resources should venture capitalists look for when they consider an investment in China? One of the key success factors for many Chinese ventures is the practical knowledge and understanding of local business culture. Venture capitalists need to combine their managerial and financial knowledge with entrepreneurs' understanding of local constraints and opportunities to develop business models that work in the Chinese context.

Recent experience shows that business models from other culture setting can be successfully adapted for China, if the entrepreneurs truly understood the contextual differences. For example, TaoBao.com, the successful Chinese online-auction company, was inspired by ebay.com but modified the business model for Chinese customers. TaoBao had 70% of the Chinese auction market for the first six months of 2007, compared with eBay's 26%, according to China Internet Network Information Centre, a quasigovernmental agency. No wonder, due to the difference of local custom or peculiarity, most popular non-Chinese websites do not have official Chinese versions. That leaves plenty of room for Chinese enterprising start-ups transplant the ideas and localise them to suit Chinese tastes. But investors also have to be much more discriminating. There are over 200 YouTube like video-sharing website in China, about 10% of them backed by venture capital (The Economist, 15<sup>th</sup>-21<sup>st</sup> September 2007). Not surprisingly, most of them will go liquidation in just few years as the video-sharing market is so

saturated and competition is extreme high in China.

In China, investors are finding that success does not necessarily require breakthrough technology — it can be achieved just as well by excelling at the application of technology. Given that, an entrepreneur with good knowledge and understanding of local business culture setting can be seen as especially valuable complementarities for venture capitalists, especially for foreign venture investors.

#### Managing Relationships (Guanxi)

The present study identified Guanxi as a key facilitator of monitoring and valued-added mechanisms. The finding that Guanxi mediates the benefits from complementarities and greatly facilitates informal monitoring and knowledge access has implications for venture capitalists in managing their relationships with investees. This finding suggests that Guanxi is an important lever that the venture capital can use to obtain more accurate and adequate information from their relationships with investees. While it was shown that the complementarities have a significant catalyzing role for Guanxi after signing a contract, the development of close Guanxi is recommended for the venture capitalist in China, especially those who have complementary resources.

Previous research has shown that Chinese business men/women are much less reliant on contracts and institutions and place far greater emphasis on personal relationships. As such, Guanxi is a critical element of conducting business in China (Davison and Ou, 2008). This research has produced confirmatory results for Guanxi's significant effects on information transferrence, monitoring and value creation. The present study found that the better Guanxi between the venture capital and the entrepreneur before signing a contract, the more likely the investee to be receptive of the usage of contract covenants and to accept attached terms and conditions, which in turn use more formal warrants. Venture capitalist may want

to maintain a close Guanxi with entrepreneurial team to improve multi-understanding and ease the distrust between the two parties.

After signing a contract, the findings of the present study imply that closer Guanxi provided venture capitalists with better access to desired information and ensure its accuracy. Because the quality of information obtained through informal monitoring depends on the resources committed to this activity (Harris and Raviv, 1979). And the resources committed to monitoring depend on how well established the relationship is between the two parties. For the venture capitalist who wants to aggregate accurate information, they must develop a high level of trust between the venture capitalist and the entrepreneur, in which case the venture capitalist is seen not just as an investor but also as a trusted advisor.

#### **Monitoring**

Many researchers argued the monitoring of the firm is done much more frequently through personal interactions with the entrepreneur who founds the firm in China. This study has provided the first empirical evidence to support previous theoretical prediction. The structural equation-modelling analysis shows the total effects from informal monitoring on perceived information is much more intensive than that from formal monitoring. The difficulties involved in monitoring a firm are further magnified due to China's relatively weaker institutional and legal system as identified in Chapter 2. Venture capitalists in China are recommended to maintain appropriate vigilance to ensure that the firm is performing as desired. Venture capitalists may need to send people to a firm to count things and to double check that things are generally going smoothly, irrespective of what the accounting data is saying. Foreign venture capitalist should be cautioned against maintaining the same number of investments as in the North American or West European market because of the intensive monitoring and assistance these firms typically need.

#### Value-added

Beyond providing financial capital, venture investors are typically expected to add value to their investments. China is no exception. The statistical analysis in this study shows venture capital firms in China provide value-added to their portfolio companies. We also found knowledge access offered by foreign venture capital firm was significantly higher than the base group—domestic venture capital firm and corporate venture capital offered significantly more resource access to their portfolio companies among several different types of venture capital firms. However, it is a big challenge for venture capitalists to add value to their portfolio companies.

Like their western counterparts, venture investors in China add value by screening and recruiting management team members; helping companies navigate national and global markets in search of capital and customers; maintaining financial controls; and identifying ways to improve productivity and achieve lower costs. Not surprisingly, attempts to add value often lead to conflicts with entrepreneurs, who view such involvement as interference in their managerial prerogatives. Venture investors must rely heavily on their Guanxi to mediate these conflicts and delivery value-added.

Finally, the way venture capitalists provide value-added in China is different than in the West. In the US, advice provided to CEOs of funded firms is often very direct and may occur in regular interactions (Fried and Hisrich, 1995). However, in China the venture capitalist must deal appropriately with the rather formidable cognitive institution known as *minzi*—face. Its relatively greater importance in a Chinese-based culture is widely recognized (Bond, 1988). Venture capitalists can advise managers but in a manner that allows the managers to maintain their 'face'.

#### Elimination of Agency Risk

For years, venture capitalists complained about the incomplete and high agency risk in transitional economies which increase the cost of premature termination of investment projects. The findings of the present study imply that both complementarities and Guanxi are the key determinant of effective elimination of agency risk. It is expected that entrepreneurs are willing to accept more rigorous formal contract terms and informal monitoring requirement in order to form a partnership with right venture capital firm and disclosure more accurate and adequate information to an investor that has good Guanxi with them.

Furthermore, this study found that value added mechanism is positively related to the effect of monitoring—accuracy and adequacy of perceived information. The standardized total effects from value added to the accuracy and adequacy of perceived information is .42 (p< .001) that indicates value added is a powerful monitoring mechanism to relieve the agency problem. This finding is in line with a strong social norm in Chinese society called renqing (Reciprocal favour). The rules of reciprocal favour require the recipient who has received the favour to return the favour as soon as the opportunity arises (Hwang 1987). It would be very hard for entrepreneur to refuse disclosure his information after receiving helping from venture capitalists. This finding has noteworthy managerial implications for venture capital firm in transitional economies where the institutional and contracting environment is relatively weak.

### 6.3.2 Implications for Entrepreneurs

The findings of the present study also have useful implications for entrepreneurs.

#### Investor selection

As discussed before, entrepreneurs must make conscious choices about who

provides capital and most importantly what value they can add in addition to capital. The empirical data demonstrated that there are significant differences in the value-added providing from venture capital investors. The findings of the present study imply that complementarities are a key determinant of the potential economic value creation. Therefore, entrepreneur should select venture capital investors on the basis of their ability to provide complementary support and advice in their respective areas of strength.

#### Role of Guanxi

The finding of the present study indicate that Guanxi are an important determinant of value-added provided by venture capital investors for their portfolio companies. This finding suggests that Guanxi is an essential tool that the entrepreneurs can use to obtain greater value-added from venture capital investors. It is up to the management to interact with the venture capital investors and reap the benefits from the association. Therefore, active relationship management is recommended for the entrepreneurs.

## 6.4 Limitations of the Study

There are no studies without limitations. Some of the limitations of the present study and the implications of these limitations are discussed in this section.

Cross-sectional nature of the study. Even though this study combines both survey data and secondary data collected at different times, the nature of the study is essentially cross sectional. This design limits the opportunities for claiming causalities in the identified relationships purely on the basis of empirical findings. However, the hypotheses were developed on the basis of received theories and empirical research, thus improving the validity of the results. Despite the simultaneous data collection for many of the variables, some of these variables are

such that causalities are fairly clear (such as Guanxi influencing knowledge access and not vice versa).

Focus on one side of the dyadic relationships. This study focused on the dyadic relationships between the venture capital firm and its portfolio companies. Nevertheless, the dyadic relationships were examined only from the venture capital perspective. Simultaneous research of the relationships from both the entrepreneur and corporate investor perspectives would provide additional insights, or at least additional factors to be considered. However, the practical implementation of such a study would have been difficult or impossible because of the inherent reduction in the sample size and increase in time and costs (Mohr and Spekman 1994, Yli-Renko et al. 2001a). Providing validity for the measurement from one side of the dyad, Sapienza (1992) and Sapienza and Gupta (1994) demonstrated a very high similarity in answers regarding value-added provided by venture capitalists from both venture capitalists and entrepreneurs.

Use of primarily perceptual measures. One of the limitations of this study is that it employs primarily perceptual measures. However, this strategy has been intentionally chosen in order to examine issues where objective measures are not available. The use of survey-based measures has recently been warranted (Das and Teng 2000:53). The reliability of perceptual measures in has been shown to be good in many of the studies examining analogous situations such as value-added in venture capital (Sapienza 1992, Sapienza and Gupta 1994), performance of joint ventures (Geringer and Hebert 1989, 1991, Lyles and Salk 1996), and performance in vertical supplier-customer relationships (Anderson and Narus 1990, Heide and John 1990, Mohr and Spekman 1994, Yli-Renko et al. 2001a). The use of perceptual measures in many of the studies has been based on the notion that success is determined, in part, by how well the partnership achieves the

performance expectations set by the partners (Anderson and Narus 1990, Mohr and Spekman 1994). Increasing the reliability and validity of the perceptual measures in the present study, the constructs have been operationalized using theoretically based and, in many cases, previously validated multi-item scales, and tested for inter-item reliability (Nunnally 1978), and convergence and divergence validity using confirmatory factor analysis.

Increasing the reliability and validity of the perceptual measures in the present study, the constructs have been operationalized using theoretically based and, in many cases, previously validated multi-item scales, and tested for inter-item reliability (Nunnally 1978), and convergence and divergence validity using confirmatory factor analysis.

The use of perceptual measures has also clear benefits in research examining the performance implications of certain types of interorganizational relationships. Separating performance implications resulting from specific interorganizational relationships is difficult without primary data focusing on those relationships. Use of secondary data might be problematic because performance differences in cross sectional studies are always subject to unobserved heterogeneity and selection bias. Unobserved heterogeneity refers to the potential unobserved factors influencing the performance differences between firms. Selection bias refers to the potential problem that higher potential ventures are likely to attract better partners. The use of primary data focusing on the processes occurring in specific dyads is likely to suffer less from the above-mentioned problems.

Overall, the present dissertation is the first study to develop and empirically validate a comprehensive model on the monitoring and value-added mechanisms and the factors influencing these mechanisms in the relationships between

technology-based new firms and their venture capital investors. In addition to contributing to the emerging literature on venture capital, the present study also contributes to a wider body of literature on interorganizational relationships and has implications both for researchers and practitioners regarding monitoring and value creation in interorganizational relationships.

#### References

- 1998 Guide to Venture Capital in Asia, Asian Venture Capital Journal, AVCJ Group Ltd., Hong Kong.
- 2003 Guide to Venture Capital in Asia, Asian Venture Capital Journal, AVCJ Group Ltd., Hong Kong.
- 2005 Guide to Venture Capital in Asia, Asian Venture Capital Journal, AVCJ Group Ltd., Hong Kong.
- 2006 Guide to Venture Capital in Asia, Asian Venture Capital Journal, AVCJ Group Ltd., Hong Kong.
- 2007 Guide to Venture Capital in Asia, Asian Venture Capital Journal, AVCJ Group Ltd., Hong Kong.
- Aaker, D., and Day, G., 1990. Marketing Research, 4th Edition, John Willey and Sons, Inc., NY.
- Aaker, DA, Kumar, V and Day, GS, 2001, Marketing Research, John Wiley and Sons, USA
- Adler N., 1991. International Dimensions of Organizational Behavior, Kent Publishing, Boston, MA.
- Adler PS, Kwon S-W. 2000. Social Capital: The Good, The Bad, and The Ugly. In Knowledge and Social Capital: Foundations and Applications. Lesser EL (ed). Butterworth-Heinemann: Boston, MA: 89-115.
- Admati A, Pfleiderer P. 1994. Robust Financial Contracting and the Role of Venture Capitalists. Journal of Finance 49: 371-402.
- Aghion P and Bolton P, 1992. An "incomplete contracts" approach to financial contracting, Review of Economic studies 59, 473-494
- Aguinis H, Pierce CA. 1999. Improving the Power of Moderated Multiple Regression to Estimate Interaction Effects. Research Methods Forum 4.
- Ahlstrom, D. and Bruton, G. 2001. Learning from successful local private firms in China: establishing legitimacy, Academy of Management Executive, Vol. 15 No. 4, pp. 72-83.

- Ahlstrom, D., Young, M. and Nair, A. 2002. Deceptive managerial practices in China: strategies for foreign firms, Business Horizons, Vol. 45 No. 6, pp. 49-59.
- Akaike H. 1987. Factor Analysis and AIC. Psychometrika 52(3): 317-332.
- Akelof GA. 1970. The Market for Lemons: Quality Uncertainty and the Market Mechanism. Quarterly Journal of Economics 84(3): 488-500.
- Albaum, G., 1997. The Likert Scale Revisited An Alternate Version, Journal of the Market Research Society, (39), 2, Pp. 331 348.
- Aldrich HE, Auster ER. 1986. Even Dwarfs Started Small: Liabilities of Age and Size and Their Strategic Implications. In Research in Organizational Behavior Cummings LL, Staw BM (eds). JAI Press: Greenwich, CT: 165-198.
- Aldrich HE, Fiol CM. 1994. Fools Rush In? The Institutional Context of Industry Creation. Academy of Management Review 19(4): 645-670.
- Aldrich HE, Pfeffer J. 1976. Environments and Organizations. Annual Review of Sociology 2: 79-105.
- Allen F, Faulhaber GR. 1989. Signaling by Underpricing in the IPO Market. Journal of Financial Economics 23: 303-323.
- Allen, F., Qian, J. and Qian, M., 2002. Law, finance, and economic growth in China, working paper No. 02-44, The Wharton School, University of Pennsylvania, Philadelphia, PA.
- Allison, P.D., 1999. 'Multiple Regression', Sage Publications, California.
- Almeida P, Dokko G, Rosenkopf L., 2001. Startup Size and the Mechanisms of External Learning: Increasing Opportunity and Decreasing Ability? Research Policy.
- Almus, M. and Nerknger, E.A., 1999. Growth of New Technology-based Firms: Which Factors Matter?, Small Business Economics, 13, (2), PP. 141 154.
- Al-Sudairy, M., 2000. Use of EDI in the Retail Sector of Saudi Arabia, Un-published PhD Thesis, University of Leicester, UK.
- Alter M, Buchsbaum L., 2000. Corporate Venturing: Goals, Compensation and Taxes. In The Corporate Venturing Directory and Yearbook. Barry D (ed). Asset Alternatives, Inc.: Wellesley, MA: 25-29.

- Alvarez SA, Barney JB., 2001. How Entrepreneurial Firms Can Benefit from Alliances with Large Partners. Academy of Management Executive 15(1): 139-148.
- Amason AC., 1996. Distinguishing the Effects of Functional and Dysfunctional Conflict on Strategic Decision Making: Resolving a Paradox for Top Management Teams. Academy of Management Journal 39: 123-148.
- Amit R, Glosten L, Muller E., 1990. Does Venture Capital Foster the Most Promising Entrepreneurial Firms? Californian Management Review 32(10): 102-111.
- Amit R, Schoemaker PJH., 1993. Strategic Assets and Organizational Rent. Strategic Management Journal 14: 33-46.
- Amit R, Zott C., 2001. Value Creation in e-Business. Strategic Management Journal 22: 493-520.
- Amit, R., Brander, J., Zott, C., 1998. Why do venture capital firms exist? Theory and Canadian evidence, Journal of Business Venturing 13, 441–466.
- Anand, A.L., Johnston, D., Peterson, G., 1999. Canadian Securities Regulation—Cases, Notes and Materials. Butterworths Canada, Markham, Ontario.
- Anastasi, A., 1988. Psychological testing. New York, NY: Macmillan.
- Anderson JC, Gerbing DW. 1988. Structural Equation Modeling in Practice: A Review and Recommended Two-Step Approach. Psychological Bulletin 103(3): 411-423.
- Anderson JC, Narus JA., 1990. A Model of Distributor Firm and Manufacturer Firm Working Partnerships. Journal of Marketing 54: 42-58.
- Anderson, B.J., 1994. Venture Capital and Securities Market Development in Malaysia: The Search for a Functioning Exit Mechanism', Wisconsin International Law Journal, 12, (1), pp.1-28.
- Argote L., 1999. Organizational Learning: Creating, Retaining and Transferring Knowledge. Kluwer Academic Publishers: Norwell, MA.
- Armstrong JS, Overton T., 1977. Estimating Nonresponse Bias in Mail Surveys. Journal of Marketing Research 14: 396-402.
- Armstrong, J. Scott. 1970. How to avoid exploratory research. Marketing Papers. Available at: http://works.bepress.com/j\_scott\_armstrong/30

- Aroian, L. A., 1944/1947. The probability function of the product of two normally distributed variables. Annals of Mathematical Statistics, 18, 265-271.
- Arrow, K., 1962. Economic welfare and the allocation of resources for invention. In: Nelson, R. (Ed.), The Rate and Direction of Inventive Activity. Princeton Univ. Press, Princeton, NJ, pp. 609–626.
- Arthur WB., 1988. Competing Technologies, An Overview. In Technical Change and Economic Theory. Dosi G, Freeman C, Nelson R, Silverberg G, Soete L (eds). Pinter: London.
- Artz KW, Ireland RD, Hitt MA., 1999. International Diversity by Entrepreneurial Firms: Cooperative Relationships, Core Competencies and Performance. Frontiers of Entrepreneurship Research. Babson College: Wellesley, MA.
- Asian Development Outlook 2003, the Asian Development Bank, the Oxford University Press.
- Asian: Uninspired and Cautious, Asia Pacific Venture Capital 2002 Yearend Report, News Release by Thomson, www.thomsonfinancial.com
- Audretsch DB. 2001. Strategic Research Linkages and Small Firms. In Strategic Research Partnerships: Proceedings from an NSF Workshop. National Science Foundation, Division of Science Resources Studies: Arlington, VA.
- Autio E, Garnsey E. 1997. Early Growth and External Relations in New Technology-Based Firms. Paper presented at the 42nd ICSB World Conference.
- Autio E, Sapienza H, Almeida, J. 2000. Effects of Time to Internationalization, Knowledge Intensity, and Imitability on Growth. Academy of Management Journal 43(5): 909-924.
- Autio E, Yli-Renko H, Salonen A. 1997. International Growth of Young Technology-Based Firms: Resource-Based Network Model. Journal of Enterprising Culture 5(1): 57-73.
- Autio E. 2000. Growth of Technology-Based New Firms. In Handbook of Entrepreneurship. Sexton D, Landström H (eds). Blackwell Publishers: Oxford: 329-347.
- Avolio BJ, Yammarino FJ, Bass BM. 1991. Identifying Common Methods Variance with Data Collected from a Single Source: An Unresolved Sticky Issue. Journal of Management 17: 571-587.

- Aylward, A., 1998. Trends in venture capital finance in developing countries, IFC discussion paper No. 36, The World Bank, Washington, DC.
- Babbie, E., 1973. Survey Research Methods', Wadworth Publishing Company, USA.
- Backholm A., 1999. Corporate Venturing as a Tool for Innovative R&D: The Effects of Social Capital, Knowledge Relatedness, and Governance Mechanisms in Venturing Success. Paper presented at the R&D Management Conference 2000.
- Backholm A., 1999. Corporate Venturing: An Overview. Helsinki University of Technology, Institute of Strategy and International Business. Working Paper Series 1999|1.
- Backman, M., 1995. Overseas Chinese Business Networks in Asia, Wiley, Singapore.
- Badaracco JL Jr., 1991. The Knowledge Link How Firms Compete Through Strategic Alliances. Harvard Business School Press: Boston, MA.
- Bagozzi RP, Yi Y, Phillips LW., 1991. Assessing Construct Validity in Organizational Research. Administrative Science Quarterly 36: 421-458.
- Baker, M., Gompers, P., 1999. Executive ownership and control in newly public firms: the role of venture capitalists. Working Paper, Harvard Business School.
- Baker, WE., 1990. Market Networks and Corporate Behavior. American Journal of Sociology 96: 589-625.
- Bamford CE, Douthett EB., 2000. Risk Management and Venture Capital Investment. Frontiers of Entrepreneurship Research. Babson College: Wellesley, MA.
- Bannock Consulting., 1999. Corporate Venturing In Europe: A Study for the European Commission DGXIII EIMS 98/176. Final Report. October 1999.
- Barney JB, Arikan AM., 2001. The Resource-Based View: Origins and Implications. In The Blackwell Handbook of Strategic Management. Hitt MA, Freeman E, Harrison JS (eds). Blackwell Publishers Inc: Oxford, UK: 124-188.
- Barney JB, Busenitz L, Fiet J, Moesel D., 1989. The Structure of Venture Capital Governance: An Organizational Economic Analysis of Relations Between Venture Capital Firms and New Ventures. Academy of Management Proceedings: 64-68.

- Barney JB, Busenitz LW, Fiet JO, Moesel DD., 1996. New Venture Teams' Assessment of Learning Assistance from Venture Capital Firms. Journal of Business Venturing 11: 257-272.
- Barney JB, Ouchi WG., 1986. Organizational Economics. Jossey Bass: San Francisco, CA.
- Barney JB., 1991. Firm Resources and Sustained Competitive Advantage. Journal of Management 17(1): 99-120.
- Barney, J.B., Busenitz, L.W., Fiet, J.O., Moesel, D.D., 1994. The relationship between venture capitalists andmanagers in new firms: determinants of contractual covenants. Manage. Finance 20, 19–30.
- Baron RM, Kenny DA., 1986. The Moderator-Mediator Variable Distinction in Social Psychological Research: Conceptual, Strategic, and Statistical Considerations. Journal of Personality and Social Psychology 51(6): 1173-1182.
- Barry CB, Muscarella CJ, Peavy III JW, Vetsuypens MR., 1990. The Role of Venture Capital in the Creation of Public Companies: Evidence from the Going Public Process. Journal of Financial Economics 27: 447-471.
- Barry DG., 2000. Latest Corporate Venturing Boom Rings Bells for Independent VCs. In The Corporate Venturing Directory and Yearbook. Barry D (ed). Asset Alternatives, Inc.: Wellesley, MA: 9-14.
- Barry, C. B., 1994. New Directions in research on venture capital finance, Financial Management 23 3-15.
- Barry, D.G., 2000. Some venture programs sharing gains with corporate workforce. Corporate Venturing Report 1, 22–23.
- Bascha, A., Walz, U., 2001a. Convertible securities and optimal exit decisions in venture capital finance. J. Corp. Finance 7, 285–306.
- Bascha, A., Walz, U., 2001b. Financing practices in the German venture capital industry: an empirical assessment. Working Paper, University of Tqnbingen.
- Batten, J. and Hettihewa, S., 1999. Small Firm Behaviour in Sri Lanka, Small Business Economics, 13, (3), pp. 201 217.
- Baum JAC, Calabrese T, Silverman BS., 2000. Don't Go It Alone: Alliance Network Composition and Startups' Performance in Canadian Biotechnology. Strategic Management Journal 21(3): 267-294.

- Baum JAC, Oliver C., 1991. Institutional Linkages and Organizational Mortality. Administrative Science Quarterly 36(2): 187-218.
- Baum JAC, Oliver C., 1992. Institutional Embeddedness and the Dynamics of Organizational Populations. American Sociological Review 57: 540-559.
- Beamish PW., 1987. Joint Ventures in LDCs: Partner Selection and Performance. Management International Review 27: 23-37.
- Beatty RP, Ritter JR., 1986. Investment Banking, Reputation, and the Underpricing of Initial Public Offerings. Journal of Financial Economics 15: 213-232.
- Beatty RP, Welch I., 1996. Issuer Expenses and Legal Liability in Initial Public Offerings. Journal of Law and Economics 39: 545-602.
- Beatty RP., 1989. Auditor Reputation and the Pricing of Initial Public Offerings. The Accounting Review 64(4): 693-709.
- Becker, G., 1983. A theory of competition among pressure groups for political influence. Quarterly Journal of Economics 98, 371–400.
- Becker, J. 2000. The Chinese, John Murray, London.
- Bergemann D, Hege U., 1998. Venture Capital Financing, Moral Hazard, and Learning. Journal of Banking and Finance 22: 703-735.
- Berger, A.N. and Udell, F.G., 1998. The Economics of Small Business Finance: The Roles of Private Equity and Debt markets in the Financial Growth Cycle, Journal of Banking and Finance, 22, pp.613-673.
- Berglff, E., 1994. A control theory of venture capital finance. J. Law Econ. Organ. 10, 247–267.
- Bergmann, D., Hege, U., 1998. Venture capital financing, moral hazard, and learning. J. Bank. Financ. 22, 703–735.
- Berle AA, Means GC. 1932. The Modern Corporation and Private Property. Reprinted in 1982, William S. Hein & Co., Inc: Buffalo, NY.
- Berry, A. and Levy, B., 1994. Indonesia's Small and Medium Sized Exporters and Their Support Systems, Policy Research Working Paper No. 1402, Policy Research Department, The World Bank, Washington DC.
- Bhattacharya, S., and A. Thakor, 1993. Contemporary banking theory, Journal of Financial Intermediation 3, 2-50

- Bhide A. 1999. The Origin and Evolution of New Businesses. The Oxford University Press: Oxford.
- Biggart, N. and Hamilton, G. (1992), "On the limits of a firm based theory to explain business networks: the Western bias of neoclassical economics", in Nohria, N. and Eccles, G. (Eds),
- Birch, D., 1990. Sources of job growth and some implications. In: Kasarda, J. (Ed.), Jobs Earnings, and Employment Growth Policies in the United States. Kluwer Academic Publishers, Norwell, MA, pp. 71–76.
- Birley S., 1985. The Role of Networks in the Entrepreneurial Process. Journal of Business Venturing 1(1): 107-117.
- Black, B. and Gilson, R., 1998. Venture capital and the structure of capital markets: banks versus stock markets, Journal of Financial Economics, Vol. 47 No. 3, pp. 243-77. Venture capital in China
- Blanchard, O.J., Lopez de Silances, F., Shleifer, A., 1994. What do firms do with cash windfalls? Journal of Financial Economics, 36, 337–360.
- Blau PM., 1964. Exchange and Power in Social Life. Wiley: New York, NY.
- Bleicher K, Paul H., 1987. The External Corporate Venture Capital Fund—A Valuable Vehicle for Growth. Long Range Planning 20(6): 64-70.
- Block Z., 1983. Can Corporate Venturing Succeed? The Journal of Business Strategy 3(2): 21-33.
- Block Z., 1989. Damage Control for New Corporate Ventures. Journal of Business Strategy 10(2): 22-28.
- Boisot, M. and Child, J., 1988. The iron law of fiefs: bureaucratic failure and the problem of governance in the Chinese economic reforms, Administrative Science Quarterly, Vol. 33 No. 12, pp. 507-27.
- Boisot, M. and Child, J., 1996. From fiefs to clans and network capitalism: explaining China's emerging economic order, Administrative Science Quarterly, Vol. 41 No. 4, pp. 600-28.
- Bollen KA., 1989. Structural Equations with Latent Variables. John Wiley & Sons: Chapell Hill, North Carolina.
- Bolton, Patrick, and David Scharfstein, 1990. A theory of Predation based on agency problem in financial contracting, American Economic Review 80, 94-106

- Bond, M., 1988. The Cross-Cultural Challenge to Social Psychology, Sage Publications, Newbury Park, CA.
- Bond, Michael H. and Hwang, Kwang-Kuo, 1987. The Social Psychology of Chinese People, in The Psychology of the Chinese People, Michael H. Bond, ed. Hong Kong: Oxford University Press.
- Bond, Michael H. and P.B. Smith, 1996. Cross-Cultural Social and Organizational Psychology, Annual Review of Psychology, 47, 205–235.
- Bond, Michael H., 1991. Beyond the Chinese Face. Hong Kong: Oxford University Press
- Boocock, G., 1995. Venture Capital in Malaysia: the Role of the Government, Development Policy Review 13(4); pp. 371 390.
- Boocock, J. G., and Goacher, D.J. 1987. The Role of Specialist Financial Intermediaries in the Financing of Small and Medium-Sized Businesses in the UK, Loughborough University Banking Centre, Research Paper No. 46.
- Booth JR, Smith RL. 1986. Capital Raising, Underwriting and the Certification Hypothesis. Journal of Financial Economics 15: 261-281.
- Bourdieu P, and Wacquant L. 1992. An Invitation to Reflexive Sociology. University of Chicago Press: Chicago, IL.
- Bourdieu P. 1985. The Forms of Capital. In Handbook of Theory and Research for the Sociology of Education. Richardson JG. (ed). Greenwood: New York, NY: 241-258.
- Bowerman, B.L. and O'Connell, R.T. 1990. Linear statistical models: an applied approach. Belmont, CA: Duxbury.
- Boyd B. 1990. Corporate Linkages and Organizational Environment: A Test of the Resource Dependence Model. Strategic Management Journal 11: 419-430.
- Brandenburger AM, Nalebuff BJ. 1995. The Right Game: Use Game Theory to Shape Strategy. Harvard Business Review 72: 57-71.
- Brandenburger, AM, Nalebuff, BJ. 1996. Co-opetition. Doubleday: New York, NY.
- Brander, J.A., Amit, R., Antweiler, W., 2002. Venture capital syndication: improved venture selection versus the value-added hypothesis. Journal of Economic Management Strategy 11, 423–452.

- Brav A, Gompers PA. 1997. Myth or Reality? The Long-Run Underperformance of Initial Public Offerings: Evidence from Venture and Nonventure Capital-Backed Companies. Journal of Finance 52(5): 1791-1821.
- Brennan, M.J., Kraus, A., 1987. Efficient financing under asymmetric information. J. Finance 42, 1225–1243.
- Brenson, M.L., and Levine, D.M., 1992. Basic Business Statistics: Concepts and Applications, 5th Edition, Prentice Hall, Englewood Cliffs, NJ.
- Bresman H, Birkinshaw J, Nobel R. 1999. Knowledge Transfer in International Acquisitions. Journal of International Business Studies 30(3): 439-62.
- Brixy, U. and Kohaut, S. 1999. Employment Growth Determinants in New Firms in Eastern Germany, Small Business Economics, 13, (2), pp. 155 170.
- Brown SL, Eisenhardt KM. 1997. The Art of Continuous Change: Linking Complexity Theory and Time-Paced Evolution in Relentlessly Shifting Organizations. Administrative Science Quarterly 42(1): 1-34.
- Brown SL, Eisenhardt KM. 1998. Competing on the Edge: Strategy as Structured Chaos. Harvard Business School Press: Cambridge, MA.
- Browne MW, Cudeck R. 1993. Alternative Ways of Assessing Model Fit. In Bollen KA, Long JS (eds). Testing Structural Equation Models. Sage: Newbury Park, CA: 136-162.
- Brush TH, Artz KW. 1999. Toward a Contingent Resource-Based Theory: The Impact of Information Asymmetry on the Value of Capabilities in Veterinary Medicine. Strategic Management Journal 20: 223-250.
- Bruton, G. and Ahlstrom, D. 2003. An institutional view of China's venture capital industry: explaining the differences between China and the West, Journal of Business Venturing, Vol. 18 No. 1, pp. 233-59.
- Bruton, G., Ahlstrom, D. and Singh, K. 2002, The impact of the institutional environment on the venture capital industry in Singapore, Venture Capital: An International Journal of Entrepreneurial Finance, Vol. 4 No. 3, pp. 197-218.
- Bruton, G., Ahlstrom, D. and Yeh, K. 2004. Understanding venture capital in East Asia: the impact of institutions on the industry today and tomorrow, Journal of World Business, Vol. 39 No. 1, pp. 72-88.

- Bruton, G., Dattani, M., Fung, M., Chow, C. and Ahlstrom, D. 1999. Private equity in China: differences and similarities with the Western model, Journal of Private Equity, Vol. 2 No. 2, pp. 7-14.
- Bruton, G., Fried, V. and Hisrich, R. 1998. Venture capitalist and CEO dismissal, Entrepreneurship Theory and Practice, Vol. 21 No. 3, pp. 41-54.
- Bruton, G., Fried, V. and Manigart, S. 1998. An institutional view of the development of venture capital in the USA, Europe and Asia, working paper, Texas Christian University, Fort Worth, TX.
- Bruton, G., Fried, V., Manigart, S. and Sapienza, H. 2002. Venture capitalists in Asia: a comparison with the US and Europe, working paper, University of Ghent, Ghent.
- Bryce, M.D., 1965. Policies and Methods for Industrial Development, McGraw-Hill; New York.
- Bryman, A., 1984. The Debate about Qualitative and Quantitative Research: A Question of Method and Epistemology, The British Journal of Sociology, 35, (1), pp. 75—92.
- Bucklin LP, Sengupta S. 1993. Organizing Successful Co-Marketing Alliances. Journal of Marketing 57: 32-46.
- Burgelman RA, Sayles LR. 1986. Inside Corporate Innovation: Strategy, Structure, and Managerial Skills. Free Press: New York, NY.
- Burt, Ronald S. 1997. The contingent value of social capital. Administrative Science Quarterly, Vol. 42, No. 2 (Jun., 1997), pp. 339-365
- Busenitz LW, Moesel DD, Fiet JO, Barney JB. 1998. The Framing of Perceptions of Fairness in the Relationship Between Venture Capitalists and New Venture Teams. Entrepreneurship Theory and Practice Spring: 5-21.
- Busenitz LW, Moesel DD, Fiet JO. 1997. The Impact of Post-Funding Involvement by Venture Capitalists on Long-Term Performance Outcomes. Frontiers of Entrepreneurship Research. Babson College: Wellesley, MA
- Business Week, 2006. Venture capital's new promised land, Business Week, January 16.
- Bygrave WD, Timmons JA. 1992. Venture Capital at the Crossroads. Harvard Business School Press: Boston, MA.

- Bygrave WD. 1987. Syndicated Investments by Venture Capital Firms: A Networking Perspective. Journal of Business Venturing 2: 139-154.
- Bygrave WD. 1988. The Structure of the Investment Networks of Venture Capital Firms. Journal of Business Venturing 3: 137-157.
- Bygrave WD. 1989. Early Rates of Return of 131 Venture Capital Funds Started 1978-1984. Journal of Business Venturing 4: 93-105.
- Bygrave, W.D. and Timmons, J.A. 1986. Venture Capital's Role in Financing Innovation for Economic Growth', Journal of Business Venturing, Vol. 1, pp. 161-176.
- Bygrave, W.D., and Trnmons, J.A., 1992. Venture Capital at the Crossroads', Harvard Business School Press, Boston, Massachusetts, US.
- Byrne BM. 2001. Structural Equation Modeling with AMOS: Basic Concepts, Applications, and Programming. Lawrence Erlbaum Associates, Inc. Mahwah, NJ.
- Cable DM, Shane S. 1997. A Prisoner's Dilemma Approach to Entrepreneur-Venture Capitalist Relationships. Academy of Management Review 22: 142-176.
- Canham, Janine, and Southorn, Chris, 2001, Tapping China's Venture Capital Market A Legal Perspective, CMS Cameron McKenna
- Carmines EG, Zeller RA. 1979. Reliability and Validity Assessment. Sage: Beverly Hills, CA.
- Carroll G. 1983. A Stochastic Model of Organizational Mortality: Review and Reanalysis. Social Science Research 12(4): 303-329.
- Carter R, Dark F, Singh A. 1998. Underwriter Reputation, Initial Returns, and the Long-Run Underperformance of IPO Stocks. Journal of Finance 53(1): 285-311.
- Carter R, Manaster S. 1990. Initial Public Offerings and Underwriter Reputation. Journal of Finance 45(4): 1045-1067.
- Casamatta, C., 2003. Financing and advertising: optimal financial contracts with venture capitalists. J. Finance 58, 2059–2086.
- Caves RE, Porter ME. 1977. From Entry Barriers to Mobility Barriers. Quarterly Journal of Economics 91: 421-434.

- Chan PS, Heide D. 1993. Strategic Alliances in Technology: Key Competitive Weapon. S.A.M. Advanced Management Journal 58(4): 9-17.
- Chan Y. 1983. On the Positive Role of Financial Intermediation in Allocations of Venture Capital with Imperfect Information. Journal of Finance 38: 1543-1561.
- Chan, M. L. 1995. Jiaoji, Jiaoqing and enterprise management. Thoughts and Speech, 33(3): 261–293. (In Chinese.)
- Chang, H., and Holt, G. R. 1991. More than relationship: Chinese interaction and the principle of kuan-hsi. Communication Quarterly, 39: 251–271.
- Charkham, Jonathan, 1994. Keeping Good Company: A study of corporate governance in five countries, Clarendon Press, Oxford
- Chemmanur, T., Chen, Z., 2002. Angels, venture capitalists, and entrepreneurs: a dynamic model of private equity financing. Working Paper, Boston College.
- Chen, C. C., Chen, X. P., and Meindl, J. R. 2006. A critical analysis of guanxi and its functionality in organizations. Paper presented in the second IACMR conference, Nanjing.
- Chen, C. C., Chen, Y.-R., and Xin, K. 2004. The downside of managerial guanxi practice in the People's Republic of China: A procedural justice perspective. Organizational Science.
- Chen, M. 2001. Inside Chinese Business: A Guide for Managers Worldwide, Harvard Business School Press, Boston, MA.
- Chen, X. P., and Chen, C. C. 2004. On the intricacies of the Chinese guanxi: A process model of guanxi development. Asia Pacific Journal of Management, 21(3): 305–324.
- Chen, X. P., and Peng, S. 2008. Guanxi dynamics: Shifts in the closeness of ties between Chinese coworkers. Management and Organization Review, 4: 63-80.
- Chesbrough H. 2000. Designing Corporate Ventures in the Shadow of Private Venture Capital. California Management Review 42(3): 31-49.
- Chiao, C. 1989. Chinese Strategic Behavior: Some General Principles, in The Content of Culture Constants and Variants, Ralph Bolton, ed. New Haven, CT: Human Relations Area Files Press, 525–37.
- Christensen CM. 1997. The Innovator's Dilemma: When New Technologies Cause Great Firms to Fail. Harvard Business School Press: Boston, MA.

- Christopher A. 2000. Corporate Venture Capital: Moving to the Head of the Class. Venture Capital Journal November: 43-46.
- Chua, R. Y. J., and Morris, M. W. 2006. Dynamics of trust in guanxi networks. In M. A. Neale, E. A. Mannix, and Y-R. Chen. (Eds.), Research on managing groups and teams: National culture and groups (Vol. 9): 95–113. San Diego, CA: JAI Press.
- Chung S, Singh H, Lee K. 2000. Complementarity, Status Similarity and Social Capital as Drivers of Alliance Formation. Strategic Management Journal 21: 1-22.
- Churchill NC, Lewis VL. 1983. The Five Stages of Small Business Growth. Harvard Business Review 61(3): 30-50.
- Cizakca, M., 1995. Historical Background, in IIBI (Institute of Islamic Banking and Insurance), Encyclopaedia of Islamic Banking and Insurance, 10-14
- Clay, H., 1932. The Financing of Industrial Enterprise, Manchester Statistical Society, pp. 205 227.
- Clover, V., and Basley, H., 1978. 'Business Research Methods', Grid Publishing Company, Columbus.
- Coase R. 1937. The Nature of the Firm. Economica 4: 386-405.
- Cobham, C. and Subramanium, R. 1998. Corporate Finance in Developing Countries: New Evidence for India, World Development, Vol.2, No.6, pp. 1033-1047.
- Cochrane, J., 2001. The risk and return of venture capital. Working Paper, University of Chicago.
- Cohen J, Cohen P. 1975. Applied Multiple Regression/Correlation Analysis for the Behavioral Sciences. Lawrence Erlbaum Associates, Inc. Hillsdale, NJ.
- Cohen WM, Levinthal DA. 1990. Absorptive Capacity: A New Perspective on Learning and Innovation. Administrative Science Quarterly 35: 128-152.
- Coleman, J.S. 1988. Social Capital in the Creation of Human Capital. American Journal of Sociology 94 (Supplement): S95-S120.
- Collier, P. and Mayer, C. 1989. 'The Assessment Financial Liberalization, Financial Systems and Economic Growth', Oxford Review of Economic Policy 5(4).

- Conner KR. 1991. A Historical Comparison of Resource-Based Theory and Five Schools of Thought Within Industrial Organization Economics: Do We Have a New Theory of the Firm? Journal of Management 17(1): 121-154.
- Cook, P. and Nbon, F., 2000. Finance and Small and Medium Sized Enterprise Development Finance and Development Research Programme; Working Paper No. 14, Institute for Development Policy and Management, University of Manchester.
- Cooper, A., 2003. Entrepreneurship: the past, the present, and the future. Working Paper, Purdue University.
- Cornelli, F., Yosha, O., 2003. Stage financing and the role of convertible debt. Review of Economic Studies 70, 1-32.
- Courteau L. 1995. Under-Diversification and Retention Commitments in IPOs. Journal of Financial and Quantitative Analysis 30(4): 487-517.
- Creswell, J., 1994. Research Design: Qualitative and Quantitative, Sage Publications Inc.
- Cronbach, L. J. 1951. Coefficient alpha and the internal structure of tests. Psychometrika, 16, 297-334.
- Cullen, J., Gordon, R., 2002. Taxes and entrepreneurial activity: theory and evidence for the U.S. Working Paper, National Bureau of Economic Research.
- Cumming, D., 2002. United States venture capital financial contracting: foreign securities. Working Paper, University of Alberta.
- Cumming, D.J., 2003. Capital structure in venture finance. J. Corp. Finance (in press).
- Cumming, D.J., 2001. Adverse selection and capital structure: evidence from venture capital. Working paper, University of Alberta.
- Cumming, D.J., 2002. Contracts and exits in venture capital finance. Working paper, University of Alberta.
- Cumming, D.J., MacIntosh, J.G., 2003. A cross country comparison of full and partial venture capital exits. J. Bank. Financ. 27, 511–548.
- Cumming, D.J., MacIntosh, J.G., 2004. Crowding out private equity: Canadian evidence. Working paper, University of Alberta and University of Toronto.

- Cumming, D.J., Schmidt, D., Walz, U., 2004. Legality and venture governance around the world. Working paper, Center for Financial Studies, Frankfurt.
- D'Aveni RA. 1994. Hypercompetition: Managing the Dynamics of Strategic Manouvering. Free Press: New York, NY.
- Das S, Sen PK, Sengupta S. 1998. Impact of Strategic Alliances on Firm Valuation. Academy of Management Journal 41(1): 27-41.
- Das TK, Teng B-S. 2000. A Resource-Based Theory of Strategic Alliances. Journal of Management 26(1): 31-61.
- Das, S., Jagannathan, M., Sarin, A., 2003. Private equity returns: an empirical examination of the exit of venture backed companies. Journal of Investment Management 1, 1-26.
- Davila A, Foster G, Gupta M. 2000. Venture-Capital Financing and the Growth of Start-Up Firms. Graduate School of Business, Stanford University Research Paper No. 1667.
- Davison, Robert M.; Ou, Carol Xiaojuan, 2008. Guanxi, knowledge and online intermediaries in China, Chinese Management Studies, Volume:2 Issue:4 Page:281 302
- Dawson, J. 1993. Impact of Structural Adjustment on the Small Enterprise Sector: a Comparison of the Ghanaian and Tanzanian Experiences', in Helmsing, A and Koistee, T edited Small Enterprises and Changing Policies: Structural Adjustment Financial Policy and Assistance Programme in Africa, London, IT Publications.
- De Bettignies, J.-E., 2003. Financing the entrepreneurial venture. Working paper, University of British Columbia.
- De Clercq D, Sapeinza HJ. 2001. The Creation of Relational Rents in Venture Capitalist-Entrepreneur Dyads. In Proceedings Entrepreneurial Finance Workshop Hisrich RD, Häckner E (eds). Jönköping International Business School, Sweden: 49-71.
- De Long, J. Bradford, 1991. Did Morgan's men add value? An economist's perspective on financial capitalism, in Peter Temin, Ed.: Inside the Business Enterprise: Historical Perspectives on the Use of Information, University Press, Chicago

- De Long, J. Bradford, Andrei Shleifer, Lawrence Summers, and Robert Waldmann, 1989. The size and incidence of the losses from noise trading, Journal of Finance 44, 681-696
- De Long, J. Bradford, Andrei Shleifer, Lawrence Summers, and Robert Waldmann, 1990. Noise trader risk in financial markets, Journal of Political Economy 9, 703-738
- De Meyer A. 1999. Using Strategic Partnerships to Create a Sustainable Competitive Position for Hi-Tech Start-Up Firms. R&D Management 29(4): 323-328.
- De Vaus, D., 1993. 'Survey in Social Research', University College, London Press, London.
- DeAngelo, H., DeAngelo, L., 1985. Managerial ownership of voting rights: a study of public corporations with dual classes of common stock. Journal of Financial Economics 14, 33–71.
- DeCarolis DM, Deeds DL. 1999. The Impact of Stocks and Flows of Organizational Knowledge on Firm Performance: An Empirical Investigation of Biotechnology Industry. Strategic Management Journal 20: 953-968.
- Deeds DL, DeCarolis D, Coombs J. 1999. Dynamic Capabilities and New Product Development: An Empirical Analysis of New Biotechnology Firms. Journal of Business Venturing 15: 211-229.
- Deeds DL, Hill CW. 1996. Strategic Alliances and the Rate of New Product Development: An Empirical Study of Entrepreneurial Biotechnology Firms. Journal of Business Venturing 11: 41-55.
- Deeds DL, Hill CW. 1999. An Examination of Opportunistic Action Within Research Alliances: Evidence from the Biotechnology Industry. Journal of Business Venturing 14(2): 141-163.
- Deephouse DL. 2000. Media Reputation as a Strategic Resource: An Integration of Mass Communication and Resource-Based Theories. Journal of Management 26(8): 1091-1112.
- Demaris, A., 1995. 'A Tutorial in Logistic Regression', Journal of Marriage and the Family, 57, pp.956-968.
- DemirgucKunt, A. and Maksimovc, V. 1999. 'Institutions, Financial Markets, and Firm Debt Maturity', Journal of Financial Economics, 54, (3), pp. 295 336.

- Denis, D., Mihov, V., 2002. The choice among bank debt, non-bank private debt, and public debt: evidence from new corporate borrowings. Journal of Financial Economics.
- Denis, D.K., 2001, Twenty-five years of corporate governance research and counting. Review of Financial Economics 10, 191–212.
- Denis, David, and Jan Serrano, 1996. Active investors and management turnover following unsuccessful control contests, Journal of Financial Economics 40, 239-266
- Dessi, R., 2001. Start-up finance, monitoring and collusion. Working Paper, University of Toulouse.
- Dewatripont, Matthias and Tirole, Jean, 1994. A theory of debt and equity: diversity of securities and manager-shareholder congruence. Quarterly Journal of Economics,, 109(4), 1027-1054
- Diamantopoulos, A, Schegelmilch, B.B., and Reynolds, N., 1994. 'Pretesting in Questionnaire Design: The Impact of Responsent Characteristics on Error Detection', Journal of the Market Research Society, 36, pp. 295 314.
- Diamond, Douglas, 1984. Financial intermediation and delegated monitoring, Review of Economic studies 51, 393-414
- Diamond, Douglas, 1989. Reputation acquisition in debt markets, Journal of Political Economy 97, 828-862
- Diamond, Douglas, 1991. Debt maturity structure and liquidity risk, Quarterly Journal of Economics 106, 1027-1054
- Dickson K, Lawton Smith H, Lloyd Smith S. 1991. Bridge over Troubled Waters? Problems and Opportunities in Interfirm Research Collaboration. Technology Analysis and Strategic Management 3(2): 143-155.
- Dierickx I, Cool K. 1989. Asset Stock Accumulation and Sustainability of Firm Performance. Management Science 35: 1504-1514.
- Dillman DA. 1978. Mail and Telephone Surveys: The Total Design Method. Wiley-Intersciences: New York, NY.
- Dodgson M. 1993. Learning, Trust, and Technological Collaboration. Human Relations 46(1): 77-95.
- Dossani, R. and Kenney, M. 2002. Creating an Environment for Venture Capital in India. World Development Vol. 30, No. 2, pp. 227–253.

- Dougherty D. 1995. Managing Your Core Incompetencies for Corporate Venturing. Entrepreneurship Theory and Practice 19(3): 113-135.
- Downes DH, Heinkel R. 1982. Signaling and the Valuation of Unseasoned New Issues. Journal of Finance 37(1): 1-10.
- Doz YL. 1988. Technology Partnerships between Larger and Smaller Firms: Some Critical Issues. In Cooperative Strategies in International Business. Contractor FJ, Lorange P (eds). Lexington Books: Lexington, MA.
- Doz YL. 1996. The Evolution of Cooperation in Strategic Alliances: Initial Conditions or Learning Processes? Strategic Management Journal 17: 55-83.
- Dube MR. 2000. Intel Stands Tall Among Corporate Investors. In The Corporate Venturing Directory and Yearbook. Barry D (ed). Asset Alternatives, Inc.: Wellesley, MA: 47-50.
- Dubini P, Aldrich H. 1991. Personal and Extended Networks Are Central to the Entrepreneurial Process. Journal of Business Venturing 6(5): 305-313.
- Dussauge P, Garrette B. 1999. Cooperative Strategy: Competing Successfully Through Strategic Alliances. John Wiley & Sons Ltd: West Sussex.
- Dyer JH, Singh H. 1998. The Relational View: Cooperative Strategy and Sources of Interorganizational Competitive Advantage. Academy of Management Review 23(4): 660-679.
- Dyer JH. 1997. Effective Interfirm Collaboration: How Firms Minimize Transaction Costs and Maximize Transaction Value. Strategic Management Journal 18(7): 535-556.
- Earley, C. 1993. "East meets West meets Mideast: further explorations of collectivism and individualistic work groups", Academy of Management Journal, Vol. 36 No. 2, pp. 319-48.
- Easterbrook, Frank, and Daniel Fischel, 1983. Voting in corporate law, Journal of Law and Economics 26, 395-427
- Edwards, J. R. 1995. Alternatives to difference scores as dependent variables in the study of congruence in organizational research. Organizational Behavior and Human Decision Processes, 64: 307–324.
- Ehrlich, S.B., De Noble, Moore, A.F. Moore, T. and Weaver, R.R. 1994. 'After the Cash Arrives: A Comparative Study of Venture Capital and Private Investor

- Involvement in Entrepreneurial Firms', Journal of Business Venturing, Vol. 9, pp. 67-82.
- Eisenhardt KM, Martin JA. 2000. Dynamic Capabilities: What Are They? Strategic Management Journal 21: 1105-1121.
- Eisenhardt KM, Santos FM. 2000. Knowledge-Based View: A New Theory of Strategy? Forthcoming In Handbook of Strategy and Management. Pettigrew A, Thomas H, Whittington R. (eds). Sage Publications: London, UK.
- Eisenhardt KM, Schoonhoven CB. 1996. Resource-based View of Strategic Alliance Formation: Strategic and Social Effects in Entrepreneurial Firms. Organization Science 7(2): 136-150.
- Eisenhardt KM. 1989. Agency Theory: An Assessment and Review. Academy of Management Journal 14(1): 57-74.
- Eisenhardt, K., 1989. Building Theories from Case Study Research, Academy of Management Review, 14, (4), pp. 532 550.
- Elango B, Fried VH, Hisrich RD, Poloncheck A. 1995. How Venture Capital Firms Differ. Journal of Business Venturing 10: 157-179.
- Elfring T, Hulsink W. 2001. Networks in Entrepreneurship: The Case of High-Technology Firms. Erasmus Research Institute of Management, ERIM Report Series in Management ERS-2001-28-STR. Emerson RM. 1962. Power-Dependence Relations. American Sociological Review 27: 31-40.
- Eliason, S.R., 1993. 'Maximum Likelihood Estimation: Logic and Practice', in Sage University Paper Series on Quantitative Applications in the Social Sciences, Newbury Park, CA.
- Eyssel TH, Kummer DR. 1993. Signalling, Insider Trading, and Post-Offering Performance: The Case of Initial Public Offering. Journal of Applied Business Research 9(3): 80-92.
- Fama, E. F., and M. C. Jensen, 1983a. Separation of ownership and control, Journal of Law and Economics 26, 301-325
- Fama, E. F., and M. C. Jensen, 1983b. Agency problems and residuals claims, Journal of Law and Economics 26, 327-349
- Fama, E., 1985. What's different about banks? Journal of Monetary Economics 15, 29–39.

- Fan X, Thompson B, Wang L. 1999. Effects of Sample Size, Estimation Methods, and Model Specification on Structural Equation Modeling Fit Indexes. Structural Equation Modeling: A Multidisciplinary Journal 6: 56-83.
- Farh, J. L., Cannella, A. A. Jr., and Lee, C. 2006. Approaches to scale development in Chinese management research. Management and Organization Review, 2: 301–318.
- Farh, J. L., Tsui, A. S., Xin, K. R., and Cheng, B. S. 1998. The influence of relational-demography and Guanxi: The Chinese case. Organization Science, 9: 471–488.
- Farrell J, Saloner G. 1985. Standardization, Compatibility, and Innovation. Rand Journal of Economics 16: 70-83.
- Fei, Xiaotong, 1992. From the Soil: The Foundation of Chinese Society. Berkeley: University of California Press.
- Feldman MP. 2001. Strategic Research Partnerships in Biotechnology. In Strategic Research Partnerships: Proceedings from an NSF Workshop. National Science Foundation, Division of Science Resources Studies: Arlington, VA.
- Fenn, G., Liang, N., Prowse, S., 1997. The private equity market: an overview. Financial Markets, Institutions, and Instruments 6 (4), 1 106.
- Fiet JO. 1991. Venture Capital Risk Assessment: An Empirical Test Comparing Business Angels and Venture Capital Firms. Academy of Management Proceedings: 73-77.
- Fiet, J. 1995. Reliance upon informants in the venture capital industry, Journal of Business Venturing, Vol. 10 No. 3, pp. 195-223.
- Folta, H. Paul, 1999. The Rise of Venture Capital in China. China Business Review, November-December 1999, V 26(6): 6-16.
- Fombrun C, Shanley M. 1990. What's in a Name? Reputation Building and Corporate Strategy. Academy of Management Journal 33(2): 233-258.
- Fombrun CJ. 2001. Corporate Reputations as Economic Assets. In The Blackwell Handbook of Strategic Management. Hitt MA, Freeman E, Harrison JS. Blackwell Publishers Inc: Oxford, UK: 289-312.
- Forrest JE, Martin JC. 1994. Strategic Alliances between Large and Small Research Intensive Organizations: Experiences in the Biotechnology Industry. R&D Management 22(1): 41-53.

- Fowler FJ. 1993. Survey Research Methods, second edition. Sage Publications: Newbury Park, CA.
- Francis BB, Hasan I, Hu C-R. 1999. Underpricing of Venture and Non Venture Capital IPOs: An Empirical Investigation. Paper presented at the conference of European Finance Association.
- Franks, Julian, and Colin Mayer, 1990, Takeovers: Capital markets and corporate control: A study of France, Germany, and the UK, Economic Policy: A European Forum 10, 189-231
- Franzke SA. 2001. Underpricing of Venture-Backed and Non Venture-Backed IPOs: Germany's Neuer Markt. CFS Working Paper No. 2001/01.
- Fredriksen, Klofsten M. 1999. CEO vs. Board Typologies in Venture Capital-Entrepreneur Relationships. Frontiers of Entrepreneurship Research. Babson College: Wellesley, MA.
- Freeman J, Carrol GR, Hannan MT. 1983. The Liability of Newness: Age Dependence in Organizational Death Rates. American Sociological Review 48(5): 692-710.
- Fried VH, Bruton GD, Hisrich RD. 1998. Strategy and the Board of Directors in Venture Capital-Backed Firms. Journal of Business Venturing 13: 493-503.
- Fried VH, Hisrich RD. 1995. The Venture Capitalist: A Relationship Investor. California Management Review 37(2): 101-113.
- Fried, V. and Hisrich, R. 1994. Toward a model of venture capital investment decision making, Financial Management, Vol. 23 No. 3, pp. 28-37.
- Fried, V., Bruton, G. and Hisrich, R. 1998. Strategy and board of directors in venture capital backed firms, Journal of Business Venturing, Vol. 13 No. 6, pp. 493-503.
- Frontiers of Entrepreneurship Research. Babson College, Wellesley, MA: Higashide H, Birley S. 2002. Consequences of Conflicts between the Venture Capitalist and the Entrepreneurial in the United Kingdom from the perspective of venture capitalist. Journal of Business Venturing 17: 59-81.
- Fung, H.G., and Q. Liu, 2004. China's Financial Reform in Banking and Securities Markets. Forthcoming in China and the Challenge of Economic Globalization: The Impact of WTO Membership, Fund, H.G., C.H. Pei, and K.H. Zhang (eds.), New York: M.E. Sharpe.

- Funkhouser, G.R., 1983. A Note on the Reliability of Certain Clustering Algorithms, Journal of Marketing Research, 30, pp. 99 102.
- Gaedeke RM, Tootelian TH. 1976. The Fortune 500 List—An Endangered Species for Academic Research. Journal of Business Research 4: 283–288.
- Gale I, Stiglitz JE. 1989. The Information Content of Initial Public Offerings. Journal of Finance 44(2): 469-478.
- Gale, Douglas, and Martin Hellwig, 1985. Incentive-compatible debt contracts: The one-period problem, Review of Economic Studies 52, 647-663
- Galunic C, Moran P. 2000. Social Capital and Productivity Exchange: Structural and Relational Embeddedness and Managerial Performance Link. Working paper.
- Ganesan, Shankear 1994. Determinants of long term orientation in buyer-seller relationships, Journal of Marketing, 58 (April), 1-19
- Gargiulo M, Benassi M. 1999. The Dark Side of Social Capital. In Corporate Social Capital and Liability. Leenders RTAJ, Gabbay S (eds). Kluwer Academic Publishers: Boston, MA.
- Garmaise, M., 2000. Informed investors and the financing of entrepreneurial projects. Working paper, University of Chicago Graduate School of Business.
- Garud R, Nayyar PR. 1994. Transformative Capacity: Continual Structuring by Intertemporal Technology Transfer. Strategic Management Journal 15: 365-385.
- Geertz, C. 1973. The interpretation of cultures. New York: Basic Books.
- Geletkanycz MA, Hambrick DC. 1997. The External Ties of Top Executives: Implications for Strategic Choice and Performance. Administrative Science Quarterly 42: 654-681.
- Gemünden H, Heydebreck P, Herden R. 1992. Technological Interweavement: A Means of Achieving Innovation Success. R&D Management 22(4): 359-376.
- George G, Zahra SA, Wheatley K, Khan R. 2001. The Effects of Alliance Portfolio Characteristics and Absorptive Capacity on Performance: A Study of Biotechnology Firms. Journal of High Technology Management Research 12(2): 205-226.
- Geringer JM, Hebert L. 1989. Control and Performance of International Joint Ventures. Journal of International Business Studies 20(2): 235-254.

- Geringer JM, Hebert L. 1991. Measuring the Performance of International Joint Ventures. Journal of International Business Studies 22(2): 249-263.
- Gerlach, M. 1992. The Japanese corporate network: a blockmodel analysis, Administrative Science Quarterly, Vol. 37 No. 1, pp. 105-39.
- Ghoshal S, Moran P. 1996. Bad for Practice: A Critique of Transaction Cost Theory. Academy of Management Journal 21: 481-510.
- Giddens A. 1984. The Constitution of Society. University of California Press: Berkeley, CA.
- Gifford S. 1997. Limited Attention and the Role of Venture Capitalist. Journal of Business Venturing 12(6): 459: 482.
- Gill, J. and Johnson, P., 1993. 'Research Methods for Managers', London Paul Chapman.
- Gilson, R., Schizer, D., 2002. Understanding venture capital structure: a tax explanation for convertible preferred stock. Working Paper, Stanford University.
- Gilson, R., Schizer, D., 2003. Venture capital structure: a tax explanation for convertible preferred stock. Harvard Law Rev. 116, 875–916.
- Goa, G., Ting-Toomey, S. and Gudykunst, W. 1996. Chinese communication processes, in Bond, M. (Ed.), The Handbook of Chinese Psychology, Oxford University Press, Hong Kong, pp. 135-58.
- Goftaon, K., 1997. If It Moves Measure It, Marketing, Marketing technique Supplement, 17.
- Gold T, Guthrie D, and Wank D, 2002. Social Connections in China. Cambridge, UK: Cambridge University Press.
- Gold, T. B. 1985. After comradeship: Personal relations in China since the Cultural Revolution. China Quarterly, 104: 657–675.
- Gomes A, 1996. Dynamics of stock prices, manger ownership, and private benefits of control, manuscript. Harvard University
- Gomez-Mejia, L., Balkin, D., and Welbourne, T. 1990. Influence of Venture Capitalists on High Tech Management, Journal of High Technology Management Research, 1:1, 90-106.
- Gompers PA, Lerner J. 1996. The Use of Covenants: An Analysis of Venture Partnership Agreements. Journal of Law and Economics 39: 463-498.

- Gompers PA, Lerner J. 1997. Venture Capital and the Creation of Public Companies: Do Venture Capitalists Really Bring More than Money? Journal of Private Equity Fall: 15-32.
- Gompers PA, Lerner J. 1998. The Determinants of Corporate Venture Capital Successes: Organizational Structure, Incentives, and Complementarities. NBER Working Paper No. W6725.
- Gompers PA, Lerner J. 1998. Venture Capital Distributions: Short-Run and Long-Run Reactions. Journal of Finance 53: 2161-2183.
- Gompers PA, Lerner J. 1999a. An Analysis of Compensation in the U.S. Venture Capital Partnership. Journal of Financial Economics 51: 3-44.
- Gompers PA, Lerner J. 1999b. The Venture Capital Cycle. The MIT Press, Cambridge, MA.
- Gompers PA, Lerner J. 1999c. What drives venture capital fundraising? Working Paper, National Bureau of Economic Research.
- Gompers PA, Lerner J. 2000. The determinants of corporate venture capital success: organizational structure, incentives, and complementarities. In: Morck, R. (Ed.), Concentrated Corporate Ownership. University of Chicago Press, Chicago, IL, pp. 17–50.
- Gompers PA, Lerner J. 2001. The Venture Capital Revolution, The Journal of Economic Perspectives, Vol. 15, No. 2 (Spring, 2001), 145-168.
- Gompers PA, Lerner J., 2000. The Venture Capital Cycle, MIT Press, Cambridge,
- Gompers PA, Lerner J., 2001. The Money of Invention: How Venture Capital Creates New Wealth. Harvard Business School Press, Boston.
- Gompers PA. 1995. Optimal Investment, Monitoring, and the Staging of Venture Capital. Journal of Finance 50(5): 1461-1489.
- Gompers, P.A., 1998a. Ownership and control in entrepreneurial firms: an examination of convertible securities in venture capital investments. Working Paper, Harvard University.
- Gompers, P.A., 1997. Ownership and control in entrepreneurial firms: an examination of convertible securities in venture capital investments. Working paper, Harvard University.
- Gompers, P.A., 1998b. Venture Capital Growing Pains: Should the Market Diet?, Journal of Banking and Finance, 22, pp. 1089 1104.

- Gompers, P.A., 1998c. An examination of convertible securities in venture capital investments. Working paper, Harvard Business Scholl,
- Goode WJ. 1978. The Celebration of Heroes: Prestige as a Social Control System. University of California Press: Berkeley, CA.
- Goodman LA. 1960. On the Exact Variance of Products. Journal of the American Statistical Association 55: 708-713.
- Gorman M, Sahlman WA. 1989. What Do Venture Capitalists Do? Journal of Business Venturing 4: 231-248
- Gorman, C. and Doran, R. 1999. Mission Statements in Small and Medium-sized Businesses, Journal of Small Business Management, 37, (4), pp. 59 66.
- Gorton, Gary, and Frank Schmid, 1996. Universal banking and the performance of German firms, Working paper 5453, National Bureau of Economic Research, Cambridge, MA
- Gouri, G. 1996. Privatization and Public Sector Enterprise in India: Analysis of Impact of Non-Policy, Economic and Political Weekly, pp. M63 M64.
- Granovetter MS. 1985. Economic Action and Social Structure: The Problem of Embeddedness. American Journal of Sociology 91(3): 481-510.
- Grant RM. 1991. The Resource-Based Theory of Competitive Advantage: Implications for Strategy Formulation. California Management Review 33(3) 114-135.
- Grant RM. 1996. Toward a Knowledge-Based Theory of the Firm. Strategic Management Journal 17: 109-122.
- Gray B, Wood DJ. 1991. Collaborative Alliances: Moving from Practice to Theory. Journal of Applied Behavioral Science 27: 3–22.
- Green, R., 1984. Investment incentives, debt, and warrants. J. Financ. Econ. 13, 115–136.
- Greiner LE. 1972. Evolution and Revolution as Organizations Grow. Harvard Business Review 50(4): 37-46.
- Griesinger DW. 1990. The Human Side of Organization. Academy of Management Review 15(3): 478-499.
- Grinblatt M, Hwang CY. 1989. Signalling and the Pricing of New Issues. Journal of Finance 44(2): 393-420.

- Grossman, Sanford, and Oliver Hart, 1982. Corporate financial structure and managerial incentives, in J. J. McCall Ed: The Economics of Information and Uncertainty, University of Chicago Press, Chicago, 123-155
- Grossman, Sanford, and Oliver Hart, 1986. The costs and benefits of ownership: A theory of vertical and lateral integration, Journal of Political Economy 94, 691-719
- Gulati R, Gargiulo M. 1999. Where Do Interorganizational Networks Come From? American Journal of Sociology 104(5): 1439-1493.
- Gulati R, Singh H. 1998. The Architecture of Cooperation: Managing Coordination Costs and Appropriation Concerns in Strategic Alliances. Administrative Science Quarterly 43: 781-814.
- Gulati R. 1995a. Does Familiarity Breed Trust? The Implications of Repeated Ties for Contractual Choice in Alliances. Academy of Management Journal 36(1): 85-112.
- Gulati R. 1995b. Social Structure and Alliance Formation Patterns: A Longitudinal Analysis. Administrative Science Quarterly 40: 619-652.
- Gulati R. 1998. Alliances and Networks. Strategic Management Journal 19: 293-317.
- Gupta AK, Govindarajan V. 2000. Knowledge Flow within Multinational Corporations. Strategic Management Journal 21: 473-496.
- Hagedoorn J. 1990. Organizational Modes of Inter-Firm Co-operation and Technology Transfer. Technovation 10(1): 17-28.
- Hair, J.F.Jr., Anderson, R.E., Tatham, R.L., Black, W.C., 1995. Multivanate Data Analysis with Readings, 4th Edition, Prentice Hall Inc., Englewood Cliffs.
- Hajjar, B. 1989. Financing Small Business in Saudi Arabia, Unpublished PhD Thesis, Loughborough University, UK.
- Hall, B., 2002. The financing of research and development. Working Paper, National Bureau of Economic Research.
- Halpern, P., 1997. Financing Growth in Canada (editor). University of Calgary Press.
- Hamao Y, Packer F, Ritter JR. 2000. Institutional Affiliation and the Role of Venture Capital: Evidence from Initial Public Offerings in Japan. Pacific-Basic Finance Journal 8(5): 529-558.

- Hamel G, Doz Y, Prahalad CK. 1989. Collaborate with Your Competitors, and Win. Harvard Business Review 67(2): 133-139.
- Hamel G. 1991. Competition for Competence and Inter-Partner Learning within International Strategic Alliances. Strategic Management Journal 12 (Summer Special Issue): 83–103.
- Hamel G. 1999. Bringing Silicon Valley Inside. Harvard Business Review 77(5): 71-84.
- Hamilton, G. and Biggart, N. 1988. Market, culture, and authority: a comparative analysis of management and organization in the Far East, American Journal of Sociology, Vol. 94, Supplement, pp. S52-S94.
- Hampden-Turner, C., and Trompenaars, F. 1997. Mastering the infinite game: How East Asian values are transforming business practice. Oxford: Capstone Publishing Limited.
- Hannan M, Freeman J. 1984. Structural Inertia and Organizational Change. American Sociological Review 49: 149-164.
- Hansen MT, Podolny JM, Pfeffer J. 1999. So Many Ties, So Little Time: A Task Contingency Perspective on the Value of Social Capital in Organization. Harvard Business School Working Paper.
- Hansen MT. 1999. Realizing Opportunities: An Interunit Social Capital Model of Knowledge Sharing in Multiunit Companies. Harvard Business School Working Paper.
- Harrigan KR. 1985. Strategies for Joint Ventures. Lexington Books: Lexington, MA.
- Harris, M., Raviv, A., 1991. The theory of capital structure. J. Finance 46, 297–356.
- Harris, Milton and Raviv, Artur, 1979. Optimal incentive contracts with imperfect information, Journal of Economic Theory, 213-259
- Hart, O., 2001. Financial Contracting. Working Paper, Harvard University.
- Hart, O., Moore, J., 1994. A theory of debt based on the alienability of human capital. Q. J. Econ. 109, 841–879.
- Hart, Oliver, 1995. Firms, Contracts, and Financial Structure, Oxford University Press, London.

- Hart, Oliver, and John Moore, 1989. Default and renegotiation: A dynamic model of debt, manuscript, Harvard University
- Hart, Oliver, and John Moore, 1994a. A theory of debt based on the inalienability of human capital, Quarterly Journal of Economics 109, 841-879
- Hart, Oliver, and John Moore, 1994b. The governance of exchanges: Members' cooperatives versus outside ownership, manuscript, Harvard University
- Hart, Oliver, and John Moore, 1995. Debt and seniority: An analysis of the role of hard claims in constraining management, American Economic Review 85, 567-585
- Hart, Oliver., 2000. Financial Contacting. Working Paper, Harvard University
- Hatcher, L. 1994. A step-by-step approach to using the SAS system for factor analysis and structural equation modelling, SAS Institute Inc. USA
- He, Q. 1997. Zhongguo de Xianjing (The Primary Capital Accumulation in Contemporary China), Mirror Books, Hong Kong.
- Hege, U., Palomino, F., Schwienbacher, A., 2003. Determinants of venture capital performance: Europe and the United States. Working Paper, HEC School of Management. Tilburg University and the University of Amsterdam.
- Heide JB, John G. 1988. The Role of Dependence Balancing in Safeguarding Transaction-Specific Assets in Conventional Channels. Journal of Marketing 52(January): 20-35.
- Hellman, T., 1998a. The allocation of control rights in venture capital contracts. Rand Journal of Economics 29, 57–76.
- Hellman, T., 1998b. A theory of corporate venture investing. Working paper, Stanford University.
- Hellman, T., Milius, S., Risk, G., 1995. Apple Computer—Strategic Investment Group. Stanford Graduate School of Business Case #S-SM-21.
- Hellman, T., Puri, M., 2002. Venture capital and the professionalization of start-up firms. Journal of Finance 57, 169–197.
- Hellmann T, Puri M. 2000a. The Interaction Between Product Market and Financing Strategy: The Role of Venture Capital. The Review of Financial Studies 13(4): 959-984.

- Hellmann T, Puri M. 2000b. Venture Capital and the Professionalization of Start-Up Firms: Empirical Evidence. Journal of Finance (forthcoming).
- Hellmann T. 2000. Venture Capitalists: The Coaches of Silicon Valley. In The Silicon Valley Edge: A Habitat for Innovation and Entrepreneurship. Miller W, Lee CM, Gong Hanock M, Rowen H (eds). Stanford University Press: Stanford, CA.
- Hellmann T. 2001. A Theory of Strategic Venture Investing. Journal of Financial Economics (forthcoming).
- Hellmann, T., 2002. IPOs, acquisitions and the use of convertible securities in venture capital. Working Paper, Stanford University.
- Hellmann, Thomas, and Manju Puri 2000. The interaction between product market and financing strategy: The role of venture capital. Review of Financial Studies 13 (Winter): 959–84.
- Hellmann, Thomas, and Manju Puri 2002. Venture Capital and the Professionalization of Start-ups: Empirical Evidence, Journal of Finance, v.57, n.1, 169-97.
- Henderson J, Leleux B. 2001. Corporate Venture Capital: Leveraging "Strategic" Investments. Paper presented at the 21st Annual International Conference of the Strategic Management Society.
- Hennart JF. 1988. A Transaction Costs Theory of Equity Joint Ventures. Strategic Management Journal 9: 361-374.
- Higashide H, Birley S. 2000. Value Created through the Socially Complex Relationship Between the Venture Capitalist and the Entrepreneurial Team.
- Higgins MC, Gulati R. 2001. Getting Off to A Good Start: The Effects of Top Management Team Affiliations on Prestige of Investment Bank And IPO Success. Working paper.
- Hines HH. 1957. Effectiveness of "Entry" by Already Established Firms. Quarterly Journal of Economics 71: 132-150.
- Hite JM, Hesterly WS. 1999. Qualities of Embedded Network Ties of Emerging Entrepreneurial Firms. Frontiers of Entrepreneurship Research. Babson College: Wellesley, MA.
- Hite JM, Hesterly WS. 2001. The Evolution of Firm Networks: From Emergence to Early Growth of the Firm. Strategic Management Journal 22: 275-286.

- Hitt MA, Dacin MT, Levitas E, Arregle J-L, Borza A. 2000. Partner Selection in Emerging and Developed Market Contexts: Resource-Based and Organizational Learning Perspectives. Academy of Management Journal 43(3): 449-467.
- Hobday M. 1994. The Limits of Silicon Valley: A Critique of Network Theory. Technology Analysis and Strategic Management 6: 231-243.
- Hofer CW, Schendel D. 1978. Strategy Formulation: Analytical Concepts. West: St. Paul, MN.
- Hoffman, C.A., 1972. The Venture Capital Investment Process: A Particular Aspect of Regional Economic Development, Unpublished PhD, Department of Economics, University of Texas at Austin, US.
- Hofstede, Geert 1980. Culture's Consequences: International Differences in Work-Related Values. Beverly Hills, CA: Sage Publications.
- Holderness, C.G., 2003. A survey of blockholders and corporate control. Economic Policy Review 9, 51–64.
- Holmstrom, Bengt, 1979. Moral Hazard and Observability. Bell Journal of Economics, 74-91
- Hough, L. M. 1998. Personality at work: Issues and evidence. In M. Hakel (Ed.), Beyond multiple choice: Evaluating alternatives to traditional testing for selection (pp. 131-166). Mahwah, NJ: Lawrence Erlbaum Associates, Inc.
- Hsu D. 2000. Do Venture Capitalists Affect Commercialization Strategies at Start-Ups? MIT Sloan School of Management, MIT IPC Working Paper 00-009.
- Hsu, D., 2002. Do entrepreneurs pay for affiliation? Working Paper, MIT Sloan School of Management.
- http://www.altassets.com/casefor/countries/2001/nz3769.php
- http://www.oycf.org/Perspectives/18\_093002/Economy\_Venture\_China.htm.
- Hu L-T, Bentler PM. 1999. Cut-Off Criteria for Fit Indexes in Covariance Structure Analysis: Conventional Criteria Versus New Alternatives. Structural Equation Modeling: A Multidisciplinary Journal 6: 1-55.
- Huang, Jack T.J. 2003. China Focuses on Venture Capital and M&A: New Rules on Foreign VC Investments Open up Easier Access, Jones Day Commentaries.
- Huber GP. 1991. Organizational Learning: The Contributing Processes and the Literature. Organization Science 2(1): 88-115.

- Hui, C.H. and H.C. Triandis 1986. Individualism-Collectivism: A Study of Cross-Cultural Researchers, Journal of Cross-Cultural Psychology, 17 (2), 225–48.
- Hunt, H.D., Sparkman, R.D., and Wilcox, J., 1982. The Pretest in Survey Research: Issues and Preliminary Findings, Journal of Marketing Research, pp. 269 273.
- Huntsman, B., and Hoban, J.P., 1980. Investment in New Enterprises: Some Empirical Observations on Risk, Return, and Market Structure, Financial Management, pp.
- Hwang, K. K. 1987. Face and favour: The Chinese power game. American Journal of Sociology, 92: 944–974
- Hwang, Kwang-kuo 1987. Face and Favor: The Chinese Power Game, American Journal of sociology, 92 (January), 944–74.
- Inderst, R., Muller, H., 2001. Competition and efficiency in the market for venture capital. Working Paper, University of Mannheim.
- Inkpen AC, Dinur A. 1998. Knowledge Management Processes and International Joint-Ventures. Organization Science 9(4): 454-468.
- Inkpen AC. 1996. Creating Knowledge Through Collaboration. California Management Review 39(1): 123-140.
- Ivy, R., 1997. Entrepreneurial Strategies and Problems in Post Communist Europe: A Survey of SMEs in Slovakia, Journal of Small Business Management, Vol. 35, (3), pp. 93-97.
- Jacobs D. 1974. Dependency and Vulnerability: An Exchange Approach to the Control of Organizations. Administrative Science Quarterly 19: 45-59.
- Jacobs, J. B. 1982. The concept of Guanxi and local politics in a rural Chinese cultural setting. In S. Greenblatt, R. Wilson, and A.Wilson (Eds.), Social interaction in Chinese society. New York: Praeger Publishers.
- Jacobs, J.B. 1979. A Preliminary Model of Particularistic Ties in Chinese Political Alliances: Kan-ching and Kuan-his in a Rural Taiwanese Township, China Quarterly, 78, 237–73.
- Jain BA, Kini O. 1995. Venture Capitalist Participation and the Post-Issue Operating Performance of IPO Firms. Managerial and Decision Economics 16: 593-606.

- Jain BA, Kini O. 2000. Does the Presence of Venture Capitalists Improve the Survival Profile of IPO Firms? Journal of Business Finance and Accounting 27(9and10): 1139-1176.
- James, C., 1987. Some evidence on the uniqueness of bank loans. Journal of Financial Economics 19, 217–235.
- James, L.R., Muliak, S.A., and Brett, J.M., 1982. Causal Analysis: Assumptions, Models and Data, Sage, Beverly hills, CA
- Jankowicks, A.D., 1995. Business Research Projects, Second Edition, Thomson International Business Press, UK.
- Jarillo JC 1989. Entrepreneurship and growth: the strategic use of external resources. J Bus Venturing 4:133–147.
- Jarillo JC. 1989. Entrepreneurship and Growth: The Strategic Use of External Resources. Journal of Business Venturing 4: 133-147.
- Jeng, L. and P. Wells. 2000. The Determinants of Venture Capital Funding: Evidence across Countries. Journal of Corporate Finance. 6, pp. 241-89.
- Jensen M and Meckling W, 1976. Theory of the firm: Managerial behavior, agency costs, and ownership structure, Journal of Financial Economics 3, 305-360
- Jensen M, and Murphy K, 1990. Performance pay and top management incentives, Journal of Political Economy 98, 225-263
- Jensen, M., 1989. Eclipse of the public corporation. Harvard Business Review 5, 61–74.
- Jensen, M., 1993. The modern industrial revolution, exit, and the failure of internal control systems. Journal of Finance 48, 831–880.
- Jensen, M., Warner, J., 1988. The distribution of power among corporate managers, shareholders, and directors. Journal of Financial Economics 20, 3–24.
- Jensen, M.C., 1986. Agency costs of free cash flow, corporate finance, and takeovers. Am. Econ. Rev. 76, 323–329.
- Jiang, F. 2006. The determinants of the effectiveness of foreign direct investment in China: an empirical study of joint and sole ventures, International Journal of Management, Vol. 23 No. 4, pp. 891-909.
- Jingu, Takeshi, 2002. Moving Forward in Reforming China's Capital Market, Nomura Research Institute, No. 40.

- Johannisson B. 2000. Networking and Entrepreneurial Growth. In Handbook of Entrepreneurship. Sexton D, Landström H (eds). Blackwell Publishers: Oxford: 368-386.
- John G, Reve T. 1982. Reliability and Validity of Key Informant Data from Dyadic Relationships in Marketing Channels. Journal of Marketing Research 19: 517-524.
- Johnson JL, Cullen JB, Sakano S, Takenouchi H. 1996. Setting The Stage for Trust and Strategic Integration in Japanese-U.S. Cooperative Alliances. Journal of International Business Studies 27(5): 981-1004.
- Jones, C., Rhodes-Kropf, M., 2003. The price of diversifiable risk in venture capital and private equity. Working Paper, Columbia University.
- Jones-Evans and Westhead 1996. The high technology small firm sector in the UK. International Journal of Entrepreneurial Behaviour and Research. Bradford. Vol. 2, Iss. 1; pg. 15
- Joreskog KG, Sorbom D. 1988. LISREL 7: A Guide to the Program and Applications. SPSS, Inc.: Chicago, IL.
- Kale P, Singh H, Perlmutter H. 2000. Learning and Protection of Proprietary Assets in Strategic Alliances: Building Relational Capital. Strategic Management Journal 21: 217-237.
- Kang, Jun-Koo, and Shivdasani A, 1995, Firm performance, corporate governance, and top executive turnover in Japan, Journal of Financial Economics 38, 29-58
- Kang, Michael, summary of China venture capitals Q3 2005, http://www.connect.org/globalconnect/taipei/documents/SummaryofChinaVentureCapitals.pdf
- Kann A. 2000. Strategic Venture Capital Investing by Corporations: A Framework for Structuring and Valuing Corporate Venture Capital Programs. Unpublished dissertation, Stanford University.
- Kanniainen, V., Keuschnigg, C., 2003. The optimal portfolio of start-up firms in venture capital finance. J. Corp. Finance 9, 521–534.
- Kanniainen, V., Keuschnigg, C., 2004. Start-up investment with scarce venture capital support. J. Bank. Financ. 28, 1935–1959.
- Kanter RM. 1985. Supporting Innovation and Venture Development in Established Firms. Journal of Business Venturing 1: 47-60.

- Kao, J. 1993. The worldwide web of Chinese businesses, Harvard Business Review, Vol. 71 No. 2, pp. 24-36.
- Kaplan SN and Strömberg P, 2004. Characteristics, Contracts, and Actions: Evidence from Venture Capitalist Analyses, Journal of Finance, American Finance Association, vol. 59(5), pages 2177-2210.
- Kaplan, S. and Stromberg, P. 2003. Financial contracting theory meets the real world: an empirical analysis of venture capital contracts, Review of Economic Studies, Vol. 70 No. 2, pp. 317-41.
- Kaplan, S., Schoar, A., 2003. Private equity performance: returns, persistence, and capital flows. Working Paper, University of Chicago.
- Kaplan, S., Stromberg, P., 2000. How do venture capitalists choose investments? Working Paper, University of Chicago.
- Kaplan, S., Stromberg, P., 2001a. Financial contracting meets the real world: an empirical analysis of venture capital contracts. Review of Economic Studies 2002, 1-35.
- Kaplan, S., Stromberg, P., 2001b. Venture capitalists as principals: contracting, screening, and monitoring. American Economic Review, Papers and Proceedings (May).
- Kaplan, Steven, 1994a. Top executives, turnover, and firm performance in Germany, Journal of Law, Economics, and Organization 10, 142-159
- Kaplan, Steven, 1994b. Top executive rewards and firm performance: A comparison of Japan and the United States, Journal of Political Economy 102, 510-546
- Kaplan, Steven, and Bernadette Minton, 1994. Appointments of outsides to Japanese boards: Determinates and implications for managers, Journal of Financial Economics 36, 225-257
- Kariuki, N. 1995. The Effects of Liberalisation on Access to Bank Credit in Kenya, Small Enterprise Development 6 (1); pp. 15-23.
- Karsal, J., Wright, M., Dudzinski, Z., and Morovic, J., 1998. Screening and Valuing Venture Capital Investments: Evidence from Hungary, Poland, and Slovakia, 10, pp. 203 224.
- Katz ML, Shapiro C. 1985. Network Externalities, Competition, and Compatibility. American Economic Review 75: 424-440.

- Katz ML, Shapiro C. 1986. Technology Adoption in the Presence of Network Externalities. Journal of Political Economy 94(4): 822-841.
- Kazanjian RK, Drazin R. 1989. An Empirical Test of a Stage of Growth Progression Model. Management Science 35: 1489-1503.
- Kazanjian RK, Drazin R. 1990. A Stage-Contingent Model of Design and Growth for technology-based New Ventures. Journal of Business Venturing 5: 137-150.
- Kazanjian RK. 1988. Relation of Dominant Problems to Stages of Growth in Technology-Based New Ventures. Academy of Management Journal 31(2): 257-279.
- Keeton, W.R., 1995. Do Bank Mergers Reduce Lending to Businesses and Farmers? New Evidence from Tenth District States, Federal Reserve bank of Kansas City, Economic Review, 81,(3), pp.63-75.
- Keeton, W.R., 1997. The Effects of Mergers on Farm and Business Lending at Small Banks New Evidence from Tenth District States, Working Paper, Federal Reserve bank of Kansas City.
- Keil T. 2000. External Corporate Venturing: Cognition, Speed, and Capability Development. Doctoral Dissertation, Institute of Strategy and International Business, Helsinki University of Technology.
- Kelley D, Rice M. 2000. Knowledge-Based Resources as a Foundation for Alliance Formation in Entrepreneurial Firms. Frontiers of Entrepreneurship Research. Babson College: Wellesley, MA.
- Kelley D, Spinelli S. 2001. The Role of Corporate Investor Relationships in the Formation of Alliances for Corporate Venture Capital Funded Startups. Paper presented at the Babson College-Kauffman Foundation Entrepreneurship Research Conference 2001.
- Keloharju M, Kulp K. 1996. Market-to-Book Ratios, Equity Retention, and Management Ownership in Finnish Initial Public Offerings. Journal of Banking and Finance (20)9: 1583-1599.
- Khanna T. 1998. The Scope of Alliances. Organization Science 9(3): 340-355.
- King, A. Y., 1991. Kuan-hsi and network building: A sociological interpretation. Daedalus, 120(2), 63-84.
- Kipnis, A. B. 1997. Producing guanxi: Sentiment, self, and subculture in a north China village. Raleigh, NC: Duke University Press.

- Kirilenko, A., 2001. Evaluation and control in venture finance. Journal of Finance 56, 565–588.
- Klein B, Crawford RG, Alchian AA. 1978. Vertical Integration, Appropriable Rents, and the Competitive Contracting Process. Journal of Law and Economics 21: 297-326.
- Kline, Rex B., 2005. Principles and practice of structural equation modeling. The Guilford Press
- Knight, M. 1998. Developing countries and the Globalisation of Financial Markets', World Development, Vol.26, No.7, pp. 1185- 1200.
- Kogut B, Zander U. 1992. Knowledge of the Firm, Combinative Capabilities, and the Replication of Technology. Organization Science 3(3): 383-397.
- Kogut B, Zander U. 1993. Knowledge of the Firm and the Evolutionary Theory of Multinational Corporation. Journal of International Business Studies 24(4): 625-645.
- Kogut B. 1988. Joint Ventures: Theoretical and Empirical Perspectives. Strategic Management Journal 9(4): 319-332.
- Kortum S, Lerner J. 2000. Assessing the Contribution of Venture Capital to Innovation. RAND Journal of Economics 31(4): 674-692.
- Kortum, S. and J. Lerner. 2000. Does Venture Capital Spur Innovation? Rand Journal of Economics. 31, pp. 674-92.
- Kreps, David, 1990. Corporate Culture and Economic theory, in J. Alt and K. Shepsle, Eds,: Perspectives on Positive Political Economy (University Press, Cambridge)
- Krinsky I, Rotenberg W. 1989. Signalling and the Valuation of Unseasoned New Issues Revisited. Journal of Financial and Quantitative Analysis 24(2): 257-266.
- Krosnick JA. 1999. Survey Research. Annual Review of Psychology 50: 537-567.
- Kumar R, Nti KO. 1998. Differential Learning and Interaction in Alliance Dynamics: A Process and Outcome Discrepancy Model. Organization Science 9(3): 356-367.
- Laamanen T, Autio E. 1996. Dominant Dynamic Complementarities and Technology-Motivated Acquisitions of New, Technology-Based Firms. International Journal of Technology Management 12(7/8, Special issue on Resources for SME Innovation): 769-786.

- Lado AA, Boyd NG, Hanlon SC. 1997. Competition, Cooperation, and the Search for Economic Rents: A Syncretic Model. Academy of Management Review 22(1): 110-141.
- Landström H. 1990. Co-operation Between Venture Capital Companies and Small Firms. Entrepreneurship and Regional Development 2: 345-362.
- Lane PJ, Lubatkin M. 1998. Relative Absorptive Capacity and Interorganizational Learning. Strategic Management Journal 19: 461-477.
- Lang JW. 1996. Strategic Alliances between Large and Small High-Tech Firms (The Small Firm Licensing Option). International Journal of Technology Management Special Issue for SME Innovation 12(7/8): 796-807.
- Lang, G., and Heiss, G., 1984. A Practical Guide Research Methods, University Press of America, USA
- Lange J, Bygrave W, Nishimoto S, Roedel JR, Stock W. 2000. Smart Money? The Impact of Having Top Venture Capital Investors and Underwriters Backing a Venture. Venture Capital: An International Journal of Entrepreneurial Finance 3(4): 309-326.
- LaPorta, R., Lopez de-Silanes, F., Shleifer, A., Vishny, R., 1997. Legal determinants of external finance. Journal of Finance 52, 1131–1150.
- LaPorta, R., Lopez de-Silanes, F., Shleifer, A., Vishny, R., 1998. Law and finance. Journal of Political Economy 106, 1113–1155.
- Larson A, Starr JA. 1993. A Network Model of Organization Formation. Entrepreneurship Theory and Practice Winter 1993: 5-15.
- Larson A. 1991. Partner Networks: Leveraging External Ties to Improve Entrepreneurial Performance. Journal of Business Venturing 6: 173-188.
- Larson A. 1992. Network Dyads in Entrepreneurial Settings: A Study of the Governance of Exchange Relationships. Administrative Science Quarterly 37: 76-104.
- Larsson R, Finkelstein S. 1999. Integrating Strategic, Organizational, and Human Resource Perspectives on Mergers and Acquisitions: A Case Survey of Synergy Realization. Organization Science 10(1): 1-26.
- Lau, D. 1999. Behind the Great Wall: China opens its doors to domestic and foreign venture capital funds, Venture Capital Journal, July 1, pp. 48-50.

- Lautanen, T. 2000. Modelling Small Firms' Decisions to Export Evidence From Manufacturing Firms in Finland, 1995, Small 3usiness Economics, 14,2, pp. 107 124.
- Lazear, Edward, 1956. Salaries and Piece-rates, Journal of Business, 59(3),405-431
- Leana CR, Van Buren HJ. 1999. Organizational Social Capital and Employment Practices. Academy of Management Review 24(3): 538-555.
- LeClair J, Hadden J, Kendall M, Goldtein J, Schichiano K, Cody M, Stevens S, Olton M. 2000. Three-Sided Investments in the Age of the Internet. In The Corporate Venturing Directory and Yearbook. Barry D (ed). Asset Alternatives, Inc.: Wellesley, MA: 31-35.
- Lee C, Lee K, Pennings JM. 2001. Internal Capabilities, External Networks, and Performance: A Study on Technology-Based Ventures. Strategic Management Journal 22: 615-640.
- Lee PM. 2001. What's in a Name.com?: The Effects of '.com' Name Changes on Stock Prices and Trading Activity. Strategic Management Journal 22: 793-804.
- Lee, Don Y. and Dawes, Philip L. 2005. Guanxi, Trust, and Long-term Orientation in Chinese Business Markets, Journal of International Marketing, Vol. 13, No. 2, 2005 pp. 28-56
- Lee, P., Wahal, S., 2002. Venture capital, certification, and IPOs. Working paper, Emory University.
- Leland H, Pyle D. 1977. Information Asymmetries, Financial Structure and Financial Intermediation. Journal of Finance 32: 371-387.
- Lerner J. 1994. Venture Capitalists and the Decision to Go Public. Journal of Financial Economics 35: 293-316.
- Lerner J. 1995. Venture Capitalists and the Oversight of Private Firms. Journal of Finance 50(1): 301-318.
- Lerner, J., 1998. "Angel" financing and public policy: an overview. Journal of Banking and Finance 22, 773–783.
- Lerner, J., 1999. The government as venture capitalist: the long-run impact of the SBIR program. Journal of Business 72, 285–318.
- Lerner, J., 2001. A note on corporate venture capital. Harvard Business School Case #9-202-036.

- Levénson, AR. and Willard, K.L., 2000. 'DO Firms Get the Financing They Want? Measuring Credit Rationing Experienced by Small Businesses in the US', Small Business Economics, 14,2, pp 83-94
- Levinthal DA. 1991. Organizational Adaptation, Environmental Selection, and Random Walks. Administrative Science Quarterly 36: 397-420.
- Levy, B 1993. Obstacles to Developing Indigenous Small and Medium Sized Enterprises an Empirical Assessment, The World Bank Economic Review 7(1), pp 65-83
- Li H, Atuahene-Gima K. 2001. Product Innovation Strategy and Performance of New Technology Ventures in China. Academy of Management Journal (forthcoming).
- Lieberthal, Kenneth and Lampton, David M., 1992. Bureaucracy, politics, and decision making in post-Mao China Berkeley; Oxford: University of California Press.
- Lieberthal, Kenneth and Oksenberg, Michel, 1988. Policy Making in China: Leaders, Structures and Processes, Princeton University Press.
- Lieberthal, Kenneth, 1995. Governing China: from revolution through reform, W. W. Norton and Company, Inc. New York
- Liebeskind JP, Oliver AL, Zucker L, Brewer M. 1996. Social Networks, Learning and Flexibility: Sourcing Scientific Knowledge in New Biotechnology Firms. Organization Science 7(4): 428-443.
- Lin TH, Smith RL. 1998. Insider Reputation and Selling Decisions: The Unwinding of Venture Capital Investments During Equity IPOs. Journal of Corporate Finance 4: 241-263.
- Litwin MS. 1995. How to Measure Survey Reliability and Validity. Sage Publications: Thousand Oaks, CA.
- Liu, A. L., Friedman, R. A., and Chi, S. C. 2005. 'Ren Qing' versus the 'Big Five': The role of culturally sensitive measures of individual difference in distributive negotiations. Management and Organization Review, 1: 225–247.
- Liu, J. 2005. Venture capital in China status quo and future trends, working paper, University of Cambridge, Cambridge.

- Liu, L. 2007. An overview of China's financial markets, in Neftci, S. and Menager-Xu, M. (Eds), China's Financial Markets: An Insider's Guide to How the Markets Work, Elsevier Academic Press, San Diego, CA, pp. 50-72.
- Ljungqvist AP. 1999. IPO Underpricing, Wealth Losses and the Curious Role of Venture Capitalists in the Creation of Public Companies. Working paper.
- Ljungqvist, A., Richardson, M., 2003. The cash flow, return and risk characteristics of private equity. Working Paper, National Bureau of Economic Research.
- Loehlin JC. 1987. Latent Variable Models: An Introduction to Factor, Path, and Structural Analysis. Erlbaum: Hillsdale, NJ.
- Logue DE. 1973. On the Pricing of Unseasoned Equity Issues: 1965-1969. Journal of Financial and Quantitative Analysis 8: 91-103.
- Lorenz A. 1989. Venture Capital Today. Woodhead Faulkner: London.
- Lorenzoni G, Lipparini A. 1999. The Leveraging of Interfirm Relationships as a Distinctive Organizational Capability: A Longitudinal Study. Strategic Management Journal 20: 317-338.
- Lorenzoni G, Ornati O. 1988. Constellations of Firms and New Ventures. Journal of Business Venturing 3: 41-57.
- Loughran, Timothy, Jay Ritter, and Kristian Rydqvist, 1994. Initial public offerings: International insights, Pacific-Basin Finance Journal 2, 165-199
- Low, C. 2002. Corporate Governance: An Asia-Pacific Critique, Sweet and Maxwell Asia, Hong Kong.
- Lu JW, Beamish PW. 2001. The Internationalization and Performance of SMEs. Strategic Management Journal 22: 565-586.
- Lubman, S. 1999. Bird in a Cage: Legal Reform in China after Mao, Stanford University Press, Stanford, CA.
- Luo, J.-D. 2005. Particularistic trust and general trust: A network analysis in Chinese organizations. Management and Organization Review, 1: 437–458.
- Luo, Y. D. 2000. Guanxi and Business. Hackensack, NJ: World Scientific.
- Luo, Y., Chen, M., 1997. Does Guanxi Influence Firm Performance? Asia Pacific Journal of Management 14, 1-16.

- Lyles MA, Salk JE. 1996. Knowledge Acquisition from Foreign Parents in International Joint Ventures: An Empirical Examination in the Hungarian Context. Journal Of International Business Studies 27(5): 877-903.
- MacCallum RC, Browne MW, Sugawara HM. 1996. Power Analysis and Determination of Sample Size for Covariance Structure Modeling. Psychological Methods 1(2): 130-149.
- Mace, Myles, 1971. Directors, Myth, and Reality, Harvard Business School Press, Boston
- MacKinnon DP, Warsi G, Dwyer JH. 1995. A Simulation Study of Mediated Effect Measures. Multivariate Behavioral Research 30(1): 41-62.
- MacKinnon, D. P., Warsi, G., and Dwyer, J. H. 1995. A simulation study of mediated effect measures. Multivariate Behavioral Research, 30(1), 41-62.
- MacMillan IC, Day DL. 1987. Corporate Ventures into Industrial Markets: Dynamics of Aggressive Entry. Journal of Business Venturing 2(1): 29-40.
- MacMillan IC, Kulow DM, Khoylian R. 1988. Venture Capitalists' Involvement in Their Investments: Extent and Performance. Journal of Business Venturing 4: 27-47.
- Macmillan, I.C., Zemann, and Subba Narasimha, P.N., 1987. Critena Distinguishing Successful from Unsuccessful Ventures in the Venture Screening Process, Journal of Business VentUnng, 2, pp. 122—137.
- Macneil, I. R., 1974. The Many Futures of Contracts, Southern California Law Review, Vol. 47, pp. 691-816.
- Macneil, I. R., 1978. Contracts: Adjustment of Long-Term Economic Relations Under Classical, Neoclassical, and Relational Contract Law, Northwestern University Law Review, Vol. 72, No. 5, Part 2, pp. 854-905.
- Madhok A, Tallman SB. 1998. Resources, Transactions and Rents: Managing Value Through Interfirm Collaborative Relationships. Organization Science 9(3): 326-339.
- Majumdar, S K 2000. Sluggish Giants, Sticky Cultures, and Dynamic Capability Transformation, Journal of Businesses Venturing, 15, (1), pp. 59 78.
- Malhotra, N.K., 1987. Validity and Structural Reliability of Multidimensional Scaling, Journal of Marketing Research, 24, pp. 164 173.

- Malhotra, N.K., 1999. Marketing Research an Applied Orientation, Prentice Hall, Inc., NJ.
- Manigart S, Baeyens K, Van Hyfte W. 2001. The Survival of Venture Capital Backed Companies. Working paper.
- Manigart S, Van Hyfte W. 1999. Post-Investment Evolution of Belgian Venture Capital Backed Companies: An Empirical Study. Frontiers of Entrepreneurship Research. Babson College: Wellesley, MA.
- Manigart, S., 1993. What Drives The Creation of a Venture Capital Firm?, Frontiers of Entrepreneurship Research, pp. 511 524.
- Manigart, S., Waele, KD., Wright, M., Robbie, K., Desbrieres, P., Sapienza, H., Beekman, M., 2000. Venture Capitalists' Investment Appraisal and Accounting Information: A Comparative Study of The US, UK, France, Belgium and Holland.
- Manigart, S., Wright, M., Robbie, K., Desbrieres, P., and Waele, K.D., 1997. Venture Capitalists' Appraisal of Investment Projects: An Empirical European Study, Entrepreneurship Theory and Practice, pp. 29 43.
- Mann, J. 1997. Beijing Jeep: The Short, Unhappy Romance of American Business in China, 2nd ed., Simon and Schuster, New York, NY.
- Manne, Henry, 1965. Mergers and the market for corporate control, Journal of Political Economy 75, 110-126
- March, J., 1988. Managing Financial Services Marketing, Pitman, London.
- Marson, Allan, Matthew McGinn, and Flora Huang, 2002. New Ways Out for Venture Capital Investors in China. China Business Review, July-August 2002: 30-35.
- Martin, W.S., 1978. Effects of Scaling on the Correlation Coefficient: Additional Considerations, Journal of Marketing Research, 151 pp. 304 8. Massachusetts.
- Mast R. 1991. The Changing Nature of Corporate Venture Capital Programs. European Venture Capital Journal (March/April): 26-33.
- Maula MVJ, Murray G. 2000a. Corporate Venture Capital and the Creation of US Public Companies: The Impact of Sources of Venture Capital on the Performance of Portfolio Companies. Forthcoming in Creating Value: Winners in the New Business Environment. Hitt MA, Amit R, Lucier C, Nixon RD (eds). Blackwell Publishers: Oxford, UK.

- Maula MVJ, Murray G. 2000b. Corporate Venture Capital and the Exercise of the Options to Acquire. R&D Management.
- Maula, Autio and Murray 2003. Prerequisites for the creation of social capital and subsequent knowledge acquisition in corporate venture capital. Venture Capital, Apr-Jun2003, Vol. 5 Issue 2, p117, 18p
- Maula, M. V. J. 2001. Corporate venture capital and the value-added for technology-based new firms, Helsinki University of Technology Institute of Strategy and International Business
- Maula, M.V.J., and G. Murray. 2000. Corporate Venture Capital and the Creation of U.S. Public Companies: The Impact of Sources of Venture Capital on the Performance of Portfolio Companies. Paper presented at the 20th Annual International Conference of Strategic Management Society.
- Mayer, Charles S. and Piper, Cindy 1982. A Note on the Importance of Layout in Self- Administered Questionnaires, Journal of Marketing Research, 19, pp. 390 391.
- McDougall P, Covin JG, Robinson RB Jr, Herron L. 1994. The Effects of Industry Growth and Strategic Breadth on New Venture Performance and Strategy Content. Strategic Management Journal 15: 537-554.
- McDougall P, Robinson RB Jr, DeNisi AS. 1992. Modeling New Venture Performance: An Analysis of New Venture Strategy, Industry Structure, and Venture Origin. Journal of Business Venturing 7: 267-289.
- McDougall P, Robinson RB Jr. 1990. New Venture Strategies: An Empirical Identification of Eight 'Archetypes' of Competitive Strategies for Entry. Strategic Management Journal 11: 447-467.
- McGee JE, Dowling MJ, Megginson WL. 1995. Co-operative Strategy and New Venture Performance: The Role of Business Strategy and Management Experience. Strategic Management Journal 16: 565-580.
- McGee JE, Dowling MJ. 1994. Using R&D Cooperative Agreements to Leverage Managerial Experience: A Study of Technology-Intensive New Ventures. Journal of Business Venturing 9: 33-48.
- McGrath RG. 2000. Entrepreneurship, Small Firms, and Wealth Creation: A Framework Using Real Options Reasoning. Forthcoming in Handbook of Strategy and Management. Pettigrew A, Thomas H, Whittington R. (eds). Sage Publications.

- McGrath, R. 1997. A real options logic for initiating technology positioning investments, Academy of Management Review, Vol. 22 No. 2, pp. 974-96.
- McKinsey & Co. 1998. U.S. Venture Capital-Industry Overview and Economics. Summary Document.
- McMohan, R.G.P. 1999. Modelling the Extent of Financial Reporting Practices Amongst Australian Manufacturing SMEs, Small Business Economics, 13, (2), pp. 81 86.
- McNally K. 1997. Corporate Venture Capital: Bridging the Equity Gap in the Small Business Sector. Routledge: London.
- Medsker, G., Williams, J., and Holahan, P. 1994. A review of current practices for evaluating causal models in organizational behavior and human resources management research. Journal of Management, 20: 439–464.
- Megginson WL, Weiss KA. 1991. Venture Capital Certification in Initial Public Offerings. Journal of Finance 46: 879-903.
- Meier, R. and Pilgrim, M. 1994. 'Policy-Induced Constraints on Small Enterprise Development in Asian Countires', Small Enterprise Development 5 (2), pp. 32-38.
- Menard, S. 1995. Applied logistic regression analysis. Sage University paper series on quantitative applications in the social sciences, 07-106. Thousand Oaks, CA: Sage.
- Michaely R, Shaw WH. 1995. Does the Choice of Auditor Convey Quality ion an Initial Public Offering? Financial Management 24(4): 15-30.
- Milhaupt, C., 1997. The market for innovation in the United States and Japan: venture capital and the comparative governance debate. Northwestern University Law 91, 865–898.
- Miller A, Spann MS, Lerner L. 1991. Competitive Advantages in New Corporate Ventures: The Impact of Resource Sharing and Reporting Level. Journal of Business Venturing 6: 335-350.
- Miller D, Shamsie J. 1996. The Resource-Based View of the Firm in Two Environments: The Hollywood Film Studios from 1936 to 1965. Academy of Management Journal 39: 519-543.
- Mintzberg H., 1973. The Nature of Managerial Work, New York: Harper and Row

- Mishra CS, Gobeli DH. 2000. Strategic Value of Corporate Venture Capital Programs. The Journal of Private Equity (Summer): 55-64.
- Mishra, A.K. 1996. Venture Capital Financing in India, (Shipra Publications: New Delhi, India).
- Mitchell W, Singh K. 1992. Incumbents' Use of Pre-Entry Alliances Before Expansion into New Technical Subfields of an Industry. Journal of Economic Behavior and Organization 18: 347-372.
- Mitchell W, Singh K. 1996. Survival of Business Using Collaborative Relationships to Commercialize Complex Goods. Strategic Management Journal 17: 169-195.
- Mitchell, Falconer, Gavin Reid, and Nick Terry 1997. Venture capital supply and accounting information system development. Entrepreneurship theory and practice 21(4), 45-62.
- Mohammad Abalkhail, 1999. 'Financing Small Firms in Saudi Arabia', Unpublished Doctorate Thesis for the Award of PhD, Loughborough University, U.K.
- Mohr J, Spekman R. 1994. Characteristics of Partnership Success: Partnership Attributes, Communication Behavior, and Conflict Resolution Techniques. Strategic Management Journal 15: 135-152.
- Moskowitz, T., Vissing-Jorgensen, A., 2002. The returns to entrepreneurial investment: a private equity premium puzzle? American Economic Review 92, 745–778.
- Mowery DC, Oxley JE, Silverman BS. 1996. Strategic Alliances and Interfirm Knowledge Transfer. Strategic Management Journal 17(Winter Special Issue): 77-91
- Mulaik SA, Millsap RE. 2000. Doing the Four-Step Right. Structural Equation Modeling 7(1): 36-73.
- Muzyka, D. Birley, S. and Leleux, B. 1996. Trade-Offs in the Investment Decisions of European Venture Capitalists, Journal of Business Venturn, Vol. 11, pp. 273-287.
- Myers, R. 1990. Classical and modern regression with applications. Boston, MA: Duxbury.
- Nahapiet J, Ghoshal S. 1998. Social Capital, Intellectual Capital and the Organizational Advantage. Academy of Management Review 23(2): 242-266.

- Nasscom, 2000. 'Enabling a Quantum Leap in Successful Indian Venture Creation', New Delhi.
- Nee, V. 1992. Organizational dynamics of market transition: Hybrid forms, property rights, and mixed economy in China. Administrative Science Quarterly, 37: 1–27.
- Ng, K.-Y., and Chua, R. Y. J. 2006. Do I contribute more when I trust more? Differential effects of cognition- and affect-based trust. Management and Organization Review, 2: 43–66.
- Niederkofler M. 1991. The Evolution of Strategic Alliances: Opportunities for Managerial Influence. Journal of Business Venturing 6: 237-257.
- Nohria N, Garcia-Pont C. 1991. Global Strategic Linkages and Industry Structure. Strategic Management Journal 12 (Summer Special Issue): 105-124.
- Nonaka I, Takeuchi H. 1995. The Knowledge-Creating Company. Oxford University Press: New York, NY.
- Norton, E. and Tenenbaum, B.H., 1992. Factors Affecting the Structure of US Venture Capital Deals, Journal of Small Business Management, 30, (3), pp.20 27.
- Norton, E. and Tenenbaum, B.H., 1993. The Effects of Venture Capitalists' Characterstics on the Structure of Venture Capital, Journal of Small Business Management, 31,(4),pp.32-42.
- Nuechterlein, J. 2000. International venture capital: the role of start-up financing in the United States, Europe, and Asia, working paper, Council on Foreign Relations, New York, NY.
- Nunnally JC. 1978. Psychometric Theory, second edition. McGraw-Hill: New York, NY.
- NVCA. 2001. The Venture Capital Industry: An Overview. Online document, Url: <a href="http://www.nvca.org/def.html">http://www.nvca.org/def.html</a>, Referred 2001-10-08.
- Oehler, A., Pukthuanthong, K., Rummer, M. and Walker, T. 2006. Venture capital in Europe: closing the gap to the US, in Gregoriou, G., Kooli, M. and Kra"ussl, R. (Eds), Venture Capital in Europe, Elsevier, Amsterdam.
- Orru, M., Biggart, N. and Hamilton, G. 1991. "Organizational isomorphism in East Asia", in Powell, W. and DiMaggio, P. (Eds), The New Institutionalism in Organizational Analysis, University of Chicago Press, Chicago, IL, pp. 361-89.

- Osborn RN, Hagedoorn J. 1997. The Institutionalization and Evolutionary Dynamics of Interorganizational Alliances and Networks. Academy of Management Journal 40(2): 261-278.
- Ostgaard A, Birley S. 1996. New Venture Growth and Personal Networks. Journal of Business Research 36: 37-50.
- OTCEI, Growth Equity Market Report, 2000. Over The Counter Exchange of India Report.
- Overall, J.E, 1980. Power of Chi-Square Tests for 2 x 2 Contingency Tables with Small Expected Frequencies, Psychological Bulletin, pp., 132 135.
- Pagano, Marco, F. Panetta, and Luigi Zingales, 1995. Why do companies go public? An empirical analysis, manuscript, Graduate School of Business, University of Chicago
- Pandit, B.L. and Siddharthan, N.S. 1998. Technological Acquisition and Investment: Lessons from Recent Indian Experience, Journal of Business Venturing, Vol. 13, pp.43-55.
- Parhankangas A. 1999. Disintegration of Technological Competencies: An Empirical Study of Divestments Through Spin-Off Arrangements. Doctoral Dissertation. Acta Polytechnica Scandinavica, Mathematics, Computing and Management in Engineering Series No. 99. Espoo, Finland.
- Park SH, Chen R, Gallagher S. 2001. Firm Resources as Moderators of the Relationship Between Market Growth and Strategic Alliances in Semiconductor Start-Ups. Academy of Management Journal.
- Park SH, Ungson GR. 1997. The Effect of National Culture, Organizational Complementarity, and Economic Motivation on Joint Venture Dissolution. Academy of Management Journal 40(2): 279-307.
- Park, Seung Ho and Luo, Yadong 2001. Guanxi and Organizational Dynamics: Organizational Networking in Chinese Firms, Strategic Management Journal, 22 (May), 455–77.
- Parker, R., Riopelle, R., and Steel, W. 1995. Small Enterprises Adjusting to Liberalisation in Five African Countries, World Bank Discussion Paper No. 271, African Technical Department Series, The World Bank, Washington DC.
- Patricof, A. 1989. The Internationalization of Venture Capital, Journal of Business Venturing, Vol.4, pp. 227-230.

- Pauly M. 1974. Overinsurance and Public Provision of Insurance: the Roles of Moral Hazard and Adverse Selection. Quarterly Journal of Economics 88: 44-54.
- Peek, J., Rosengren, E.S. 1998. Bank Consolidation and Small Business Lending: Irs not Just Bank Size that Matters, Journal of Banking and Finance, 22, pp. 799 819.
- Peltzman, S., 1976. Towards a more general theory of regulation. Journal of Law and Economics 19, 211–240. Planning Commission, Second Five Year Plan
- Peng, M. 2000. Business Strategies in Transition Economies, Sage Publications, Thousand Oaks, CA.
- Peng, M., Lu, Y., Shenkar, O. and Wang, D. 2001. "Treasures in the China house: a review of management and organizational research on Greater China", Journal of Business Research, Vol. 52 No. 2, pp. 95-110.
- Peng, M.W., Heath, P.S., 1996. The growth of the firm in planned economies in transition: institutions, organizations and strategic choice, Academy of Management Review, 21(2), pp.492-528.
- Peng, Yusheng 2004. Kinship Networks and Entrepreneurs in China's Transitional Economy, The American Journal of Sociology, 109 (5), 1047–1074.
- Penrose, E.T. 1959. The theory of the growth of the firm. Wiley: New York.
- People's Daily 2000. Venture capital in China, People's Daily, August 1, available at: http://english.people.com.cn
- Peteraf M. 1993. The Cornerstones of Competitive Advantage: A Resource-Based View. Strategic Management Journal. 14(3): 179-191.
- Pfeffer J. 1981. Power in Organizations. Pitman Publishers: Marsfield, MA.
- Pfeffer, J. and G. R. Salancik 1978. The External Control of Organizations: A Resource Dependence Perspective. New York, NY, Harper and Row.
- Pisano GP, Mang PY. 1993. Collaborative Product Development and the Market for Know-How: Strategies and Structures in the Biotechnology Industry. In Research on Technological Innovation, Management and Policy. Burgelman RA, Rosenbloom RS (eds). JAI Press: Greenwich, CT: 109-136.
- Pisano GP. 1989. Using Equity Participation to Support Exchange: Evidence from the Biotechnology Industry. Journal of Law, Economics, and Organization 5(1) 109-126.

- Pisano GP. 1991. The Governance of Innovation: Vertical Integration and Collaborative Arrangements in the Biotechnology Industry. Research Policy 20: 237-249.
- Podolny JM, Phillips DJ. 1996. The Dynamics of Organizational Status. Journal of Industrial and Corporate Change 5: 453-471.
- Podolny JM, Stuart TE. 1995. A Role-Based Ecology of Technological Change. American Journal of Sociology 100: 1224-1260.
- Podolny JM. 1993. A Status-Based Model of Competition. American Journal of Sociology 98: 829-872.
- Podolny JM. 1994. Market Uncertainty and the Social Character of Economic Exchange. Administrative Science Quarterly 39: 458-483.
- Podsakoff PM, Organ DW. 1986. Self-Reports in Organizational Research: Problems and Prospects. Journal of Management 12: 531-544.
- Pohndorf, D. 1997. The fine art of making a success of Asian equity funds, Global Finance, Vol. 11 No. 4, pp. 42-6.
- Polanyi M. 1958. Personal Knowledge: Towards a Post-Critical Philosophy. The University of Chicago Press: Chicago, IL.
- Polanyi M. 1966. The Tacit Dimension. Doubleday & Company, Inc: Garden City, NY.
- Portes A. 1998. Social Capital: Its Origins and Applications in Modern Sociology. Annual Review of Sociology 24: 1-24.
- Poterba, J., 1989. Venture capital and capital gains taxation. Working Paper, National Bureau of Economic Research.
- Poundstone, W. 1992. Prisoner's Dilemma Doubleday, NY NY.
- Powell WW, Koput KW, Smith-Doerr L, Owen-Smith J. 1999. Network Position and Firm Performance: Organizational Returns to Collaboration in the Biotechnology Industry. Research in the Sociology of Organizations 16: 129-159.
- Powell WW, Koput KW, Smith-Doerr L. 1996. Technological Change and the Locus of Innovation: Networks of Learning in Biotechnology. Administrative Science Quarterly 41(1): 116-45.

- Powell, W.W., 1990. Neither market nor hierarchy: network forms of organization, Research in Organizational Behavior, 12, pp.295-336.
- Prahalad C, Hamel G. 1990. The Core Competence of a Corporation. Harvard Business Review (May-June): 79-91.
- Pratt J, Zeckhauser R (eds). Harvard Business School Press: Cambridge, MA: 187-212
- Priem RL, Butler JE. 2001. Is the Resource-Based "View" a Useful Perspective for Strategic Management Research? Academy of Management Review 26(1): 22-40.
- Pruthi, Sarika 1999. Screening and Monitoring Venture Capital in India, Unpublished Thesis for the award of M.A., Business School, University of Nottingham.
- Pruthi, Sarika 1999. Venture Capital Development in India, M.A. Dissertation, University of Nottingham, Business School, UK.
- Pukthuanthong, Kuntara and Varaiya, Nikhil P. 2007. IPO Pricing, Block Sales, and Long-Term Performance. The Financial Review, Vol. 42, No. 3, pp. 319-348,
- Purthi, Wright and Lockett 2003. Do foreign and domestic venture capital firms differ in their monitoring of investees? Asia Pacific Journal of Management, 20, 175-204, 2003
- Quindlen, Ruthann, 2000. Confessions of venture capitalists, New York
- Quinn RE, Cameron K. 1983. Organizational Life Cycles and Shifting Criteria of Effectiveness: Some Preliminary Evidence. Management Science 29: 33-51.
- Rajan, R. G., 1992. Insiders and outsiders: The choice between informed and arm's-length debt, Journal of Finance 47, 1367-1399
- Rajan, R., Zingales, L., 1998. Financial dependence and growth. American Economic Review 88, 559–586.
- Rao H. 1994. The Social Construction of Reputation: Certification Contests, Legitimization, and the Survival of Organizations in the American Automobile Industry. Strategic Management Journal 15: 29-44.
- Reagans RE, Zuckerman EW. 2001. Networks, Diversity, and Productivity: The Social Capital of Corporate R&D teams. Organization Science 12(4): 502-517.

- Reed R, DeFilippi RJ. 1990. Causal Ambiguity, Barriers to Imitation, and Sustainable Competitive Advantage. Academy of Management Review 15(1): 88-102.
- Regulatory watch: China, Business Asia, New York, January 2002, V. 34(2): 9. Rules on Administration of Foreign Invested Venture Capital Investment Enterprises, took effect on March 1, 2003.
- Reid, G.C., 1998. 'Venture Capital Investment: An Agency Analysis of Practice', Routledge, UK.
- Reiner, M. 1989. "The transformation of venture capital: a history of venture capital organizations in the United States", unpublished doctoral dissertation, University of California at Berkeley, Berkeley, CA.
- Remenyi, D., and Williams, B., 1995. 'Some Aspects of Methodology for Research in Information System', Journal of Information Technology', 10, pp. 191—201.
- Renucci, A., 2000. Optimal contracts between entrepreneurs and value-enhancing financiers. Working Paper, University of Toulouse.
- Repullo, R., Suarez, J., 1998. Venture Capital Finance: a security design approach. Working Paper, CEMFI.
- Repullo, Rafeal and Suarez, Javier, 1999. Venture capital finance: a severity design approach, working paper, centre for monetary and financial studies, Madrid, Spain, 1999 Research Institute, No. 40.
- Rind KW. 1981. The Role of Venture Capital in Corporate Development. Strategic Management Journal 2: 169-180.
- Ritter, J., Welch, I., 2002. A review of IPO activity, pricing, and allocations. Journal of Finance 57, 1795–1828.
- Ritter, Jay, 1991. The long run performance of IPOs, Journal of Fiance 46, 3-27
- Roberts EB, Berry CA. 1985. Entering New Businesses: Selecting Strategies for Success. Sloan Management Review 26(3): 3-17.
- Roberts EB. 1980. New Ventures for Corporate Growth. Harvard Business Review 58: 134-142.
- Robin, A., and Babbie, E., 1989. 'Research Methods for Social Work', Wadsworth Publication Company, USA.

- Robinson KC, McDougall PP. 2001. Entry Barriers and New Venture Performance: A Comparison of Universal and Contingency Approaches. Strategic Management Journal 22: 659-685.
- Roman, Z., 1991. Entrepreneurship and Small Business: The Hungarian Trajectory, Journal of Business Venturing, Vol. 8, No. 2, pp. 447 465.
- Roper, S. 1999. Modelling Small Business Growth and Profitability, Small Business Economics, 13, (3), pp. 235 252.
- Roscoe, P.J. and McGrath, J.E., 1975. Fundamental Research Statistics for the Behavioral Sciences, 2 Edition, Holt, Rinehart and Wilson, New York.
- Rosenstein J, Bruno AV, Bygrave WD, Taylor NT. 1989. Do Venture Capitalists on Boards of Portfolio Companies Add Value Besides Money? Frontiers of Entrepreneurship Research. Babson College: Wellesley, MA.
- Rosenstein J, Bruno AV, Bygrave WD, Taylor NT. 1993. The CEO, Venture Capitalists, and the Board. Journal of Business Venturing 8: 99-113.
- Rosenstein, J. 1988. The board and strategy: venture capital and high technology, Journal of Business Venturing, Vol. 3 No. 2, pp. 159-70.
- Ross, S., 1976. The determination of financial structure: the incentive signalling approach. Bell Journal of Economics, 23–40.
- Rothaermel FT, Deeds DL. 2001. More Good Things Are Not Necessarily Better: An Empirical Study of Strategic Alliances, Experience Effects, and New Product Development in High-Technology Start-Ups. Forthcoming in Creating Value: Winners in the New Business Environment. Hitt MA, Amit R, Lucier C, Nixon RD (eds). Blackwell Publishers: Oxford, UK.
- Rothwell R, Zegweld W. 1982. Innovation and the Small and Medium Sized Firm. Frances Pinter: London, UK.
- Rothwell R. 1989. SMFs, Inter-Firm Relationships and Technological Change. Entrepreneurship and Regional Development 1: 275-291.
- Rothwell, R. 1989. Small firms, innovation and industrial change, Small Business Economics, 1(1), pp. 51-64.
- Roure, J., Keeley, R., and Hyden, T., 1990. 'European Venture Capital', European Management Journal, 8, (8), PP. 243 252.
- Ruhnka JC, Young JE. 1991. Some Hypotheses about Risk in Venture Capital Investing. Journal of Business Venturing 6: 115-133.

- Rules on Administration of Foreign Invested Venture Capital Investment Enterprises, took effect on March 1, 2003.
- Rumelt RP. 1984. Toward a Strategic Theory of the Firm. In Competitive Strategic Management. Lamb RB (ed). Prentice-Hall: Englewood Cliffs, NJ: 556-570.
- Sahlman WA. 1990. The Structure and Governance of Venture Capital Organizations. Journal of Financial Economics 27: 473-521.
- Sahlman, W., 1988. Aspects of financial contracting in venture capital. Journal of Applied Corporate Finance 1, 23–36.
- Sahlman, William, 1990. The structure and governance of venture-capital organizations. Journal of financial economics, 473-521
- Sankar CS, Boulton WR, Davidson NW, Snyder CA, Ussery RW. 1995. Building a World-Class Alliance: The Universal Card-TSYS Case. Academy of Management Executive 9 (2): 20-29.
- Sapienza HJ, Amason AC, Manigart S. 1994. The Level and Nature of Venture Capitalist Involvement in Their Portfolio Companies: A Study of Three European Countries. Managerial Finance 20(1): 3-17.
- Sapienza HJ, Gupta AK. 1994. Impact of Agency Risks and Task Uncertainty of Venture Capitalist CEO Interaction. Academy of Management Journal 37(6): 1618-1632.
- Sapienza HJ, Korsgaard MA. 1996. Procedural Justice in Entrepreneur-Investor Relations. Academy of Management Journal 39(3): 544-574.
- Sapienza HJ, Manigart S, Vermeir W. 1996. Venture Capitalist Governance and Value-added in Four Countries. Journal of Business Venturing 11: 439-469.
- Sapienza HJ. 1992. When Do Venture Capitalists Add Value? Journal of Business Venturing 7(6): 9-27.
- Sapienza, H.J., Amason, A.C., and Manigart, S. 1994. The level and nature of venture capitalist involvement in their portfolio companies: A study of three European countries. Managerial Finance, 20(1), 3–17.
- Sapienza, HJ. 1989. Variations in venture-capitalist-entrepreneur relations: Antecedents and consequences; unpublished doctoral dissertation, University of Maryland; USA.
- Sarkar MB, Echambadi R, Cavusgil ST, Preet S. Aulakh PS. 2001. Seeking Similar, Yet Different: The Effects of Complementarity, Compatibility, and Relationship

- Capital on Alliance Performance. Journal of the Academy of Marketing Science.
- Saunders, M., Lewis, P., and Thornhill, H., 1997. Research Methods for Business Students, Pitman Publishing, UK.
- Saxenian A. 1990. Regional Networks and Resurgence of Silicon Valley. California Management Review 33(1): 89-112.
- Saxton T. 1997. The Effects of Partner And Relationship Characteristics on Alliance Outcomes. Academy of Management Journal 40: 443-461.
- Scherer, F., 1991. Changing perspectives on the firm size problem. In: Acs, Z., Audretsch, D. (Eds.), Innovation and Technological Change: An International Comparison. University of Michigan Press, Ann Arbor, MI, pp. 24–28.
- Schmidt, K., 2001. Convertible securities and venture capital finance. Working Paper, Universitat Munchen.
- Schoonhoven CB, Eisenhardt KM, Lyman K. 1990. Speeding Products to Market: Waiting Time to First Product Introduction in New Firms. Administrative Science Quarterly 35: 177-207.
- Schoonhoven CB, Lyman K. 2000. Strategic Alliances or Strategic Fantasies: Unraveling the Value of Alliances for New, Scienced-Based Ventures. Frontiers of Entrepreneurship Research. Babson College: Wellesley, MA.
- Schumacker RE, Lomax RG. 1996. A Beginner's Guide to Structural Equation Modeling. Lawrence Erlbaum Associates: Mahwah, NJ.
- Scott M, Bruce R. 1987. Five Stages of Growth in Small Business. Long Range Planning 20(3): 45-52.
- Sekaran, U., 1992. Research Methods for Business: A Skill Building Approach, 2 edition, John Willey & Sons, USA.
- Selltiz, C., Wrightsman, L.S., and Cook, S.W., 1976. Research Methods in Social Relations, edition, Holt, Rinehart and Winston, New York.
- Sen, A. 1980. Labour and technology, in Cody, J., Hugehes, H., and Wall, D. edited Policies for Industrial Progress in Developing Countries, Oxford University Press, Oxford.
- Seppä T, Maula MVJ. 2001. Investor Certification of Venture Capital Investments: Does Top-End Backing Lead to Improved Value Creation? Paper presented at the 21st Annual International Conference of Strategic Management Society.

- Shan W, Hamilton W. 1991. Country-Specific Advantage and International Cooperation. Strategic Management Journal 12(6): 419-432.
- Shan W, Walker G, Kogut B. 1994. Interfirm Cooperation and Start-Up Innovation in the Biotechnology Industry. Strategic Management Journal 15: 387-394.
- Sharma P, Chrisman JJ. 1999. Toward a Reconciliation of the Definitional Issues in the Field of Corporate Entrepreneurship. Entrepreneurship Theory and Practice (Spring): 11-27.
- Sheatsley, P., 1974. 'Survey Design: Handbook of Marketing Research', Robert Ferber; McGraw-Hill, New York, pp. 2—66.
- Shepherd J. 1991. Entrepreneurial Growth Through Constellations. Journal of Business Venturing 6(5) 363-373.
- Shivdasani, Anil, 1993. Board composition, ownership structure, and hostile takeovers, Journal of Accounting and Economics 16, 167-198
- Shleifer, Andrei, and Robert Vishny, 1986a. Greenmail, white knights, and shareholder's interest, Rand Journal of Economics 17, 293-309
- Shleifer, Andrei, and Robert Vishny, 1986b. Large shareholders and corporate control, Journal of Political Economy 94, 461-488
- Shrader RC, Oviatt BM, McDougall PP. 2000. How New Ventures Exploit Trade-Offs Among International Risk Factors: Lessons for the Accelerated Internationalization of the 21st Century. Academy of Management Journal 43(6): 1227-1247.
- Shrader RC, Simon M. 1997. Corporate Versus Independent Ventures: Resource, Strategy, and Performance Differences. Journal of Business Venturing 12: 47-66.
- Shrader RC. 2001. Collaboration and Performance in Foreign Markets: The Case of Young High-Technology Manufacturing Firms. Academy of Management Journal 44(1): 45-60.
- Siegel R, Siegel E, MacMillan IC. 1988. Corporate Venture Capitalists: Autonomy, Obstacles, and Performance. Journal of Business Venturing, 3(3): 233-248.
- Siegel S. 2001. Strategic Research Partnerships and Economic Performance: Data Considerations. In Strategic Research Partnerships: Proceedings from an NSF Workshop. National Science Foundation, Division of Science Resources Studies: Arlington, VA.

- Silver DA. 1993. Strategic Partnering. McGraw-Hill: New York, NY.
- Simonin BL. 1999. Ambiguity and the Process of Knowledge Transfer in Strategic Alliances. Strategic Management Journal 20: 595-623.
- Singh JV, Tucker DJ, House RJ. 1986. Organizational Legitimacy and the Liability of Newness. Administrative Science Quarterly 31: 171-193.
- Singh K. 1997. The Impact of Technological Complexity and Interfirm Cooperation on Business Survival. Academy of Management Journal 40(2): 339-367.
- Sirmon, D.G., Hitt, M.A., and Ireland, R.D. 2007. Managing firm resources in dynamic environments to create value: Looking inside the black box. Academy of Management Review, 32(1): 273-292.
- Smith A. 1776. An Inquiry into the Nature and Causes of the Wealth of Nations. Reprinted in 1937, The Modern Library: New York, NY.
- Smith DG. 1998. Venture Capital Contracting in the Information Age. The Journal of Small and Emerging Business Law 2(1): 133-176.
- Smith DG. 2001. How Early Stage Entrepreneurs Evaluate Venture Capitalists? Journal of Private Equity (4)2: 33-46
- Smith J., 2003. Post Investment Performance Appraisal: the impact of venture capital investment on small firm performance, Journal of Private Equity vol. 7 Issue: 1 pp. 36-49
- Smith KG, Carroll SJ, Ashford SJ. 1995. Intra- and Interorganizational Cooperation: Toward a Research Agenda. Academy of Management Journal 38(1): 7-21.
- Smith, Clifford, and Jerold Warner, 1979. On financial contacting: an analysis of bond covenants, Journal of Financial Economics 7, 117-161
- Smith, J. 2005. Empirical Study of a Venture Capital Relationship, Accounting Auditing and Accountability vol. 18 Issue: 6 pp. 756-783
- Sobel ME. 1982. Asymptotic Confidence Intervals for Indirect Effects in Structural Equation Models. In Sociological Methodology. Leinhardt S (ed). American Sociological Association: Washington, DC: 290-312.
- Sood, K. 2004. China's venture capital industry regains confidence, research report, The Larta Institute, Los Angeles, CA.
- Sorenson O, Stuart TE. 2001. Syndication Networks and the Spatial Distribution of Venture Capital Investment. American Journal of Sociology 106: 1546-1588.

- Sorrentino M, Williams M. 1995. Relatedness and Corporate Venturing: Does It Really Matter? Journal of Business Venturing 10(1): 59-73.
- Spector PE. 1987. Method Variance as an Artifact is Self-Reported Affect and Perceptions at Work: Myth or Significant Problem? Journal of Applied Psychology 73(3): 483-443.
- Spector PE. 1992. Summated Rating Scale Construction: An Introduction. Sage Publications: Newbury Park, CA.
- Spence AM. 1973. Job Market Signaling. Quarterly Journal of Economics 87: 355-374.
- Spender J-C, Grant RM. 1996. Knowledge and the Firm: Overview. Strategic Management Journal 17: 5-9.
- Spender J-C. 1996. Making Knowledge the Basis of a Dynamic Theory of the Firm. Strategic Management Journal 17: 45-62.
- Srinivasan, V. and Park, C.S., 1997. Surprising Robustness of the Self-Explicated Approach to Customer Preference Structure Measurement, Journal of Marketing Research, 34, pp.286-291.
- Standifird, S. and Marshall, R. 2000. The transaction cost advantage of guanxi-based business practices, Journal of World Business, Vol. 35 No. 1, pp. 21-42.
- Starr JA, MacMillan IC. 1990. Resource Cooptation via Social Contracting: Resource Acquisition Strategies for New Ventures. Strategic Management Journal 11: 79-92.
- Stearns TM. 1996. Strategic Alliances and Performance of High Technology New Firms. Frontiers of Entrepreneurship Research. Babson College: Wellesley, MA:
- Steenkamp, J.E.M, Trio, H.C.M.V., Berge, J.M.F.T., 1994. Perpetual Mapping Based on Idiosyncratic Sets of Attributes, Journal of Marketing Research, 31, pp. 15 27.
- Steensma HK, Lyles MA. 2000. Explaining IJV Survival in Transitional Economy Through Social Exchange and Knowledge-Based Perspectives. Strategic Management Journal 21: 831-851.
- Steensma HK. 1996. Acquiring Technological Competencies Through Inter-Organizational Collaboration: An Organizational Learning Perspective. Journal of Engineering and Technology Management 12: 267-286.

- Steier L, Greenwood R. 1995. Venture Capitalist Relationships in the Deal Structuring and Post-Investment Stages of New Firm Creation. Journal of Management Studies 32(3): 337-357.
- Steiger JH, Shapiro A, Browne MW. 1985. On the Multivariate Asymptotic Distribution of Sequential Chi-Square Statistics. Psychometrika 50: 253-264.
- Stein J. 1997. On Building and Leveraging Competences Across Organizational Borders: A Socio-Cognitive Framework. In Competence-Based Strategic Management. Heene A, Sanchez R (eds). Wiley: Chichester: 267-284.
- Stein M, Bygrave WD. 1990. The Anatomy of High-Tech IPOs: Do Their Venture Capitalists, Underwriters, Accountants, and Lawyers Make a Difference? Frontiers of Entrepreneurship Research. Babson College: Wellesley, MA: 394-407.
- Steinfeld, E. 1998. Forging Reform in China: The Fate of State-Owned Industry, Cambridge University Press, Cambridge.
- Steire, L. and Geenwood, R. 1995. Venture Capitalist Relationships in the Deal Structuring and Post-Investment Stages of New Firm Creation', Journal of Management Studies, 32, 3, pp. 337 357.
- Stigler, G., 1971. The economic theory of regulation. Bell Journal of Economics 2, 3–21.
- Stiglitz, J., 1985. Credit markets and the control of capital. Journal of Money, Credit, and Banking 17, 133–152.
- Stinchcombe AL. 1965. Social Structure and Organizations. In Handbook of Organizations. March J (ed). Rand McNally: Chicago, IL: 142-193.
- Stronks K, Mheen, Looman, Mackenbach, 2008. Behavioural and structural factors in the explanation of socio-economic inequalities in health: an empirical analysis. Sociology of Health & Illness. Volume 18 Issue 5, Pages 653 674
- Stuart TE, Hoang H, Hybels RC. 1999. Interorganizational Endorsements and the Performance of Entrepreneurial Ventures. Administrative Science Quarterly 44: 315-349.
- Stuart TE. 1998. Network Positions and Propensities to Collaborate: An Investigation of Strategic Alliance Formation in a High-Technology Industry. Administrative Science Quarterly 43: 668-698.

- Stuart TE. 2000. Interorganizational Alliances and the Performance of Firms: A Study of Growth and Innovation Rates in a high-technology Industry. Strategic Management Journal 21: 791-811.
- Swaminathan A, Hoetker G, Mitchell W. 2001. Network Structure and Business Survival: The Case of U.S. Automobile Component Suppliers. Working paper.
- Sykes HB, Block Z. 1989. Corporate Venturing Obstacles: Sources and Solutions. Journal of Business Venturing 4(3): 159-167.
- Sykes HB. 1986. The Anatomy of a Corporate Venturing Program: Factors Influencing Success. Journal of Business Venturing 1: 275-293.
- Sykes HB. 1990. Corporate Venture Capital: Strategies for Success. Journal of Business Venturing 5(1): 37-47.
- Tam, O. 1999. The Development of Corporate Governance in China, Edward Elgar, Cheltenham.
- Teece DJ, Pisano G, Shuen A. 1997. Dynamic Capabilities and Strategic Management. Strategic Management Journal 18(7): 509-533.
- Teece DJ. 1986. Profiting from Technological Innovation: Implications for Integration, Collaboration, Licensing and Public Policy. Research Policy 15: 285-305.
- Teece, D. 1986. Transaction cost economics and the multinational enterprise: an assessment, Journal of Economic Behavior and Organization, 7, 21-45
- Teoh, S. H., Ivo Welch, and T.J. Wong, 1995. Earnings management and post-issue under performance of seasoned equity offerings, manuscript, University of California
- Thompson, B., & Daniel, L. G. 1996. Factor analytic evidence for the construct validity of scores: An historical overview and some guidelines. Educational and Psychological Measurement, 56, 213-224.
- Thorndike, R.M. 1996. Measurement and evaluation in psychology and education, 6th ed. Upper Saddle River, NJ: Prentice Hall.
- Thornhill S, Amit R. 2000. A Dynamic Perspective of Internal Fit in Corporate Venturing. Journal of Business Venturing 16: 25-50.
- Tirole, Jean, 1994. Incomplete contracts: Where do we stand? Manuscript, IDEI, Toulouse, France.

- Titman S, Trueman B. 1986. Information Quality and the Valuation of New Issues. Journal of Accounting and Economics (June): 159-172.
- Tonnenberger, M., 1992. In Search of the Perfect Plastic, Quirk's Marketing Research Review, 5, pp. 6 7.
- Townsend, Robert, 1978. Optimal contracts and competitive markets with costly state verification, Journal of Economic Theory 21, 265-293
- Trester J. 1998. Venture Capital Contracting under Asymmetric Information. Journal of Banking and Finance 22: 675-699.
- Triandis, H. C. 1995. Individualism and collectivism. Boulder, Colo: Westview Press.
- Tsai W, Ghoshal S. 1998. Social Capital and Value Creation: The Role of Intrafirm Networks. Academy of Management Journal 41(4): 464-476.
- Tsai W. 2000. Social Capital, Strategic Relatedness and the Formation of Intraorganizational Linkages. Strategic Management Journal 21: 925-939.
- Tsai W. 2001. Knowledge Transfer in Intra-Organizational Networks: Effects of Network Position and Absorptive Capacity on Business Unit Innovation and Performance. Academy of Management Journal (44(5): 996-1004.
- Tsang, E. W. K. 1998. Can guanxi be a source of sustained competitive advantage for doing business in China? Academy of Management Executive, 12(2): 64–73.
- Tsui, A. S. 2004. Contributing to Global Management Knowledge: A Case for High Quality Indigenous Research. Asia Pacific Journal of Management, 21(4).
- Tsui, A. S. 2006. Contextualization in Chinese management research (editorial), Management and Organization Review, 2: 1–13.
- Tsui, A. S., and Farh, J. L. 1997. Where guanxi matters: Relational demography and guanxi in the Chinese context. Work and Occupations, 24: 56–79.
- Tushman ML, Anderson P. 1986. Technological Discontinuities and Organizational Environments. Administrative Science Quarterly 31: 439-465.
- Tyebjee, T. and Bruno, A. 1984, A model of venture capital investment activity, Management Science, Vol. 30 No. 9, pp. 1051-66.
- Ueno, S. and Sekaran, U. 1992. The influence of culture on budget control practices in the USA and Japan: an empirical study, Journal of International Business Studies, Vol. 23 No. 2, pp. 659-74.

- Unnava, H.R., Bumkrant, R.E., and Erevelles, S., 1994. Effects of Presentation Order and Communication Modality on Recall and Attitude, Journal of Consumer Research, 21, pp. 481 490.
- Uzzi B. 1997. Social Structure and Competition in Interfirm Networks: The Paradox of Embeddedness. Administrative Science Quarterly 42(March): 35-67.
- Van Auken, H. 2000. The Familiarity of Small Technology-Based Business Owners with Sources of Capital: Impact of Location and Capitalization. Journal of Small Business Strategy, 99, 33-47.
- Van Auken, H. and Sonneborn, M. 2001. New Technology-Based Firms' Pursuit of SBIR Funds. Journal of Small Business Strategy, 12, 14-25.
- Van Auken, Howard 2004. The Use of Bootstrap Financing Among Small Technology-Based Firms, Journal of Developmental Entrepreneurship. Norfolk: Vol. 9, Iss. 2; pg. 145, 15 pgs
- Van De Ven AH, Hudson RM, Schroeder DM. 1984. Designing New Business Startups: Entrepreneurial, Organizational, and Ecological Considerations. Journal of Management 10(1): 87-107.
- Van den Bosch FAJ, Volberda HW, de Boer M. 1999. Coevolution of Firm Absorptive Capacity and Knowledge Environment: Organizational Forms and Combinative Capabilities. Organization Science 10(5): 551-568.
- Venkataraman S, MacMillan IC. 1997. Choice of Organizational Mode in New Business Development: Theory and Propositions. In Entrepreneurship 2000. Sexton DL, Smilor RW (eds). Upstart Publishing: Chicago, IL: 151-166.
- Venkataraman S, Van de Ven AH, Buckeye J, Hudson R. 1990. Starting Up in a Turbulent Environment: A Process Model of Failure Among Firms with High Customer Dependence. Journal of Business Venturing 5: 277-295.
- Venkatraman N, Grant JH. 1986. Construct Measurement in Organizational Strategy Research: A Critique and Proposal. Academy of Management Review 11(1): 71-87.
- Wade J. 1995. Dynamics of Organizational Communities and Technological Bandwagons: An Empirical Investigation of Community Evolution in the Microprosessor Market. Strategic Management Journal 16: 111-133.
- Wagner, S., 1997. Understanding Green Consumer Behaviour: A Qualitative Cognitive Approach, Routledge.

- Walder, Andrew G. 1986. Communist Neo-Traditionalism: Work and Authority in Chinese Industry. Berkeley: University of California Press.
- Walker G, Kogut B, Shan W. 1997. Social Capital, Structural Holes and the Formation of an Industry Network. Organization Science 8(2): 109-125.
- Wang K, Chua W, Megginson WL. 2001. Signal Power of Technological and Financial Variables in Venture Capital. Working paper.
- Wank, D. 1996. The institutional process of market clientelism: guanxi and private business in a South China city, The China Quarterly, Vol. 147, pp. 820-38.
- Warner, Jerold, Ron Watts, and Karen Wruck, 1988. Stock prices and top management chages, Journal of Financial Economics 20, 461-492
- Wasserman, J.N.W., and Kutner, M., 1985. Applied Linear Statistical Model, 2 edition, Richard 0. Irwin, Homewood, Illinois, US.
- Weaver KM, Dickson PH. 1998. Outcome Quality of Small-to-Medium-sized Enterprise-Based Alliances: The Role of Perceived Partner Behaviors. Journal of Business Venturing 13(6): 505-522.
- Weidenbaum, M. and Hughes, S. 1996. The Bamboo Network: How Expatriate Chinese Entrepreneurs Are Creating a New Superpower in Asia, The Free Press, New York, NY.
- Weisbach, Michael, 1988. Outside directors and CEO turnover, Journal of Financial Economics 20, 431-460
- Weiss CA. 1981. Start Up Businesses: A Comparison of Performances. Sloan Management Review 23: 37-53.
- Wentao, T. 2007. China's stock market, in Neftci, S. and Menager-Xu, M. (Eds), China's Financial Markets: An Insider's Guide to How the Markets Work, Elsevier Academic Press, San Diego, CA, pp. 25-49.
- Wernerfelt, B., 1984. A Resource-based View of the Firm, Strategic Management Journal, 5,2, pp171-180
- White H. 1980. A Heteroskedasticity-Consistent Covariance Matrix Estimator and a Direct Test for Heteroskedasticity. Econometrica 48: 817-838.
- White H. 1985. Agency as Control. In Principals and Agents: The Structure of Business.

- White, Gao and Zhang 2002. China's venture capital industry: Institutional trajectories and system structure. Conference paper for the International Conference on Financial Systems, Corporate Investment in Innovation and Venture Capital. Brussels, 7 and 8 November 2002.
- Williamson OE. 1975. Markets and Hierarchies, Analysis, and Antitrust Implications: A Study in the Economics of Internal Organization. Free Press: New York, NY.
- Williamson OE. 1979. Transaction cost Economics: The Governance of Contractual Relations. The Journal of Law and Economics 22: 233-261.
- Williamson OE. 1981. The Economics of Organizations: The Transaction Cost Approach. American Journal of Sociology 87(3): 548-577.
- Williamson OE. 1983. Organizational Innovation: The Transaction Cost Approach. In Entrepreneurship. Ronen J (ed). Lexington Books: Lexington, MA: 101-133.
- Williamson OE. 1985. The Economic Institutions of Capitalism. Free Press: New York, NY.
- Williamson OE. 1993. Calculativeness, Trust, and Economic Organization. Journal of Law and Economics 36: 453-586.
- Williamson, O. E., 1983. Organization form, residual claimants, and corporate control, Journal of Law and Economics 26, 351-366
- Wilson, David T. 1995. An Integrated Model of Buyer-Seller Relationships, Journal of the Academy of Marketing Science, 23 (Fall), 335–45.
- Wilson, R.W. 1970. Learning to Be Chinese: The Political Socialization of Children in Taiwan. Cambridge, MA: Massachusetts Institute of Technology Press.
- Winters TE and Murfin DL. 1988. Venture Capital Investing for Corporate Development Objectives'. Journal of Business Venturing 3(3): 207-223.
- Wisnieski JM, Dowling MJ. 1997. Strategic Alliances in New Ventures: Does Governance Structure Affect New Venture Performance? Frontiers of Entrepreneurship Research. Babson College: Wellesley, MA.
- Wong, A., 2002. Angel finance: the other venture capital. Working Paper, University of Chicago.
- Wright M, Robbie K. 1998. Venture Capital and Private Equity: A Review and Synthesis. Journal of Business Finance and Accounting 25(5-6): 521-570.

- Wright, M. and Robbie, K. 1996. The investor-led buy-out: a new strategic option, Long Range Planning, Vol. 29 No. 5, pp. 691-702.
- Wright, M., and Robbie, K., 1996. 'Venture Capitalists, Unquoted Equity Investment Appraisal and the Role of Accounting Information', Occasional Paper 57, Centre for Management Buy-Out Research, University of Nottingham.
- Wurgler, J., 2000. Financial markets and the allocation of capital. Journal of Financial Economics 58, 187–214.
- Xianjie, M. 2007. Investment funds in China, in Neftci, S. and Menager-Xu, M. (Eds), China's Financial Markets: An Insider's Guide to How the Markets Work, Elsevier Academic Press, San Diego, CA, pp. 212-37.
- Xiao, W. 2002. The new economy and venture capital in China, Perspectives, Vol. 3 No. 6, available at: www.oycf.org
- Xin, K. and Pearce, J. 1996. Guanxi: connections as substitutes for formal institutional support, Academy of Management Journal, Vol. 39 No. 6, pp. 1641-58.
- Xu, Lilai, and Hernan Riquelme, 2002. Venture Capitalists' Decision Criteria and Implications for China, Venture Capital, La Trobe University, Australia.
- Xu, Xiaoqing Eleanor, 2001. Venture Capital Finance in China. Journal of Entrepreneurial Finance and Business Ventures, 1(1): 11-23.
- Yafeh, Yishay, and Oved Yosha, 1996. Large shareholders and banks: who monitors and how? Manuscript, Hebrew University, Jerusalem, Israel
- Yan, Y. 1996. The culture of guanxi in a north China village. The China Journal, 35: 1–25.
- Yang, C. F. 2001a. A critical review of the conceptualization of guanxi and renqing. In C. F. Yang (Ed.), The interpersonal relationship, affection, and trust of the Chinese: From an interactional perspective: 3–26. Taipei: Yuan Liou Pulishing Co. (In Chinese).
- Yang, C. F. 2001b. A reconceptualization of the Chinese guanxi and renqing. In C. F. Yang (Ed.), The interpersonal relationship, affection, and trust of the Chinese: From an interactional perspective: 337–70. Taipei: Yuan Liou Pulishing Co. (In Chinese).

- Yang, K. S. 1993. Chinese social orientation: A social dynamic perspective. In K. S. Yang and A. P. Yu (Eds.), Chinese psychology and behavior theory and methodology: 87–142. Taipei: Kui Kwan Publishing. (In Chinese).
- Yang, K.S. 1994. Gifts, Favors, and Banquets: The Art of Social Relationships in China. New York: Cornell University Press.
- Yeung, Irene Y.M. and Rosalie L. Tung, 1996. Achieving Business Success In Confucian Societies: The Importance Of Guanxi (Connections), Organizational Dynamics, (Autumn), 54-65.
- Yli-Renko H, Autio E, Sapienza HJ. 2001a. Social Capital, Knowledge Acquisition, and Knowledge Exploitation in Technology-Based Young Firms. Strategic Management Journal. Special Issue on Entrepreneurial Strategies and Wealth Creation in the 21st Century: 587-613.
- Yli-Renko H, Sapienza HJ, Hay M. 2001b. The Role of Contractual Governance Flexibility in the Realizing the Outcomes of Key Customer Relationships. Journal of Business Venturing 16: 529-555.
- Yli-Renko H. 1999. Dependence, Social Capital, and Learning in Key Customer Relationships: Effects on the Performance of Technology-Based New Firms. Doctoral Dissertation. Acta Polytechnica Scandinavica, Mathematics, Computing and Management in Engineering Series No. IM5, Espoo, Finland.
- Young R, Rohm WG. 1999. Under the Radar: How Red Hat Changed the Software Business--and Took Microsoft by Surprise. The Coriolis Group: Scottsdale, AZ.
- Zacharakis AL. 1997. Entrepreneurial Entry into Foreign Markets: A Transaction Cost Perspective. Entrepreneurship Theory and Practice 21(Spring): 23-40.
- Zaheer A, Venkatraman N. 1995. Relational Governance as an Interorganizational Strategy: An Empirical Test of the Role of Trust in Economic Exchange. Strategic Management Journal 16: 373-392.
- Zahra SA, Bogner WC. 1999. Technology Strategy and Software New Ventures' Performance: Exploring the Moderating Effect of the Competitive Environment. Journal of Business Venturing 15: 135-173.
- Zahra SA, George G. 1999. Manufacturing Strategy and New Venture Performance: A Comparison of Independent and Corporate Ventures in the Biotechnology Industry. Journal of High Technology Management Research 10(2): 313-345.

- Zahra SA, George G. 2001. Absorptive Capacity: A Review and Reconceptualization. Academy of Management Review (forthcoming).
- Zahra SA, Ireland RD, Hitt MA. 2000a. International Expansion by New Venture Firms: International Diversity, Mode of Market Entry, Technological Learning and Performance. Academy of Management Journal 43(5): 925-950.
- Zahra SA, Matherne BP, Carleton JM. 2000b. Technological Resource Leveraging and Internationalization of New Ventures. Paper presented at the Second Annual McGill Conference on International Entrepreneurship: Researching New Frontiers, Montreal, September 22-25, 2000.
- Zahra SA. 1996. Technology Strategy and New Venture Performance: A Study of Corporate Sponsored and Independent Biotechnology Ventures. Journal of Business Venturing 11: 289-321.
- Zahra, Shaker A. and George, Gerard. 2002. Absorptive capacity: A review, reconceptualization, and extension. Academy of Management Review Vol. 27 No. 2 pp. 185-204
- Zajac EJ, Olsen CP. 1993. From Transaction Cost to Transaction Value Analysis: Implications for the Study of Interorganizational Strategies. Journal of Management Studies 30(1): 131-145.
- Zelnio, R.N. and Gagnon, J.P., 1981. The Construction and Testing of an Image Questionnaire, Journal of the Academy of Marketing Sciences, pp. 288 299.
- Zeng, F. 2004. Venture capital investments in China, unpublished doctoral dissertation, Pardee RAND Graduate School, Santa Monica, CA.
- Zhou, Jonathan, 2002. China: Getting nowhere: Private equity in China. Private Equity and Venture Capital 2002. International Financial Law Review, 57.
- Zider, B. 1998. How venture capital works, Harvard Business Review, Vol. 76 No. 6, pp. 131-9.
- Zikmund, William G. 1994. Business research methods, 4<sup>th</sup> Edition, The Dryden Press

# Appendix A Cover Letter of Questionnaire

## Centre for Advanced Studies Canolfan Astudiaethau Pellach

Director Cyfarwyddwr Professor Yr Athro P N Cooke MRTPI FRSA

Cardiff University 44-45 Park Place Cathays Park Cardiff CF10 3BB Wales UK

Tel Ffôn +44(0)29 2087 4945 Fax Ffacs +44(0)29 2087 4994 www.cf.sc.uk/

Prifysgol Caerdydd 44-45 Plas y Parc Parc Cathays Caerdydd CF10 3BB Cymru, Y Deyrnas Unedig

CARDIF UNIVERSIT

Thursday, 10 August 2006

Dear Sir or Madam

#### RE: PARTICIPATION IN CHINA VENTURE CAPITAL SURVEY

I hereby invite you to participate in our China's venture capital survey held by Centre for Advanced Studies (CASS), which is a specialist research unit in the area specifically devoted to the entrepreneurship, innovation and the knowledge economy. The Centre for Advanced Studies (CASS) is an academic and policy research unit in association with the School of City and Regional Planning at Cardiff University (www.cardiff.ac.uk/cplan). The School is regarded as the leading department of its kind in the UK, and has been awarded the highest accolade of a 6\* rating for its research.

At CASS, we are committed to providing a better understanding of entrepreneurship, innovation and the knowledge economy. In pursuit of this goal, we are constantly carrying out research in areas related to these subjects. This year, we are carrying out a major research project about China's venture capital industry. The enclosed questionnaire asks a variety of questions about the way venture capital investment is conducted in China and we would be grateful if you could spare some of your time to tell us your opinions.

Despite the rapid growth of China's venture capital industry, very few studies have been undertaken to examine its development. The venture capital industry in China is therefore an under-researched area and we hope that this study will fill this gap and create a better understanding of Chinese venture capital. This research project has already been discussed within international conference and seminars and many prominent academics have appreciated its potential contribution to the development of China's venture capital industry and showed huge interest on our research results. This project is also one of twenty research projects funded and tracked by Gate2Growth Academic Network (G2G) which is a pan-European network of academics, researchers and scholars in the fields of entrepreneurship, innovation and finance which is funded by European Committee (EC).

Your opinions are very important to us. We would be grateful if you would respond to the enclosed questionnaire. We understand that your time is extremely precious but we do hope that by sparing half hour or so participating in this research you will be able to eventually share the fruits of our extensive research results. A detailed report of the research results and its managerial implications will be sent to each respondent and, if confidentiality permits, your cooperation will be noted within the final report.

We welcome the opportunity for all fund managers or portfolio managers in your company to participate in our survey and would encourage you to distribute copies of the questionnaire to your colleagues. We would also be grateful if you could return the questionnaire by 1st October 2006.

If you require any further information on this matter, please do not hesitate to contact Rachel McNaughton, the administrator at CASS (McNaughtonR@cf.ac.uk).

We look forward to receiving your co-operation.

Yours sincerely

Professor Dylan Jones-Evans

Deputy Director, Centre for Advanced Studies

www.dylanje.blogspot.com

Cardiff University is the public name of the University of Wales. Cardiff, a constituent institution of the University of Wales.

Prifysgol Caerdydd yw enw cyhoedd Prifysgol Cymru, Caerdydd, un o sefydliadau cyfanaoddol Prifysgol Cymru. Appendix B

Questionnaire

Centre for Advanced Studies Cardiff University 44-45 Park Place, Cardiff CF10 3BB United Kingdom



## Venture Capital Research Survey

Thank you for filling the questionnaire. You can fill in this questionnaire on-screen and email it back right after completion. The Email address is <u>LIF6@CF.AC.UK</u>. Or Please fax completed questionnaire to (44) 2920654684 (UK). You can also mail to Prof. Dylan Jones-Evans, Centre for Advanced Studies, Cardiff University, 44-45 Park Place, Cathays Park, Cardiff CF10 3BB, United Kingdom. Should you have any questions, please feel free to contact our Research Team, Mr. Feng Li or Hongjun Hou, Tel: (44) 77 2591 7920, Fax: (44) 29 2065 4684, E-mail: <u>LIF6@CF.AC.UK</u>.

#### **Guidance Notes:**

- 1. Apart from your firm's background and personal information, please answer all the questions based on High-tech VC investment in Mainland China only due to the scope of this survey.
- 2. For Question 5 to Question 8, if your organization is only an area representative office in Mainland China, please answer these questions based on your own office only.
- 3. We adopted the Venture Economics' classification of high technology firms in this survey, which includes companies operating in the following sectors: biotechnology, medical/health science, Internet specific, communications, computer software and services, computer hardware, semiconductors/other electronics and new energy.
- 4. Information provided here will be used to derive a series of aggregate analyses. Please rest assured that your information will be kept strictly CONFIDENTIAL & will not be disclosed individually to the public without your prior consent.

Questionnaire completed by	 Name	Position	Phone	<b></b>
Do you allow me to acknowledge your companies name as a source at the end of the report?  Do you allow me to acknowledge your name as a source at the end of the report?  If I want to use quote of yours I will contact you and ask for permission, since quotes call for a direct so			□YES □YES ource.)	□no □no

### **VENTURE CAPITAL IN CHINA**

IRM BACKGROUND	20. How close do you maintain a Social Relationship with your investee <u>before</u> signing a contract?			
.Firm name:	Very close ☐ Fairly close ☐ Something in the middle ☐ Keep the distance ☐ Don't have any social relationship			
Type of organization:  Independent VC	21. To what Extend do you know your investees' senior Manager on a Personal Level <u>before</u> signing a contract?  Very well  A little  Very little			
is the ultimate head office of your organization: In China Currently, what is the approximate total size of funds available to invest in Mainland has by your whole firm? Million US\$	22. On average, how often are you in Contact with your investees after signing a contract (Including all formal or informal meeting and telephone call, fax etc.)?    Everyday			
t How many senior investment executives does your Firm currently employ? (Senior mestment executives include presidents, chairpersons, fund managers, portfolio managers, analysts and chartered accountants)  Persons	23. On average, how often do you meet your investees informally <u>after</u> signing a contract (including informal dinner and private party, etc.)?    Everyday			
t What is the average number of business proposals your firm is currently presented at per month?  Less than 5	24. How close do you maintain a Social Relationship with your investee <u>after signing</u> a contract?			
sch year? %	Keep the distance Don't have any social relationship			
LBased on your firm's current situation, how important are the following sources for pur Firm to collect the business proposals? (Please weight the relevant source on a sale from 1 to 5, where 1 is 'irrelevant' and 5 is 'Essential'):	25. To what extend do you know your investees' senior Manager on a Personal Level <u>after signing a contract?</u> Very well  Something in the middle  A little  Very little			
Interpreneur cold calls  Interpreneur cold calls  Interpred by other venture capitalists (including syndication)  Interpred by parent organizations or prior investees  Interpred by friends & personal acquaintances	SCREENING & DUE DILIGENCE			
Werred by government organizations  Werred by banks or investment broker  Werned by banks or investment broker  We nactivity—attendance at conventions, trade shows, conferences  We nactivity—attendance at venture capital groups or associations	26. In general, what is your preferred average deal size? (Please tick all as apply)  Less than US\$ 1 million US\$ 1 - 3 million US\$ 3 - 5 million  US\$ 5 -10 million US\$ 20 - 50 million			
PERSONAL INFORMATION  Over US\$ 50 million  No deal size preferences				
l.Age: ☐ Male ☐ Female	27. What geographical preferences do you have? (Please tick all as apply)  ☐ Local ☐ Regional ☐ National ☐ Asia ☐ World wide			
tl. Education level (Please tick all as apply)  PhD Master MBA Bachelor Law Technology/Engineering Finance/Banking Accounting	28. In general, how many years do you expect to be involved in an investment?  Less than 1 year 1 - 3 years 3 - 5 years 5 - 7 years 7 - 10 years			
Other (Please specific) Over 10 years				
t2 Do you have other experience before joining current firm? (Please tick all as apply)  Banking	29. In general, how long do you spend on due diligence process?  Less than 3 months 3 - 6 months 6 - 12 months Over 1 year			
Degal service Other (Please specific)	VALUATION			
13. Number of total years experience in venture capital?  (Please consider the availability, accuracy and cost constraints of these information				
N. Do you have venture capital experience outside mainland China? 🗌 Yes 💮 No	weight the relevant source on a scale from 1 to 5, where 1 is 'irrelevant' and 5 is 'Essential'):  1 2 3 4 5			
Iš. How many entrepreneurial firms are managed by you?  Iš. Investment stage preferences (Please tick all as apply)  Seed Start-up / Early Stage Expansion / Development Leveraged Buy-out/Buy in and pre IPO Turnaround/Restructuring  Other (Please specify)	Business plan accounting & financial data  Own due diligence reports  Information provided by entrepreneurs  Government industry statistics  External statistical and information services  Product/technical/marketing/sales information  Accounting/consulting firms' reports  Financial press & Trade Journals			
7a. Industry preference: ☐ High Technology ☐ Non- High Technology ☐ General	Curriculum vitae of management  Other venture capitalists (networks or association)			
7b. If you invest in high-technology industry, what is your sector preference:   Please tick all as apply)	31. Please rate how often you use the following valuation methods in valuing potential investment in your firm? (Please weight the relevant method on a scale from 1 to 5, where 1 is 'Never used' and 5 is 'Always used'):			
☐ Internet specific     ☐ Communications       ☐ Computer software and services     ☐ Semiconductors/other electron       ☐ Computer hardware     ☐ New energy	Historic cost book value  Replacement cost asset value  Liquidation value of assets (orderly sale)			
III. On average, how often are you in Contact with your investees before signing a sontract (including all formal or informal meeting and telephone call, fax etc.)?    Everyday	Liquidation value of assets (forced sale)  Discounted future cash flows  Dividend yield basis  Price/earning multiple (historic basis)  Price/earning multiple (prospective basis)  Capitalised maintainable earning (EBITDA multiple)			
<ul> <li>th. On average, how often do you meet your investees informally before signing a contract including informal dinner and private party, etc.)?</li> <li>□ Everyday □ At least twice a week □ Once a week □ Once Every fortnight □ Once a month □ Once every two month □ Less often</li> </ul>	Capitalised maintainable earning (EBIT multiple)]			

## **VENTURE CAPITAL IN CHINA**

22. When more than one valuation methods are used, how often are the following approaches used for determining the range of entry price?( Please tick the relevant approach on a scale from 1 to 5, where 1 is 'Never used' and 5 is 'Always used'):	40. To what extend is the following information you receive from the investee adequate and accurate for monitoring? (Pease Weight the following information on a Scale from 1 to 5, Where 1 is 'Insufficient' and 5 is 'full/completely'):		
Place greatest weight on one particular method and use others	1		
III. Please rate how important the following factors are in your assessing the risk of investment. (Please weight the relevant factor on a scale from 1 to 5, where 1 is kirrelevant' and 5 is 'Essential'):  1 2 3 4 5  2ntribution by management in terms of their managerial skills	Strategy of business		
Financial contribution by management  Nature of product market of the company  Nature of the capital market  Stage of financing  Supected time horizon to exit from the company	41. What is your board representation in your portfolio companies? (Please identify below on a scale from 1 to 5, where 1 is 'never' and 5 is 'always'.)  1 2 3 4 5		
Expected time horizon to redemption of preference shares   If I	Has seat on Board  Has observer seat on board  No representation on board  D D D D D		
The expected length of investment in a particular proposal	42. To what extend, have the portfolio companies obtained these resource from your VC firm? (Please identify below on a scale from 1 to 5, where 1 is 'totally not accessible' and 5 is 'fully accessible'.)  1 2 3 4 5		
The market condition relating to a particular proposal  Stage of financing  The actual cash amount you seek to receive from an investment  The industrial/product sector of the investment  The geographical region of the investment  The geographical region of the equity  The expected gearing ratio when the finance is structured	Manageriel knowledge  Marketing knowledge  Strategic knowledge  Accounting knowledge  Market research on investee's products		
IMONITORING & VALUE-ADDED  134. Please rate how often you use the following policy in structuring investment ::entracts? (Please identify below on a scale from 1 to 5, where 1 is 'never' and 5 is	Local competition Information  Information/knowledge on customer needs & trends  Production facilities		
1 2 3 4 5	Technology  Research & Development  Distribution Channel  Customer list		
136. In Structuring a contract, how important are each of the following? (Please identify below on a scale from 1 to 5, where 1 is 'irrelevant or not important at all' and 15 is 'essential'.)	43. To what extend do you agree the following statements? (Please identify below on a scale from 1 to 5, where 1 is 'disagree strongly' and 5 is 'agree strongly'.)  1 2 3 4 5  Our value-added support has been critical for our		
Relationship with investees	Our value-added support is extremely valuable for our investee:  Our investee is very happy about our value-added support  Our resource/knowledge facilitates the use of the investee's products/services		
37. Please rate how often you use the following financial instruments in a sentracting? (Please identify below on a scale from 1 to 5, where 1 is 'never' and 5 is 'aways'.)  1 2 3 4 5	Our resource/knowledge completes a solution set that		
Loan	investee's products/service  Our resource/knowledge is highly complementary with the resource/knowledge of our investee's  We have superior capabilities/skills in some areas		
38. Please rate how often you use the following restriction in a contract? (Please identify below on a scale from 1 to 5, where 1 is 'never' and 5 is 'always'.)  1 2 3 4 5	44. How strong an influence do you have over your investee companies' internal management? (Please identify below on a scale from 1 to 5, where 1 is 'no influence' and 5 is 'complete control'.)		
Restrictions on changes in ownership  Restrictions on mergers & acquisition  No capital expenditure beyond certain limits without approval  Restrictions on asset disposals  Restrictions on additional borrowings  Restrictions on top manager's appointment  Restrictions on director management's remuneration	Financial reporting policies  Management Account  Decision-making processes  Control of staff  Management recruitment  Replacing management personnel  Product development		
8. Please rate how often you use the following as the mean of monitoring investees  Business strategy  Marketing plans  1 2 3 4 5			
Indepting the state of the stat	45. On average, how often do you have disagreement with the entrepreneur at following area? (Please identify below on a scale from 1 to 5, where 1 is 'never' and 5 is 'always'.)  1		