

www.chemeurj.org

Understanding the Influence of Donor-Acceptor Diazo Compounds on the Catalyst Efficiency of B(C₆F₅)₃ Towards Carbene Formation

Rasool Babaahmadi,^[a] Ayan Dasgupta,^[b] Christopher J. T. Hyland,^[c] Brian F. Yates,^[a] Rebecca L. Melen,*^[b] and Alireza Ariafard*^[a]

Abstract: Diazo compounds have been largely used as carbene precursors for carbene transfer reactions in a variety of functionalization reactions. However, the ease of carbene generation from the corresponding diazo compounds depends upon the electron donating/withdrawing substituents either side of the diazo functionality. These groups strongly release. ease of N_2 impact Recently, tris(pentafluorophenyl)borane [B(C₆F₅)₃] has been shown to be an alternative transition metal-free catalyst for carbene transfer reactions. Herein, a density functional theory (DFT) study on the generation of carbene species from $\alpha\text{-aryl}$ $\alpha\text{-}$ diazocarbonyl compounds using catalytic amounts of $B(C_6F_5)_3$ is reported. The significant finding is that the efficiency of the catalyst depends directly on the nature of the substituents on both the aryl ring and the carbonyl group of the substrate. In some cases, the boron catalyst has negligible effect on the ease of the carbene formation, while in other cases there is a dramatic reduction in the activation energy of the reaction. This direct dependence is not commonly observed in catalysis and this finding opens the way for intelligent design of this and other similar catalytic reactions.

Introduction

Diazo compounds have been extensively used as carbene precursors and have been employed as reagents for a range of functionalization reactions of organic molecules. The use of a precious transition metal catalyst is typically required for the generation of a metal carbenoid species. However, metal-free approaches towards carbene generation are highly desirable for drug discovery where trace amounts of metal impurities in the target molecules can cause an issue. Recent studies have demonstrated that boranes can be used as an alternative to several transition metal catalysts to activate diazo compounds.

 [a] Mr. R. Babaahmadi, Prof. B. F. Yates, Prof. A. Ariafard School of Natural Sciences (Chemistry) University of Tasmania Private Bag 75, Hobart, Tasmania 7001 (Australia) E-mail: alireza.ariafard@utas.edu.au

- [b] Dr. A. Dasgupta, Prof. R. L. Melen Cardiff Catalysis Institute School of Chemistry, Cardiff University Main Building, Park Place, Cardiff, CF10 3AT, Cymru/Wales (UK) E-mail: melenr@cardiff.ac
- [c] Prof. C. J. T. Hyland School of Chemistry and Molecular Bioscience Molecular Horizons Research Institute University of Wollongong Wollongong, New South Wales 2522 (Australia)
- Supporting information for this article is available on the WWW under https://doi.org/10.1002/chem.202104376
- © 2021 The Authors. Chemistry A European Journal published by Wiley-VCH GmbH. This is an open access article under the terms of the Creative Commons Attribution License, which permits use, distribution and reproduction in any medium, provided the original work is properly cited.

In this regard, borane catalyzed carbene transfer has been employed for a range of reactions such as C-H,[5] N-H,[6] O-H[7] insertion, C-C functionalization,[8] carbocycle formation,[5a,9] and ring opening reactions.^[5a] The efficacy of borane catalysts for carbene transfer reactions has raised our curiosity towards interpreting the mechanism for diazo-activation. Many of the reports to date have included theoretical studies in which the mechanism for the borane catalyzed carbene transfer reaction has been proposed. [5a,10] However, to date, the reactivity pattern between the Lewis acidic boranes and different donor-acceptor diazo compounds has not yet been established. Theoretical calculations can provide a clear understanding on the stabilities and reactivities of diazo compounds, and their ease of carbene formation. With $B(C_6F_5)_3$, initial DFT studies by Stephan et al. demonstrated an interaction between the Lewis acidic borane and diphenyldiazomethane^[12] which led to the formation of a reactive diazo-borane adduct. Decomposition of the Ph₂CN₂·B-(C₆F₅)₃ adduct subsequently led to the formation of a proposed carbene-borane adduct $[Ph_2C \cdot B(C_6F_5)_3]$, which is exergonic by about 53 kcal/mol. In 2017, Wu et al. executed a theoretical calculation to rationalize the mode of activation of $\alpha\text{-aryl}$ $\alpha\text{-}$ diazocarbonyls using catalytic amounts of a Lewis acidic

DFT calculations showed that $B(C_6F_5)_3$ can bind with the α -aryl α -diazocarbonyl compound in three possible ways; as a B–N adduct, a B–C adduct, or through B–O adduct formation. The results showed that boron preferred to bind to the carbonyl functionality, promoting N_2 release (Scheme 1). The resulting carbene is generated as the B–O adduct, exists as a conjugated system enhancing the electrophilic character of the carbene carbon due to the electron-withdrawing effect of $B(C_6F_5)_3$.

Scheme 1. General mechanism for B(Ar^F)₃-catalyzed carbene transfer reaction.

However, the formation of the B–O adduct, barrier to N_2 release, and the electrophilicity of the carbene center can also be directly influenced by the substituents attached to the either side of the aryl ring or carbonyl functionality. Indeed, in our previous studies, we have observed differing rates of reactivity when using different diazo compounds. [Sa-c]

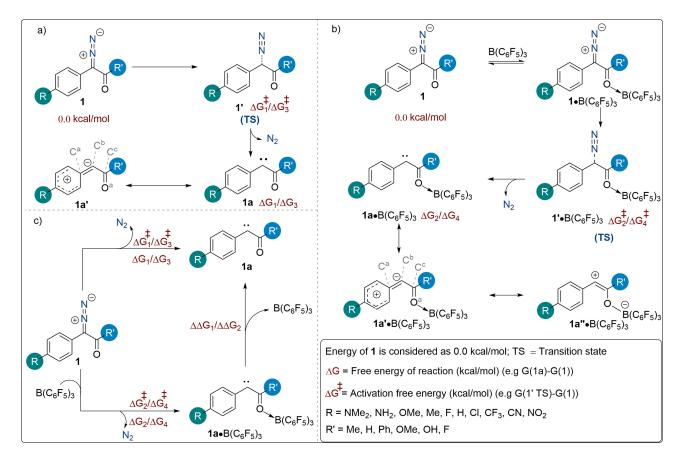
Therefore, we decided to undertake a DFT study at the SMD/M06-2X/def2-TZVP//SMD/M06-2X/6-31G(d) level of theory in dichloromethane (see Supporting Information) to establish the energy barriers for $B(C_6F_5)_3$ -catalyzed carbene formation from the corresponding α -aryl α -diazocarbonyl compounds when varying the electronic effects on the diazo compound. The primary focus of this research is on the specific influence of substituents on diazo substrates on catalyst efficiency, rather

than on the mechanism of the reaction, which has already been established. $^{[5a,10]}$

Results and Discussion

We began our investigations with an examination of how readily a free carbene can be generated from an α -aryl α -diazocarbonyl precursor in the absence of the boron Lewis acid catalyst (Scheme 2a). Different R substitutions on the aryl ring were introduced when R'=OMe and their influence on the generation of a free carbene was calculated (Table 1). As shown in Table 1, the reaction free energy for carbene formation (ΔG_1) was found to be highly dependent upon the electronic nature of the R group. An upward shift in the ΔG_1 value was observed going from electron donating groups (NMe₂, NH₂, OMe, and Me; Table 1; entries 1–4) to electron withdrawing groups (CF₃, CN, NO₂; Table 1; entries 8–10).

The same trend was observed with the activation barrier for the reaction $(\Delta G^+_{\ 1})$ which increased when moving from electron donating groups (NMe₂: 26.7 kcal/mol) to electron withdrawing groups (NO₂: 35.1 kcal/mol). These results indicate that the stability of the formed carbene determines the activation barrier for the reaction. Thus, more stabilized carbenes are formed through a lower energy transition



Scheme 2. a) Carbene generation without using $B(C_6F_5)_3$; b) Carbene generation in presence of $B(C_6F_5)_3$; and c) Generic representation for carbene formation and the free energies associated with each step using catalytic $B(C_6F_5)_3$.



Table 1. Calculated free energies for the uncatalyzed and $B(C_6F_5)_3$ catalyzed carbene formation from α -aryl α -diazocarbonyl with different R groups. Free energies are given in kcal/mol. The distance $(r_{c^{-1}C}^{b})$ and WBI for the C^a-C^b bond in $\mathbf{1a}$ (Scheme 2a). The B-O bond distance $(r_{B^{-0}})$ in $\mathbf{1a} \cdot B(C_6F_5)_3$. Hammett σ_n values for different R groups

Entry	R	$\Delta G^{^{\pm}}{_1}$	ΔG_1	$r_C^aC^b [Å]$	σ_{p}	WBI C ^a —C ^b	$\Delta G^{^{\pm}}{}_{^{2}}$	ΔG_{2}	r _{B−O} [Å]	$\Delta\Delta G^{\dagger}_{1}\!=\!\Delta G^{\dagger}_{1}\!-\!\Delta G^{\dagger}_{2}$	$\Delta\Delta G_1 \!=\! \Delta G_1 \!-\! \Delta G_2$
		Uncatalyzed					$B(C_6F_5)_3$	catalyzed	0.5	Catalyst efficiency ^[x]	
1	NMe ₂	26.7	-0.1	1.388	-0.83	1.460	15.4	-13.8	1.516	11.3	13.7
2	NH_2	26.8	0.3	1.389	-0.66	1.457	16.5	-11.9	1.517	10.3	12.2
3	OMe	29.1	6.6	1.403	-0.27	1.369	21.1	-1.9	1.519	8.0	8.5
4	Me	30.7	11.2	1.415	-0.17	1.310	25.1	5.9	1.539	5.6	5.3
5	F	31.1	11.3	1.415	0.06	1.305	26.3	6.1	1.529	4.8	5.2
6	Н	32.0	13.1	1.421	0.0	1.282	25.9	6.5	1.533	6.1	6.6
7	Cl	32.1	13.8	1.421	0.23	1.277	27.7	9.8	1.546	4.4	4.0
8	CF_3	33.0	16.1	1.430	0.54	1.243	30.5	14.2	1.542	2.5	1.9
9	CN	34.6	18.3	1.432	0.66	1.233	32.2	14.9	1.548	2.4	3.4
10	NO_2	35.1	19.1	1.435	0.78	1.219	34.3	16.7	1.551	0.8	2.4

[x] Ability of the catalyst to reduce the activation free energies. The large values for $\Delta\Delta G^{+}_{1}/\Delta\Delta G_{1}$ indicate a high efficiency of the catalyst while the small values indicate a low efficiency of the catalyst; All the σ_{p} values for different R groups reported in the Table 1 were taken from the literature report (C. Hansch, A. Leo, R. W. Taft, *Chem. Rev.* **1991**, *91*, 165–195).

structure. Consistent with Hammond's postulate, [13] the more thermodynamically favorable the carbene formation, the lower the barrier to the N₂ release. This finding is supported by the strong correlation between ΔG^{+}_{1} and ΔG_{1} with an R² (the squared correlation coefficient) value of 0.99 (Figure 1a). The stability of the formed carbene 1a bearing an electron donating group (NMe₂/NH₂/OMe) is a result of the π -donation from the aromatic ring to the empty p orbital on the C^b atom and is enhanced by increasing the contribution of resonance structure 1a' (Scheme 2a).

The degree of this stabilization can be ascertained through analysis of the C^a-C^b bond lengths in ${\bf 1a}$, with shorter bond lengths indicative of increased stabilization of the carbene. This was supported by a strong correlation between the C^a-C^b bond length in ${\bf 1a}$ and the Gibbs free energy for carbene formation (ΔG_1) (Table 1, Figure 1b). Shorter bond distances are observed when R is a π -donating group, implying that the π -bond character between the C^a and C^b atoms is increased, and hence structure ${\bf 1a}'$ has a greater contribution (Scheme 2a) This is reiterated by the Wiberg bond indices (WBI) analysis, [14] which showed the largest WBI value for R=NMe2 (1.460) and the smallest for R=NO2 (1.219, Table 1).

The importance of the electronic nature of the R group with respect to the carbene stabilization is evidenced by the direct correlation between the Hammett σ_p value and the activation barrier to N₂ release (ΔG^{\pm}_1) (Figure 1c).

We next turned our attention to understand the effect of the $B(C_6F_5)_3$ catalyst on the activation energy for N_2 release from the α -aryl α -diazocarbonyl compound (Scheme 2b). The binding of the Lewis acidic borane to the carbonyl functionality (O $\rightarrow B$ adduct) facilitates this process both kinetically and thermodynamically (Table 1). [5a] However, this facilitating effect is primar-

ily dependent on the identity of the R group. The magnitude of $\Delta\Delta G^{\dagger}_{1}$ determines the extent of this effect on the kinetic property (Table 1); $\Delta\Delta G^{+}_{1}$ is the difference in the activation energies between the uncatalyzed and catalyzed reactions, i.e., ΔG^{\dagger}_{1} - ΔG^{\dagger}_{2} . Accordingly, the maximum effect is found for the systems bearing an electron-donating R group and the minimum effect for the systems where the R group is highly electron withdrawing. This means that the nature of the R group influences the efficiency of the catalyst. For example, for R=NMe₂ with $\Delta\Delta G^{+}_{1} = 11.3$ kcal/mol (Table 1, entry 1), the activation barrier (ΔG^{\dagger}_{2}) for the catalyzed N_{2} release is calculated to be 15.4 kcal/mol, whereas the uncatalyzed reaction using the same functional group requires an activation energy of 26.7 kcal/mol (ΔG^{+}_{1}). No significant energy difference was observed for electron-withdrawing substituents such as the NO_2 functionality; here, $\Delta\Delta G_1^{\dagger}$ was found to be only 0.8 kcal/ mol (Table 1, entry 10). These findings are consistent with our previous experimental study,[15] in which we clearly demonstrated that the diazo compound bearing a strong electronwithdrawing substituent (CF₃) required a strong Lewis acidic borane^[16] and high temperature to generate the corresponding carbene intermediate.

Our DFT studies disclosed the same trend for $\Delta\Delta G_1$ which reveals the difference between the free energies of the uncatalyzed and catalyzed reactions (ΔG_1 - ΔG_2 , Table 1, Scheme 2c). The magnitude of $\Delta\Delta G_1$ indicates how strongly the borane catalyst binds to the carbene species (**1 a**). Our results showed that the diazo compounds bearing a strongly electron donating R group exhibit strong coordination between the borane catalyst and the formed carbene. Likewise, a weak coordination is observed for diazo compounds bearing electron withdrawing R groups. For example, when R=NMe₂, $\Delta\Delta G_1$ is

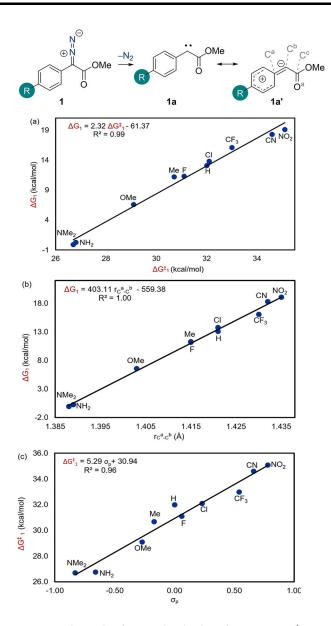


Figure 1. Correlation plots for uncatalyzed carbene formation. a) ΔG^{*}_{1} versus ΔG_{1} ; b) ΔG_{1} versus $r_{c}^{a}-r_{c}^{b}$, and c) ΔG^{*}_{1} versus σ_{p} .

found to be 13.7 kcal/mol, but when R is NO₂, $\Delta\Delta G_1$ is only 2.4 kcal/mol (Table 1). Interestingly, we found a strong positive correlation between $\Delta\Delta G_1$ and $\Delta\Delta G^{+}_1$ with R²=0.95 (Figure 2a). This strong correlation indicates that the strength of the O–B bond in carbene $1\mathbf{a}\cdot B(C_6F_5)_3$ governs catalyst efficiency; the more electron donating the R group, the stronger the borane coordination to the carbene, the greater the $\Delta\Delta G^{+}_1$ value, and the more efficient the catalyst. This finding can serve as a guideline for determining how to alter the R group in a diazo compound in order to maximize catalyst efficiency. [16]

In line with the above discussion, an electron donating R group is expected to increase the contribution of the resonance structure $1 a' \cdot B(C_6F_5)_3$ (Table 1) which increases the electron density on the C^b atom. The borane bonded to the carbonyl group in $1 a \cdot B(C_6F_5)_3$ receives some of this electron density by

involving resonance structure $1 a'' \cdot B(C_6F_5)_3$. Owing to the existence of a kind of push-pull interaction in $1 a \cdot B(C_6F_5)_3$ (Table 1), the contribution of these two resonance structures is expected to be increased by increasing the electron donating ability of the R group. An increase in the contribution of these two resonance structures raises the π -bond character between the C^a and C^b atoms and between the C^b and C^c atoms while decreasing the π -bond character between the C^c and C^c atoms. This claim is supported by the WBI analysis for 1 a and $1 a \cdot B(C_6F_5)_3$ with $R = NO_2$ and NMe_2 (Figure 2b). Accordingly, $1 a \cdot B(C_6F_5)_3$ with $R = NMe_2$ has the highest WBI values for the $C^a - C^b$ and $C^b - C^c$ bonds and the lowest one for the $C^c - O$ bond, supporting the π -bond character argument.

An increase in the contribution of these two resonance structures causes the boron catalyst to bind more strongly to the carbene, corroborated by the shortening of the B–O bond distance in $\mathbf{1a} \cdot B(C_6F_5)_3$ upon moving from R=NO $_2$ to NMe $_2$ (Table 1).

Figure 2c shows a plot with strong correlation between ΔG_2 and ΔG^{+}_2 (R² = 0.98). This means that regardless of whether the borane is involved in the N₂ release process, the thermodynamic favourability of carbene formation influences its activation barrier.^[17] The formula in Figure 2d, which is based on the strong correlation between the Hammett σ_p value and ΔG^{+}_{2} , will allow researchers to estimate the barrier to N₂ release from a specific α -diazo-carbonyl compound using the σ_p value.

Next, attention was turned to investigating the effect of changing the R' substituent on the N_2 release process while keeping R=H (Table 2). Our calculations revealed that in the absence of the boron-catalyst, changing R' plays no significant role in the ease of the N_2 release process compared to changing R. This can be attributed to the inability of this group to stabilize the formed carbene. Specifically, the activation free energy (ΔG^{\dagger}_3) for N_2 release occurs over a very narrow range of $\sim 30-32$ kcal/mol for all R' groups. The same is true for the reaction energy (ΔG_3 , Table 2, Scheme 2a).

Finally, attention was turned towards the influence of R' on the ease of the N $_2$ release process in the presence of the boron-catalyst, while keeping R=H (Table 2, Scheme 2b, ΔG_4 and ΔG^+_4). Interestingly, in this case, the electronic nature of R' has a profound impact on the N $_2$ release process, with R' substituents lacking a lone pair (R'=Me, H and Ph) favoring this process.

Again, we discovered that the activation barrier to the N_2 liberation can be determined by how strongly the borane binds to the carbene in $\textbf{1a}\cdot B(C_6F_5)_3$. A plot between $\Delta\Delta G_2$ and $\Delta\Delta G^{^{\pm}}_2$ was found to be a straight line with $R^2\!=\!0.96$ (Figure 3a) where $\Delta\Delta G_2\!=\!\Delta G_3\!-\!\Delta G_4$ and $\Delta\Delta G^{^{\pm}}_2\!=\!\Delta G^{^{\pm}}_3\!-\!\Delta G^{^{\pm}}_4$ (Scheme 2c).

This result once again demonstrates that the stronger the borane coordination to the formed carbene, the lower the activation barrier to N_2 liberation, the greater the efficiency of the catalyst.

The resonance contributor $\mathbf{1a''} \cdot \mathbf{B}(C_6F_5)_3$ (Table 2) is favored when R'=Me, H, Ph, whereas lone pair bearing donor R' groups, such as OMe, OH, and F, significantly reduce this contribution. Indeed, the presence of a lone pair on R' does not allow the carbene lone pair to effectively interact with the carbonyl



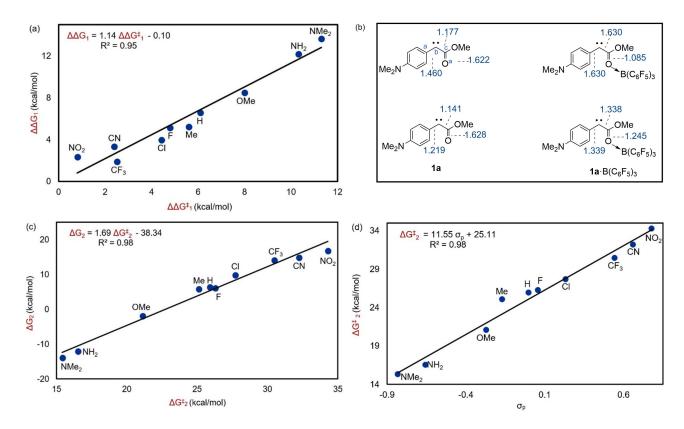
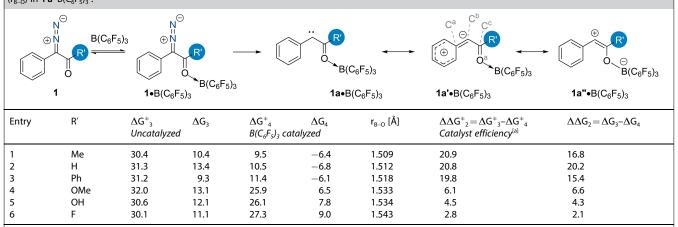


Figure 2. Correlation plots for $B(C_6F_5)_3$ catalyzed carbene formation. a) $\Delta\Delta G_1$ versus $\Delta\Delta G^+_1$; b) WBI for 1a and $1a \cdot B(C_6F_5)_3$ with $R=NMe_2$ and NO_2 ; c) ΔG^+_2 versus ΔG_2 , and d) ΔG^+_2 versus σ_0 .

Table 2. Calculated free energies for uncatalyzed carbene formation with different R' groups, free energy difference between $B(C_6F_5)_3$ catalyzed and uncatalyzed carbene formation, and free energy values for $B(C_6F_5)_3$ catalyzed carbene formation. Free energies are given in kcal/mol. The B–O bond distance (r_{B-O}) in $1 \cdot B(C_6F_5)_3$.



[a] Ability of the catalyst to reduce the activation free energies. The large values for $\Delta\Delta G^*_2/\Delta\Delta G_2$ indicate a high efficiency of the catalyst while the small values indicate a low efficiency of the catalyst.

functional group, resulting in the contribution of $1\,a''\cdot B(C_6F_5)_3$ being decreased.

The above assumption is supported by a comparison of the WBI values for $1 \cdot a \cdot B(C_6F_5)_3$ with R'=H and F (Figure 3b). The WBI for the bond between the C^b and C^c atoms is greater for R'=H than for R'=F, whereas WBI values between the C^c and O^a atoms has the opposite order. This indicates that, for R'=H, the π -bond

character between the C^b and C^c atoms is greater, while a reverse order is observed for the bond between the C^c and O^a atoms. This analysis demonstrates a greater contribution of $\mathbf{1a''} \cdot B(C_6F_5)_3$ for the carbene with R' = H. The greater contribution of $\mathbf{1a''} \cdot B(C_6F_5)_3$ leads to a stronger coordination of the borane to carbene, evidenced by a shorter B = O bond distance for the carbene with R' = Me, H and Ph (Table 2). We also found



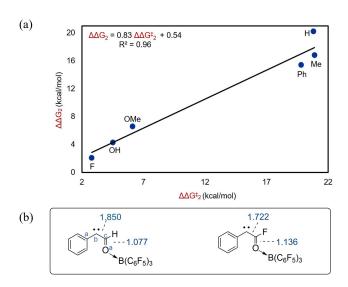


Figure 3. B(C_6F_5)₃ catalyzed correlation plots for carbene formation with different R' groups. a) $\Delta\Delta G^*_2$ versus $\Delta\Delta G_2$, and b) WBI for $\mathbf{1a} \cdot B(C_6F_5)_3$ with R' \rightleftharpoons H and F.

an excellent correlation between the ΔG_4 and ΔG_4^* with $R^2 = 0.99$, reconfirming the strong relationship between the stability of the formed carbene and the ease of N_2 liberation (Figure S2).^[18]

Conclusion

In conclusion, we have demonstrated computationally the influence of different substituents on the aryl ring and carbonyl functionality of α -aryl α -diazocarbonyls towards the formation of carbene species in the presence and absence of a B(C₆F₅)₃ catalyst. We have several important findings, which are detailed below. Based on these DFT calculations, we conclude that there is a strong correlation between the activation barrier to the N₂ liberation and the reaction free energy of the carbene formation. In general, the more stable the carbene generated, the lower the activation barrier to the process. In the absence of any Lewis acidic borane catalyst, a change in the electronic nature of the R group attached to the aryl ring has a considerable impact upon the ease of the N₂ release, whilst the identity of the R' group is unimportant. The activation barrier is reduced as the π -donor ability of the R group is enhanced. This is because the carbene becomes more stable as the π -donor ability of the R group increases. The most important finding from this study is that when the borane catalyst is present, both the R and R' substituents have a direct influence on the stability of the carbene and, as a result, on the efficiency of the catalyst. The catalyst efficiency is determined by how strongly the borane is bonded to the formed carbene and we found that it is the greatest if the R group is a strong $\pi\text{-donor}$ and the R' group is a weak π -donor. In other words, the nature of the diazo substrate affects the catalyst efficiency. In short, the stronger the coordination of the borane to the generated carbene, the more thermodynamically favorable is the carbene formation, the lower the activation barrier to the N_2 liberation, and the more efficient the catalyst. These computational calculations will aid the further exploration of $B(C_6F_5)_3$ as a catalyst for carbene transfer reactions and will help to understand both the reactivity of diazo substrates with other nucleophiles as well as the relative rates of reaction.

Experimental Section

Gaussian 16^[19] was used to fully optimize all the structures at the M06-2X level^[20] of theory using the SMD solvation model^[21] in dichloromethane. The 6-31G(d) basis set^[22] was chosen for all atoms. Frequency calculations were carried out at the same level of theory as those for the structural optimization. Transition structures were located using the Berny algorithm and intrinsic reaction coordinate (IRC) calculations^[23] were employed to confirm the connectivity between transition structures and minima.

To further refine the energies obtained from the SMD/M06-2X/6-31G(d) calculations, single-point energy calculations using the M06-2X functional method were carried out for all of the structures with a larger basis set def2-TZVP^[24] and the SMD solvation model in dichloromethane. All thermodynamic data were calculated in the standard state (298.15 K and 1 atm). An additional correction for compression of 1 mol of an ideal gas from 1 atm to the 1 M solution phase standard state (1.89 kcal/mol) was applied. [25] Wiberg Bond Index (WBI) calculations were determined by the NBO6 program. [26]

Acknowledgements

RB, BFY, CJH, and AA thank the Australian Research Council (ARC) for project funding (DP180100904), and the Australian National Computational Infrastructure and Digital Research Services, IT Services at the University of Tasmania for the generous allocation of computing time. AD and RLM would like to acknowledge the EPSRC for an Early Career Fellowship for funding (EP/R026912/1).

Conflict of Interest

The authors declare no conflict of interest.

Data Availability Statement

The data that support the findings of this study are available in the supplementary material of this article.

Keywords: carbene \cdot density functional theory (DFT) \cdot diazo compounds \cdot Lewis acid catalysis \cdot mechanistic study \cdot tris(pentafluorophenyl)borane

[1] For selected reviews see: a) D. Hu, L. Chen, H. Fan, Q. Yao, S. Zhu, Chem. Soc. Rev. 2020, 49, 908–950; b) Y. Xiang, C. Wang, Q. Ding, Y. Peng, Adv. Synth. Catal. 2019, 361, 919–944; c) Ł. W. Ciszewski, K. Rybicka-Jasińska, D. Gryko, Org. Biomol. Chem. 2019, 17, 432–448; d) Y. Xia, D. Qiu, J.



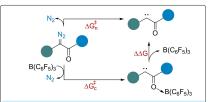
- Wang, Chem. Rev. **2017**, 117, 13810–13889; e) K. A. Mix, M. R. Aronoff, R. T. Raines, ACS Chem. Biol. **2016**, 11, 3233–3244.
- [2] For selected reviews see: a) H. M. L. Davies, K. Liao, Nat. Chem. Rev. 2019, 3, 347–360; b) D. Gillingham, N. Fei, Chem. Soc. Rev. 2013, 42, 4918–4931; c) H. M. L. Davies, J. R. Manning, Nature 2008, 451, 417–424.
- [3] a) P. B. Tchounwou, C. G. Yedjou, A. K. Patlolla, D. J. Sutton, in: Molecular, Clinical and Environmental Toxicology, Volume 3: Environmental Toxicology (Ed.: A. Luch), Springer Basel, Basel, 2012, pp. 133–164; b) K. S. Egorova, V. P. Ananikov, Organometallics 2017, 36, 4071–4090.
- [4] For selected examples see: a) A. Dasgupta, E. Richards, R L Melen, ACS Catal. 2022, 12, 442–452;b) A. Dasgupta, S. Pahar, L. Gierlichs, R. Babaahmadi, B. F. Yates, A. Ariafard R L Melen, Adv. Synth. Catal. 2021, https://doi.org/10.1002/adsc.202101312; c) S. Rao, P. K. S. Ashwathappa, K. R. Prabhu, Asian J. Org. Chem. 2019, 8, 320–323; d) R. L. Melen, Angew. Chem. Int. Ed. 2018, 57, 880–882; Angew. Chem. 2018, 130, 890–892; e) J. B. Geri, J. P. Shanahan, N. K. Szymczak, J. Am. Chem. Soc. 2017, 139, 5952–5956; f) A. Simonneau, R. Turrel, L. Vendier, M. Etienne, Angew. Chem. Int. Ed. 2017, 56, 12268–12272; Angew. Chem. 2017, 129, 12436–12440.
- [5] a) A. Dasgupta, R. Babaahmadi, B. Slater, B. F. Yates, A. Ariafard, R. L. Melen, Chem 2020, 6, 2364–2381; b) A. Dasgupta, K. Stefkova, R. Babaahmadi, L. Gierlichs, A. Ariafard, R. L. Melen, Angew. Chem. Int. Ed. 2020, 59, 15492–15496; Angew. Chem. 2020, 132, 15621–15626; c) V. Nori, A. Dasgupta, R. Babaahmadi, A. Carlone, A. Ariafard, R. L. Melen, Catal. Sci. Technol. 2020, 10, 7523–7530; d) H. H. San, C.-Y. Wang, H.-P. Zeng, S.-T. Fu, M. Jiang, X.-Y. Tang, J. Org. Chem. 2019, 84, 4478–4485; e) H. H. San, S.-J. Wang, M. Jiang, X.-Y. Tang, Org. Lett. 2018, 20, 4672–4676.
- [6] a) Y. Zhao, D. Mandal, J. Guo, Y. Wu, D. W. Stephan, Chem. Commun. 2021, 57, 7758–7761; b) F. He, R. M. Koenigs, Org. Lett. 2021, 23, 5831–5835
- [7] Z. Yu, Y. Li, J. Shi, B. Ma, L. Liu, J. Zhang, Angew. Chem. Int. Ed. 2016, 55, 14807–14811; Angew. Chem. 2016, 128, 15027–15031.
- [8] S. Rao, R. Kapanaiah, K. R. Prabhu, Adv. Synth. Catal. 2019, 361, 1301– 1306.
- [9] a) K. Stefkova, M. J. Heard, A. Dasgupta, R. L. Melen, Chem. Commun. 2021, 57, 6736–6739; b) J. P. Mancinelli, S. M. Wilkerson-Hill, ACS Catal. 2020, 10, 11171–11176.
- [10] Q. Zhang, X.-F. Zhang, M. Li, C. Li, J.-Q. Liu, Y.-Y. Jiang, X. Ji, L. Liu, Y.-C. Wu, J. Org. Chem. 2019, 84, 14508–14519.
- [11] S. P. Green, K. M. Wheelhouse, A. D. Payne, J. P. Hallett, P. W. Miller, J. A. Bull, Org. Process Res. Dev. 2020, 24, 67–84.
- [12] C. Tang, Q. Liang, A. R. Jupp, T. C. Johnstone, R. C. Neu, D. Song, S. Grimme, D. W. Stephan, Angew. Chem. Int. Ed. 2017, 56, 16588–16592; Angew. Chem. 2017, 129, 16815–16819.
- [13] G. S. Hammond, J. Am. Chem. Soc. 1955, 77, 334-338.

- [14] K. B. Wiberg, Tetrahedron 1968, 24, 1083-1096.
- [15] M. Santi, D. M. C. Ould, J. Wenz, Y. Soltani, R. L. Melen, T. Wirth, Angew. Chem. Int. Ed. 2019, 58, 7861–7865; Angew. Chem. 2019, 131, 7943–7947.
- [16] The identity of the borane catalyst may also have an impact on its efficiency. Our calculations indicate that the $\rm N_2$ release process is facilitated more effectively if a borane with a higher acidity is used (Table S2).
- [17] The boron binds to the diazo substrate in an endergonic manner, implying that no catalyst poisoning is caused by the boron coordination (see Tables S1 and Figure S1).
- [18] For existence of any correlation between ΔG_2 and rC_a — C_b and between $\Delta G4$ and rC_a — C_b see the Supporting Information.
- [19] Gaussian 16, Revision C.01, M. J. Frisch, G. W. Trucks, H. B. Schlegel, G. E. Scuseria, M. A. Robb, J. R. Cheeseman, G. Scalmani, V. Barone, G. A. Petersson, H. Nakatsuji, X. Li, M. Caricato, A. V. Marenich, J. Bloino, B. G. Janesko, R. Gomperts, B. Mennucci, H. P. Hratchian, J. V. Ortiz, A. F. Izmaylov, J. L. Sonnenberg, D. Williams-Young, F. Ding, F. Lipparini, F. Egidi, J. Goings, B. Peng, A. Petrone, T. Henderson, D. Ranasinghe, V. G. Zakrzewski, J. Gao, N. Rega, G. Zheng, W. Liang, M. Hada, M. Ehara, K. Toyota, R. Fukuda, J. Hasegawa, M. Ishida, T. Nakajima, Y. Honda, O. Kitao, H. Nakai, T. Vreven, K. Throssell, J. A. Jr. Montgomery, J. E. Peralta, F. Ogliaro, M. J. Bearpark, J. J. Heyd, E. N. Brothers, K. N. Kudin, V. N. Staroverov, T. A. Keith, R. Kobayashi, J. Normand, K. Raghavachari, A. P. Rendell, J. C.; Burant, S. S. Iyengar, J. Tomasi, M. Cossi, J. M. Millam, M. Klene, C. Adamo, R. Cammi, J. W. Ochterski, R. L. Martin, K. Morokuma, O. Farkas, J. B. Foresman, D. J. Fox, Gaussian, Inc., Wallingford CT, 2016.
- [20] Y. Zhao, D. G. Truhlar, Acc. Chem. Res. 2008, 41, 157-167.
- [21] A. V. Marenich, C. J. Cramer, D. G. Truhlar, J. Phys. Chem. B. 2009, 113, 6378–6396.
- [22] P. C. Hariharan, J. Pople, Theor. Chim. Acta 1973, 28, 213-222.
- [23] a) K. Fukui, J. Phys. Chem. 1970, 74, 4161–4163; b) K. Fukui, Acc. Chem. Res. 1981, 14, 363–368.
- [24] F. Weigend, F. Furche, R. Ahlrichs, J. Chem. Phys. 2003, 119, 12753– 12762.
- [25] J. W. Ochterski, Thermochemistry, Gaussian, Inc., Wallingford, CT, 2000.
- [26] E. D. Glendening, J. K. Badenhoop, A. E. Reed, J. E. Carpenter, J. A. Bohmann, C. M. Morales, C. R. Landis, F. Weinhold, Theoretical Chemistry Institute, University of Wisconsin, Madison, WI, 2013; http://nbo6.chem.wisc.edu/.

Manuscript received: December 7, 2021 Accepted manuscript online: December 27, 2021 Version of record online:

RESEARCH ARTICLE

Extensive DFT calculations were carried out to interpret electronic effects of the substituents attached (electron donating/withdrawing substituents) to either side of a diazo functionality towards the ease of carbene generation from the corresponding diazo compounds in presence or absence of catalytic amounts of tris(pentafluorophenyl)borane [B- $(C_6F_5)_3$].



- The larger the ΔΔG value
- The stronger the boron coordination to the formed carbene
- The more exergonic the carbene formation
- The larger $(\Delta G_n^{\ddagger} \Delta G_c^{\ddagger})$ value
- The greater the catalyst efficiency

Mr. R. Babaahmadi, Dr. A. Dasgupta, Prof. C. J. T. Hyland, Prof. B. F. Yates, Prof. R. L. Melen*, Prof. A. Ariafard*

1 – 8

Understanding the Influence of Donor-Acceptor Diazo Compounds on the Catalyst Efficiency of B(C₆F₅)₃ Towards Carbene Formation

