

Lewis Acid Assisted Brønsted Acid Catalysed Decarbonylation of Isocyanates: A Combined DFT and Experimental Study

Ayan Dasgupta,^[a] Yara van Ingen,^[a] Michael G. Guerzoni,^[a] Kaveh Farshadfar,^[b] Jeremy M. Rawson,^[c] Emma Richards,^{*[a]} Alireza Ariafard,^{*[d]} and Rebecca L. Melen^{*[a]}

Abstract: An efficient and mild reaction protocol for the decarbonylation of isocyanates has been developed using catalytic amounts of Lewis acidic boranes. The electronic nature (electron withdrawing, electron neutral, and electron donating) and the position of the substituents (*ortho/meta/*

para) bound to isocyanate controls the chain length and composition of the products formed in the reaction. Detailed DFT studies were undertaken to account for the formation of the mono/di-carboxamidation products and benzoxazolone compounds.

Isocyanates are known to be reactive electrophiles^[8] which

Studies on the application of main group elements in synthetic chemistry has recently become a burgeoning field of research.^[1,2,3] The catalytic utility of main group elements has received unprecedented attention from the scientific community and extensive studies have revealed many previously unidentified reactivities of such elements.^[4] In particular, boranes have demonstrated outstanding reactivities and promising outcomes in catalysing a range of organic reactions.^[5] The presence of an empty *p*-orbital at the central boron atom renders them catalytically active as they can readily, but reversibly, accept a pair of electrons from donor substrates.^[6] Boranes are oxophilic and can readily form an adduct with a water molecule to act as a Brønsted acid. The ability of the borane-water adduct to donate a proton is as strong as HCI (p K_a =8.4/8.5 in MeCN).^[7]

[a] Dr. A. Dasgupta, Y. van Ingen, M. G. Guerzoni, Dr. E. Richards, Prof. R. L. Melen Cardiff Catalysis Institute, School of Chemistry, Cardiff University main Building, Park Place, Cardiff, CF10 3AT, Cymru/Wales (United

Kingdom) E-mail: RichardsE10@cardiff.ac.uk MelenR@cardiff.ac.uk

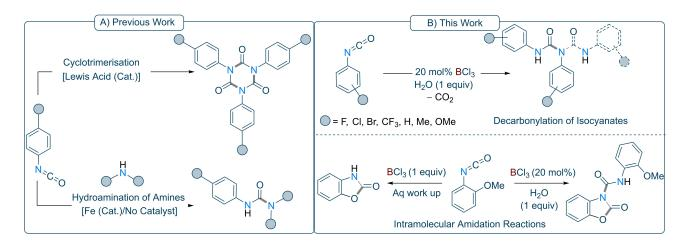
- [b] Dr. K. Farshadfar Department of Chemistry, Islamic Azad University Central TehranBranch, Poonak, Tehran1469669191 (Iran)
- [C] Prof. J. M. Rawson Department of Chemistry and Biochemistry, University of Windsor 401 Sunset Ave., Windsor, ON N9B 3P4 (Canada)
- [d] Prof. A. Ariafard
 School of Natural Sciences-Chemistry, University of Tasmania
 Private Bag 75, Hobart, Tasmania 7001 (Australia)
 E-mail: alireza.ariafard@utas.edu.au
- Supporting information for this article is available on the WWW under https://doi.org/10.1002/chem.202201422
- © © 2022 The Authors. Chemistry A European Journal published by Wiley-VCH GmbH. This is an open access article under the terms of the Creative Commons Attribution License, which permits use, distribution and reproduction in any medium, provided the original work is properly cited.

undergo a range of reactions with various nucleophiles, such as amines to produce carbodiimides,[9-11] as exemplified by the hydroamination of isocyanates which produces functionalised urea derivatives.^[12-14] This class of scaffolds has been identified as important building blocks towards pharmaceuticals,^[15] agrochemicals,^[16] and in materials chemistry.^[17] Following a report by Perveen et al.,^[18] Gale and co-workers demonstrated the coupling of aromatic amines with aryl isocyanates to afford symmetrical urea derivatives, using excess or stoichiometric amounts of a tertiary amine base.^[19] In 2019, Kays and coworkers reported iron(II)-catalysed hydroamination of isocyanates in which the reaction between aryl/alkyl secondary amines with aryl/alkyl isocyanates afforded biuret products (Scheme 1, bottom, left).^[20] Recent studies from Wang and coworkers revealed that (un)symmetrical biuret derivatives can be synthesised from the reaction between various aryl/alkyl isocyanates and secondary amines without the use of a catalyst/solvent.^[21] Relating to this work, in 2019 Goicoechea and co-workers investigated 1,2-carboboration of the isocyanate C=O bond employing stoichiometric amounts of isocyanates and electrophilic tris(pentafluorophenyl)borane [B-(C₆F₅)₃] to afford six-membered heterocycles.^[22]

However, reactivities of catalytic Lewis acidic boranes towards isocyanates remain unexplored. In 2019, Ward and coworkers demonstrated a synthetic methodology to afford cyclic trimers from isocyanates and di-isocyanates using catalytic amounts of Lewis acidic Al-complexes in good to excellent yields (17 examples, yields up to 98%) (Scheme 1, top left).^[23] In this study, we were interested in the catalytic applications of boranes for the formation of mono/di-carboxamidation products and oxazolone scaffolds (Scheme 1, right).

We began this study with the catalytic reaction of $B(C_6F_5)_3$ (10 mol%) with phenyl isocyanate in 1,2-dichloroethane (1,2- $C_2H_4Cl_2$) at room temperature (23 °C). After 24 h the reaction mixture was quenched with saturated NH₄Cl (aq.) solution. Slow evaporation of the resulting reaction mixture from dichloro-





Scheme 1. (A) Cyclotrimerisation and hydroamination of amines using aryl/alkyl isocyanates; (B) Borane catalysed decarbonylation and intramolecular cyclisation of aryl/alkyl isocyanates.

methane (CH₂Cl₂) led to the formation of colourless crystals whose molecular structure was determined from single crystal X-ray diffraction to be a symmetrical biuret derivative N,N',N''triphenylbiuret (18) (See Supporting Information, Figure S40).^[24] The product resulted from the trimerisation of the isocyanate with loss of CO, an analogous structure (20) was obtained when employing *p*-Cl phenyl isocyanate as depicted in Figure 1 (left). We then turned our attention to establish a general method to prepare such biuret compounds using catalytic amounts of a borane catalyst. To establish the optimal reaction conditions to afford the biuret product 18, phenyl isocyanate was treated with 5, 10, and 20 mol% of $B(C_6F_5)_3$ at both 23 °C and 70 °C in 1,2-C2H4Cl2. Unfortunately, 18 was obtained only in poor yields in all cases (15–22%). The more Lewis acidic $BCI_3^{[25]}$ was also tested, however, 20 mol% catalytic loading in 1,2-C2H4Cl2 at 70 °C transformed phenyl isocyanate to 18 in just 20% isolated yield. Interestingly, the 1:1 stoichiometric reaction led to the formation of the six-membered borane adduct 20a in 56% yield (Figure 1, right).^[26]

The formation of **18** from phenyl isocyanate using catalytic amounts of borane raised questions on the loss of one CO unit from phenyl isocyanate to afford the corresponding biuret, and also on the source of protons to account for the N–H groups in the product. Control experiments were performed to inves-

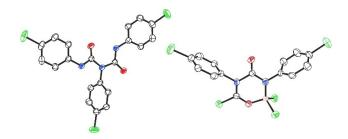


Figure 1. Crystal structures of **20** (left) and **20a** (right). Thermal ellipsoids shown at 50%. H atoms omitted for clarity. Carbon: black; Oxygen: red; Nitrogen: blue; Chlorine: green; Boron: pink.

Chem. Eur. J. 2022, e202201422 (2 of 7)

tigate the source of protons. Phenyl isocyanate was treated with 20 mol% BCl₃ in 1,2-C₂H₄Cl₂ at 70 °C. After 20 h, the reaction was quenched with 2 mL H₂O and the biuret product **18** was isolated in 35% yield. Furthermore, if stoichiometric amounts of H₂O were deliberately introduced to the 1,2-C₂H₄Cl₂ solvent, the yield of **18** was increased to 71%. Therefore, it can be unequivocally concluded that the source of protons in the products is due to trace water present in the reaction.

Although BCl₃ is prone to hydrolysis to afford H₃BO₃, we analysed the reaction using 20 mol % H₃BO₃ as a catalyst and the decarbonylation of phenyl isocyanate was not observed. This suggests that, under the reaction conditions, stoichiometric water does not react with BCl₃ to form boric acid, rather a H₂O \rightarrow BCl₃ (5) adduct forms, which most likely acts as a Brønsted acid catalyst for this reaction.

These results motivated us to establish the most plausible reaction pathway for the biuret synthesis. We undertook DFT calculations at the SMD/M06-2X-D3/def2-TZVP//SMD/M06-2X/6-31G(d) level of theory in CH₂Cl₂ to unveil the reaction mechanism. As shown in Figure 2a, the activation of phenyl isocyanate using a Lewis acidic borane can take place through two different modes: direct activation (path A); or Lewis acid assisted Brønsted acid activation (LBA, path B). In path A, BCl₃ binds to phenyl isocyanate 2 and significantly increases the electrophilicity of the carbonyl carbon, thereby facilitating the nucleophilic attack of another phenyl isocyanate/water molecule to afford the desired biuret product. Either the oxygen or nitrogen functionality of phenyl isocyanate can coordinate to BCl₃ to afford intermediates 4 and 3 which are 5.6 and 2.1 kcal/ mol higher in energy than the reference structure 1, respectively (Figure 2a). Our calculations indicate that H_2O acts as a better nucleophile than phenyl isocyanate in attacking the activated isocyanate, a statement supported by the fact that the transition structures associated with the nucleophilic attack of water via TSⁱⁱ₃/TSⁱⁱ₄ are positioned lower in energy than those associated with the nucleophilic attack of a free isocyanate via TS_{3}^{i}/TS_{4}^{i} . We also found that the energy barrier for attack by the nucleophile to 3 (N coordination) is lower than that to 4 (O



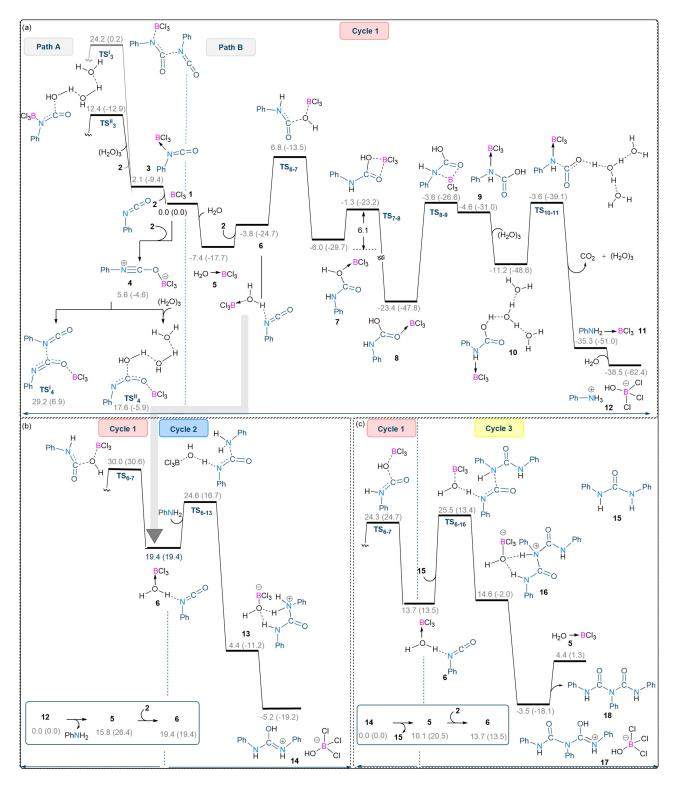


Figure 2. DFT computed reaction pathways calculated using SMD/M06-2X-D3/def2-TZVP//SMD/M06-2X/6-31G(d) level of theory in dichloroethane for the formation of decarbonylative trimerisation of phenyl isocyanate using BCI_3 as a catalyst. (a) Comparison between the energy profiles for Lewis acid catalysis (path A) and LBA catalysis (path B) for formation of aniline (cycle 1). (b) Comparison between the energy profiles for cycles 1 and 2. Since intermediate **12** is the most stable species formed in cycle 1, it was chosen as the reference structure for this comparison. (c) Comparison between the energy profiles for cycles 1 and 3. Since intermediate **14** is the most stable species formed in cycle 2, it was chosen as the reference structure for this comparison. Free energies (potential energies) are given in kcal/mol.

coordination); for example, the nucleophilic attack of water via TS_{3}^{ii} is 5.2 kcal/mol lower in energy than that via TS_{4}^{ii} . Thus,

better activation of the isocyanate occurs when BCl_3 coordinates to the nitrogen atom. In the LBA mode (path B), a water



molecule coordinates to BCI_3 generating $H_2O \rightarrow BCI_3$ (5) which can act as a Brønsted acid. Once 5 is formed, it can activate the phenyl isocyanate through the formation of intermediate 6 in which the $H_2O \rightarrow BCI_3$ adduct interacts with the nitrogen atom of the isocyanate. Following that, the in situ generated anion [BCl₃(OH)]⁻ acts as the nucleophile, attacking the carbonyl carbon of the activated isocyanate via transition structure TS₆₋₇, forming intermediate 7. Our calculations show that path B (LBA mechanism) is favoured over path A (direct activation), as evidenced by TS₆₋₇ having lower energy than all transition states in path A. As a result, the rest of our DFT investigations will concentrate exclusively on the details of the LBA mechanism. As shown in Figure 2a, once intermediate 7 has formed it is then isomerised to the more stable intermediate 8, after overcoming an overall activation barrier of 6.1 kcal/mol. The isomerisation of 8 to the less stable species 9 via BCl₃ migration from the oxygen to the nitrogen atom sets the stage for CO₂ liberation. We found that water can mediate CO₂ liberation via a deprotonation process involving transition structure TS₁₀₋₁₁, directly leading to the formation of an aniline coordinated to BCl₃ (species 11). The reaction between 11 and water rapidly leads to salt 12. This subsequently dissociates to produce aniline and regenerate 5, thus completing catalytic cycle 1. It follows from the above discussion that cycle 1 generates aniline and releases the active catalyst $H_2O \rightarrow BCl_3$ (5) from 12 in an endergonic process with $\Delta G = 15.8$ kcal/mol.

The synthesis of aniline from phenyl isocyanate using catalytic amounts of Lewis acids was patented in 1991.^[27] We also generated aniline from phenyl isocyanate with stoichiometric BCl₃ and water experimentally in 1,2-CH₂Cl₂ at 70 °C for 18 h. A basic work-up of the reaction mixture with 1 M NaOH led to the formation of aniline, as evidenced by the crude ¹H NMR spectrum (see Supporting Information, Figure S39).

Once aniline has formed catalytic cycle 2 can now occur. As before, active catalyst 5 can react with an isocyanate to form 6, which is a junction for the two cycles either (i) attack by water to give another molecule of aniline (cycle 1), or (ii) attack by aniline to yield urea product 15 (cycle 2) (Figure 2). Our calculations explicitly predict that catalytic cycle 2 occurs more rapidly than catalytic cycle 1, as demonstrated by the fact that TS_{6-13} has lower energy than TS_{6-7} . As shown in Figure 2b, the aniline generated in cycle 1 reacts with 6 to afford species 13 after crossing transition structure TS_{6-13} . A proton shift from nitrogen to oxygen in 13 produces the stable ion pair 14. Dissociation of 14 to the urea product 15 and regeneration of the active catalyst 5 is an endergonic process with $\Delta G = 10.1$ kcal/mol (Figure 2c, insert).

Following the generation of the urea product in cycle 2, the active catalyst again reacts with another isocyanate to produce intermediate 6. Once formed, cycle 1 and 2 can now compete with cycle 3. In cycle 3, urea 15 acts as the nucleophile and produces the final biuret product 18. Since 15 is a weaker nucleophile than aniline, cycle 3 is calculated to proceed at a rate comparable to cycle 1, as evidenced by the close energies of TS_{6-7} and TS_{6-16} (Figure 2). This result explains why the formation of the biuret product is highly dependent on the identity of the isocyanate used (see below); the urea products

with a weaker nucleophilic property do not form a biuret. However, in the case shown in Figure 2c, TS_{6-16} is expected to have lower energy than TS_{6-7} . This inconsistency can be explained by an error in the overestimation of the entropy effect for TS_{6-16} , which involves two molecules 6 and 15 to produce this transition structure. It is well established that all two-to-one transformations suffer from such a calculation error.^[28] This type of error does not exist for TS_{6-7} because it is formed via a one-to-one transformation. The proposed mechanism of the three concurrent catalytic cycles is shown in Figure 3.

We have also investigated the thermodynamic aspects of the formation of aniline, urea 15, and biuret 18, and found that all are thermodynamically favourable (Figure 3, inserts). This suggests that the involvement of an appropriate catalyst such as BCl₃ can make the formation of these products kinetically feasible. In the absence of the BCl₃ catalyst, with or without stoichiometric water, the formation of 18 was not detected in any significant amounts. Although the activation barrier for the transformation 5+2->7 is only 14.2 kcal/mol for the first turnover (Figure 2a), it increases for the subsequent turnovers. This is because product 18 is more strongly bound to the proton than the anion [BCl₃(OH)]⁻ (Figure 2c). This causes the regeneration of the active catalyst [BCl₃(OH₂)] from 17 to be endergonic by about 7.9 kcal/mol (Figure 2c), raising the overall activation barrier to 14.2+7.9=22.1 kcal/mol for the subsequent turnovers. This suggests that the formation of product 18 could act as a type of inhibitor.

Finally, we turned our attention to the scope for the formation of the biuret/urea derivatives from corresponding aryl/alkyl isocyanates. BCl₃ (20 mol%) and a 1:1 stoichiometric amount of aryl/alkyl isocyanate and water were reacted in 1,2-C₂H₄Cl₂ at 70 °C for 18–24 h to afford the corresponding biuret/ urea derivatives in good yields (up to 76%). Various aryl isocyanates bearing electron withdrawing/ π -releasing (F, Cl and Br), electron neutral (H), and electron donating (Me/OMe) at the para/meta positions of the aryl ring were employed for the decarbonylation reaction and corresponding biuret products (18-24) were obtained in good yields (Scheme 2, 40-73%). However, aryl isocyanates bearing a strongly electron withdrawing groups (para/meta-CF₃), as well as cyclohexyl isocyanate, afforded the corresponding urea derivatives (25, 26 and 28; yields 30-76%) rather than the biuret products. This was confirmed by NMR spectroscopy and single crystal X-ray diffraction.

Prolonging the reaction time failed to afford the biuret products. The presence of a strong electron-withdrawing group on the aryl ring reduces the nucleophilicity of the nitrogen atom of the urea intermediate, therefore, further reaction of **25**/**26** with another equivalent of isocyanate in cycle 3 fails to afford the biuret product. When *o*-tolyl isocyanate was employed, urea **27** was formed as the major product in 30% yield, and the corresponding biuret (**27a**) was formed as a minor component in 10% yield. Presumably, this is due to steric congestion caused by the *ortho* substitution on the aryl ring.

Attempted synthesis of unsymmetrical urea/biuret derivatives by employing two different functionalised aryl isocyanates



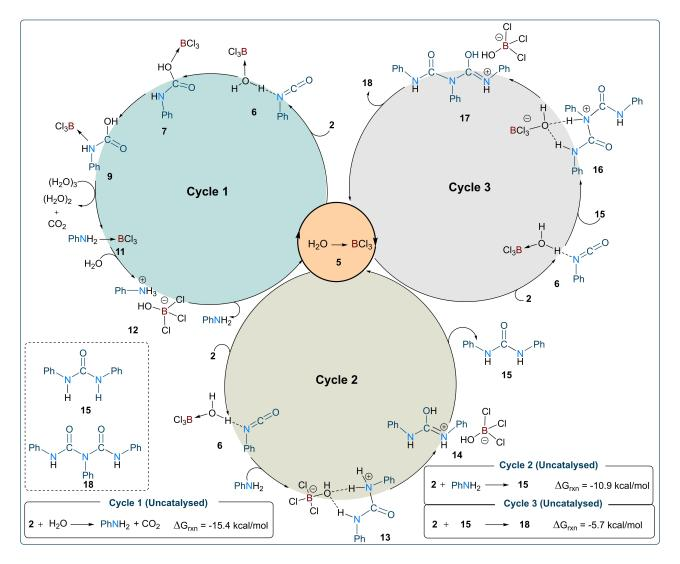


Figure 3. DFT-based proposed reaction mechanism for the formation of biuret products from phenyl isocyanate using catalytic BCl₃.

unfortunately failed to afford the desired unsymmetrical urea compounds, instead complicated reaction mixtures were obtained.

An unexpected result was observed when 2-methoxyphenyl isocyanate was used for the reaction. Indeed, 2-methoxyphenyl isocyanate failed to afford the urea or biuret product. Vapour diffusion of the new product using CH₂Cl₂/pentane afforded a crystal suitable for X-Ray diffraction which showed the formation of a benzoxazolone product 29 (Figure 4, left; Scheme 3, top). The stoichiometric reaction between 2-methoxyphenyl isocyanate and BCl₃ in dry CH₂Cl₂ at room temperature (23 °C) after 22 h afforded copious precipitate. Recrystallisation of the white precipitate from CH₂Cl₂ produced colourless crystals which revealed the formation of a benzoxazoloneborane macro cycle 30a (61% yield) composed of three units of 2(3H)-benzoxazolone and three boron dichlorides (Figure 4, right). Hydrolysis of 30a leads to the clean formation of 2(3H)benzoxazolone 30 in 71% yield. 2(3H)-benzoxazolone scaffolds are medicinally relevant molecules having wide therapeutic

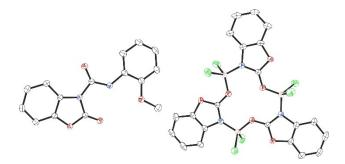
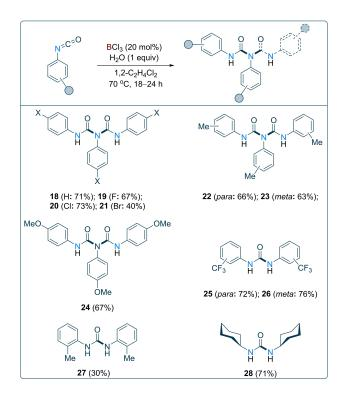
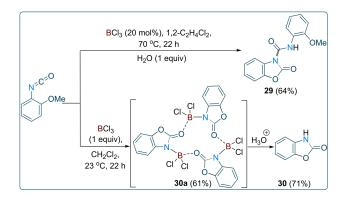


Figure 4. Crystal structure of 29 (left) and 30a (right). Thermal ellipsoids shown at 50%. H atoms omitted for clarity. Carbon: black; Oxygen: red; Nitrogen: blue; Chlorine: green; Boron: pink.

applications as analgesic, anti-inflammatory, anti-psychotic and neuroprotective compounds.^[29] Therefore, a facile metal-free synthesis to make such scaffold would be highly interesting.^[30,31]



Scheme 2. Decarbonylation of aryl/alkyl isocyanates using catalytic 20 mol % BCl₃. Reactions were carried out in 0.1 mmol scale. Reported yields are isolated.



Scheme 3. Intramolecular cyclisation of 2-methoxyphenyl isocyanate using 20 mol % (top) and stoichiometric amounts of BCl₃ (bottom).

In conclusion, a mild reaction protocol has been described towards decarbonylation of aryl/alkyl isocyanates employing catalytic amounts of BCl₃ to form urea/biuret products. Detailed DFT studies were carried out to interpret the reaction mechanism which revealed that the active catalyst is the H₂O \rightarrow BCl₃ adduct which is a Brønsted acid. Three competitive catalytic cycles have been proposed to account for the formation of the products.

Further investigation also revealed that 2(3H)-benzoxazolone scaffolds can be synthesised in good yields when using 2methoxyphenyl isocyanate as starting material. Exploration of reactivities of other similar compounds including thiocyanates, ketenes, and allenes is currently in progress. A.D., M.G.G., E.R., and R.L.M. would like to acknowledge the Leverhulme Trust for funding (RPG-2020-016). R.L.M. would like to acknowledge Universities Wales and the EPSRC (EP/R026912/1) for funding. J.M.R. would like to thank NSERC for funding through operating grant 2020-04627. A.A. thank the Australian Research Council (ARC) for project funding (DP180100904) and the Australian National Computational Infrastructure and the University of Tasmania for the generous allocation of computing time.

Conflict of Interest

The authors declare no conflict of interest.

Data Availability Statement

Deposition numbers 2125084 (18), 2128581 (20), 2160532 (20a), 2128580 (22), 2128579 (25), 2157033 (29), 2157032 (30a) contain the supplementary crystallographic data for this paper. These data are provided free of charge from the Cambridge Crystallographic Data Centre. Information about the data that underpins the results presented in this article can be found in the Cardiff University data catalogue at http://doi.org/10.17035/ d.2022.0177867934.

Keywords: biuret · boranes · DFT · isocyanate · urea

- For selected reviews see a) D. W. Stephan, Org. Biomol. Chem. 2021, 19, 7736–7736; b) R. L. Melen, Science 2019, 363, 479–484; c) G. Bertrand, Chem. Rev. 2010, 110, 3851–2902; also see d) P. P. Power, Nature 2010, 463, 7278, 171–177; e) K. Tomooka, M. Ito, S. Matsubara, A. Inoue, K. Oshima, J. R. Hwu, K.-Y. King, A. Yanagisawa, S. Saito, M. Yamaguchi, S. Araki, T. Hirashita, S. Uemura, K. Miura, A. Hosomi, T. Akiyama, A. Orita, J. Otera, T. Kano, S. Saito, Y. Matano, A. Ogawa, Main Gr. Met. Org. Synth., (Eds.: H. Yamamoto, K. Oshima), VCH, 2004, i–xx.
- [2] D. H. A. Boom, A. R. Jupp, M. Nieger, A. W. Ehlers, J. C. Slootweg, Chem. A Eur. J. 2019, 25, 13299–13308.
- [3] Y.-C. Chan, Y. Bai, W.-C. Chen, H.-Y. Chen, C.-Y. Li, Y.-Y. Wu, M.-C. Tseng, G. P. A. Yap, L. Zhao, H.-Y. Chen, T.-G. Ong, *Angew. Chem. Int. Ed.* 2021, 60, 19949–19956.
- [4] a) R. D. Dewhurst, M.-A. Légaré, H. Braunschweig, Commun.Chem. 2020, 3, 8–11; b) Y. Wang, C.-G. Liu, Phys. Chem. Chem. Phys. 2020, 22, 28423–28433; c) M.-A. Légaré, M. A. Courtemache, É. Rochette, F.-G. Fontaine, Science 2015, 349, 513–516; d) E. M. Leitao, T. Jurca, I. Manners, Nat. Chem. 2013, 5, 817–829; also see: e) S. Harder, Early Main Group Metal Catalysis: Concepts and Reactions, (Ed.: S. Harder), VCH, 2020, i–xiv.
- [5] For selected reviews see: a) A. Dasgupta, E. Richards, R. L. Melen, ACS Catal. 2022, 12, 442–452; b) A. Dasgupta, E. Richards, R. L. Melen, Angew. Chem. Int. Ed. 2021, 60, 53–65; Angew. Chem. 2021, 133, 53–65; also see c) A. Dasgupta, S. Pahar, L. Gierlichs, R. Babaahmadi, B. F. Yates, A. Ariafard, R. L. Melen, Adv. Synth. Catal. 2022, 364, 773–780; d) A. Dasgupta, R. Babaahmadi, S. Pahar, L. Gierlichs, K. Stefkova, B. F. Yates, A. Ariafard, R. L. Melen, Angew. Chem. Int. Ed. 2021, 60, 24395–24399.
- [6] For selected reviews see: a) J. L. Carden, A. Dasgupta, R. L. Melen, Chem. Soc. Rev. 2020, 49, 1706–1725; b) I. B. Sivaev, V. I. Bregadze, Coord. Chem. Rev. 2014, 270–271, 75–88.
- [7] a) C. Bergquist, B. M. Bridgewater, C. J. Harlan, J. R. Norton, R. A. Friesner,
 G. Parkin, J. Am. Chem. Soc. 2000, 122, 10581–10590; b) V. Fasano, M. J.
 Ingleson, Chem. Eur. J. 2017, 23, 2217–2224.





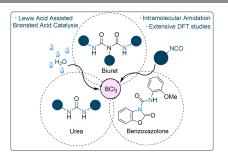
- [8] H. Yang, D. Huang, K.-H. Wang, C. Xu, T. Niu, Y. Hu, *Tetrahedron* 2013, 69, 2588–2593.
- [9] M. Zieglowski, S. Trosien, J. Rohrer, S. Mehlhase, S. Weber, K. Bartels, G. Siegert, T. Trellenkamp, K. Albe, M. Biesalski, Front. Chem. 2019, 7, 562.
- [10] D. Livadiotou, D. Hatzimimikou, D. Tsitsi, V. Tsiaras, E. Samatidou, C. G. Neochoritis, *Tetrahedron Lett.* 2016, *57*, 5453–5456.
- [11] N. S. Habib, A. Rieker, Z. Naturforsch. B. J. Chem. Sci. 1984, 39, 1593– 1597.
- [12] a) K. Bano, S. Anga, A. Jain, H. P. Nayek, T. K. Panda, *New J. Chem.* 2020, 44, 9419–9428; b) J. Bhattacharjee, S. Das, R. K. Kottalanka, T. K. Panda, *Dalton Trans.* 2016, 45, 17824–17832; c) A. Hernán-Gómez, T. D. Bradley, A. R. Kennedy, Z. Livingstone, S. D. Robertson, E. Hevia, *Chem. Commun.* 2013, 49, 8659–8661.
- [13] M. Xu, A. R. Jupp, D. W. Stephan, Angew. Chem. Int. Ed. 2017, 56, 14277– 14281; Angew. Chem. 2017, 129, 14465–14469.
- [14] K. P. Rakesh, A. B. Ramesha, C. S. Shantharam, K. Mantelingu, N. Mallesha, RSC Adv. 2016, 6, 108315–108318.
- [15] For selected reviews see: a) A. K. Ghosh, M. Brindisi, J. Med. Chem. 2020, 63, 2751–2788; b) C. Brullo, F. Rapetti, O. Bruno, Mol. 2020, 25, 3457; c) S. J. Connon, Chem. Eur. J. 2006, 12, 5418–5427; also see d) A. Dhananjay Jagtap, N. Bharatrao Kondekar, A. A. Sadani, J.-W. Chern, Curr. Med. Chem. 2017, 24, 622–651; e) J. Feng, T. Li, S. Liang, C. Zhang, X. Tan, N. Ding, X. Wang, X. Liu, C. Hu, Med. Chem. Res. 2020, 29, 1413– 1423; f) P. Sikka, Med. Chem. 2015, 5, 479–483.
- [16] For selected applications see: a) Z. Zhang, K. Guo, Y. Bai, J. Dong, Z. Gao, Y. Yuan, Y. Wang, L. Liu, T. Yue, J. Agric. Food Chem. 2015, 63, 3059– 3066; for selected reviews see: b) M. I. Bruce, J. A. Zwar, N. P. Kefford, *Life Sci.* 1965, 4, 461–466; c) A. Ricci, C. Bertoletti, *Plant Biol.* 2009, 11, 262–272.
- [17] a) J. S. Santana, E. S. Cardoso, E. R. Triboni, M. J. Politi, *Polymer* 2021, *13* (24), 4393; b) Froidevaux, C. Negrell, S. Caillol, J.-P. Pascault, B. Boutevin, *Chem. Rev.* 2016, *116*, 14181–14224; c) V. Amendola, L. Fabbrizzi, L. Mosca, *Chem. Soc. Rev.* 2010, *39*, 3889–3915.
- [18] S. Perveen, S. M. Abdul Hai, R. A. Khan, K. M. Khan, N. Afza, T. B. Sarfaraz, Synth. Commun. 2005, 35, 1663–1674.

- [19] N. Busschaert, I. L. Kirby, S. Young, S. J. Coles, P. N. Horton, M. E. Light, P. A. Gale, Angew. Chem. Int. Ed. 2012, 51, 4426–4430; Angew. Chem. 2012, 124, 4502–4506.
- [20] A. J. South, A. M. Geer, L. J. Taylor, H. R. Sharpe, W. Lewis, A. J. Blake, D. L. Kays, *Organometallics* **2019**, *38*, 4115–4120.
- [21] X. Zhu, M. Xu, J. Sun, D. Guo, Y. Zhang, S. Zhou, S. Wang, Eur. J. Org. Chem. 2021, 2021, 5213–5218.
- [22] M. Mehta, J. M. Goicoechea, Chem. Commun. 2019, 55, 6918-6921.
- [23] M. A. Bahili, E. C. Stokes, R. C. Amesbury, D. M. C. Ould, B. Christo, R. J. Horne, B. M. Kariuki, J. A. Stewart, R. L. Taylor, P. A. Williams, M. D. Jones, K. D. M. Harris, B. D. Ward, *Chem. Commun.* **2019**, *55*, 7679–7682.
- [24] R. Martínez, H. A. Jiménez-Vázquez, F. Delgado, J. Tamariz, *Tetrahedron* 2003, 59, 481–492.
- [25] J. R. Gaffen, J. N. Bentley, L. C. Torres, C. Chu, T. Baumgartner, C. B. Caputo, Chem 2019, 5, 1567–1583.
- [26] a) "Boron Trichloride N. Miyaura, Encycl. Reagents Org. Synth. 2001, DOI https://doi.org/10.1002/047084289X.rb245; b) E. Fahr, Justus Liebigs Ann. Chem. 1969, 721, 14–18.
- [27] F. A. Davis, W. E. Starner, (Drexel University), US5041670A, 1991.
- [28] M. Mammen, E. I. Shakhnovich, J. M. Deutch, G. M. Whitesides, J. Org. Chem. 1998, 63, 3821–3830.
- [29] a) S. Caputo, S. Di Martino, V. Cilibrasi, P. Tardia, M. Mazzonna, D. Russo, I. Penna, M. Summa, S. M. Bertozzi, N. Realini, N. Margaroli, M. Migliore, G. Ottonello, M. Liu, P. Lansbury, A. Armirotti, R. Bertorelli, S. S. Ray, R. Skerlj, R. Scarpelli, *J. Med. Chem.* **2020**, *63*, 15821–15851; b) J. Poupaert, P. Caratob, E. Colacinoa, Curr. Med. Chem. **2005**, *12*, 877–885.
- [30] B. Singaram, *Heteroat. Chem.* **1992**, *3*, 245–249.
- [31] P. Yingcharoen, W. Natongchai, A. Poater, V. D'Elia, Catal. Sci. Technol. 2020, 10, 5544–5558.

Manuscript received: May 8, 2022 Accepted manuscript online: May 13, 2022 Version of record online:

RESEARCH ARTICLE

An efficient and mild reaction protocol for the decarbonylation of isocyanates using catalytic amounts of Lewis acidic boranes is described. The electronic nature and the position of the substituents (*ortho/meta/para*) bound to isocyanate controls the chain length and composition of the products.



Dr. A. Dasgupta, Y. van Ingen, M. G. Guerzoni, Dr. K. Farshadfar, Prof. J. M. Rawson, Dr. E. Richards*, Prof. A. Ariafard*, Prof. R. L. Melen*

1 – 8

Lewis Acid Assisted Brønsted Acid Catalysed Decarbonylation of Isocyanates: A Combined DFT and Experimental Study