

# Measuring properties of primordial black hole mergers at cosmological distances: effect of higher order modes in gravitational waves

Ken K. Y. Ng,<sup>1,2,3,\*</sup> Boris Goncharov,<sup>4,5</sup> Shiqi Chen,<sup>2,3</sup> Ssohrab Borhanian,<sup>6,7</sup> Ulyana Dupletsa,<sup>4,5</sup> Gabriele Franciolini,<sup>8,9</sup> Marica Branchesi,<sup>4,5</sup> Jan Harms,<sup>4,5</sup> Michele Maggiore,<sup>10,11</sup> Antonio Riotto,<sup>10,11</sup> B. S. Sathyaprakash,<sup>6,12,13</sup> and Salvatore Vitale<sup>2,3</sup>

<sup>1</sup>*William H. Miller III Department of Physics and Astronomy,  
Johns Hopkins University, Baltimore, Maryland 21218, USA*

<sup>2</sup>*LIGO, Massachusetts Institute of Technology, Cambridge, Massachusetts 02139, USA*

<sup>3</sup>*Kavli Institute for Astrophysics and Space Research,  
Massachusetts Institute of Technology, Cambridge, Massachusetts 02139, USA*

<sup>4</sup>*Gran Sasso Science Institute (GSSI), I-67100 L'Aquila, Italy*

<sup>5</sup>*INFN, Laboratori Nazionali del Gran Sasso, I-67100 Assergi, Italy*

<sup>6</sup>*Institute for Gravitation and the Cosmos, Department of Physics,  
Pennsylvania State University, University Park, PA, 16802, USA*

<sup>7</sup>*Theoretisch-Physikalisches Institut, Friedrich-Schiller-Universität Jena, 07743, Jena, Germany*

<sup>8</sup>*Dipartimento di Fisica, Sapienza Università di Roma, Piazzale Aldo Moro 5, 00185, Roma, Italy*

<sup>9</sup>*INFN, Sezione di Roma, Piazzale Aldo Moro 2, 00185, Roma, Italy*

<sup>10</sup>*Département de Physique Théorique, Université de Genève,  
24 quai E. Ansermet, CH-1211 Geneva, Switzerland*

<sup>11</sup>*Gravitational Wave Science Center (GWSC), Université de Genève, CH-1211 Geneva, Switzerland*

<sup>12</sup>*Department of Astronomy & Astrophysics, Pennsylvania State University, University Park, PA, 16802, USA*

<sup>13</sup>*School of Physics and Astronomy, Cardiff University, Cardiff, UK, CF24 3AA*

(Dated: October 10, 2022)

Primordial black holes (PBHs) may form from the collapse of matter overdensities shortly after the Big Bang. One may identify their existence by observing gravitational wave (GW) emissions from merging PBH binaries at high redshifts  $z \gtrsim 30$ , where astrophysical binary black holes (BBHs) are unlikely to merge. The next-generation ground-based GW detectors, Cosmic Explorer and Einstein Telescope, will be able to observe BBHs with total masses of  $\mathcal{O}(10 - 100) M_\odot$  at such redshifts. This paper serves as a companion paper of Ref. [1], focusing on the effect of higher-order modes (HoMs) in the waveform modeling, which may be detectable for these high redshift BBHs, on the estimation of source parameters. We perform Bayesian parameter estimation to obtain the measurement uncertainties with and without HoM modeling in the waveform for sources with different total masses, mass ratios, orbital inclinations and redshifts observed by a network of next-generation GW detectors. We show that including HoMs in the waveform model reduces the uncertainties of redshifts and masses by up to a factor of two, depending on the exact source parameters. We then discuss the implications for identifying PBHs with the improved single-event measurements, and expand the investigation of the model dependence of the relative abundance between the BBH mergers originating from the first stars and the primordial BBH mergers as shown in Ref. [1].

## I. INTRODUCTION

An interesting possibility is that a fraction of the merger events detected by the LIGO-Virgo-KAGRA (LVK) Collaboration may be due to primordial BHs (PBHs) [2–5] formed from the collapse of sizable overdensities in the radiation-dominated early universe [6–9]. In this scenario, PBHs are not clustered at formation [10–15], they are born spinless [16, 17] and may assemble in binaries via gravitational decoupling from the Hubble flow before the matter-radiation equality [18, 19] (see [20–24] for reviews). After their formation, PBH binaries may be affected by a phase of baryonic mass accretion at redshifts smaller than  $z \sim 30$ , which would modify the PBH masses, spins and merger rate [25, 26].

Analysing the population properties of masses, spins, and redshifts of binary black holes (BBHs) in the LVK’s second catalog [27], several studies constrained the potential contribution from PBH binaries to current data [26, 28–35]. However, these analyses require precise knowledge of the astrophysical BBH “foreground” in order to verify if there is a PBH subpopulation within the BBHs observed at low redshifts [33, 36]. Such analyses are limited by the horizon of current GW detectors,  $z \lesssim 3$  at their design sensitivity [37], and are subject to significant uncertainties on the mechanisms of BBH formation in different astrophysical environments, such as galactic fields [38–48], dense star clusters [49–56], active galactic nuclei [57–65], or from the collapse of Population III (Pop III) stars [66–69].

Instead, searching for PBHs at high redshifts where astrophysical BHs have not merged yet may mitigate most of the issues caused by the astrophysical foreground. The PBH merger rate increases with redshift [70], while the

\* [kng15@jhu.edu](mailto:kng15@jhu.edu)

astrophysical contribution decreases at  $z \lesssim 30$  [69, 71, 72]. The proposed next-generation detectors, such as the Cosmic Explorer (CE) [73–75] and the Einstein Telescope (ET) [76, 77], whose horizons are up to  $z \sim 100$  for stellar-mass BBHs [37, 78], may provide a unique opportunity to test and shed light on the primordial origin of BH mergers at high redshifts. A key question is therefore to understand the uncertainties related to the measurements of the source parameters, such as the redshift, masses and spins.

In Ref. [1], we established the possibility of identifying the PBH mergers with masses of 20 and 40  $M_\odot$  at  $z \geq 40$  using single-event redshift measurements. We also discussed how the prior knowledge of relative abundance between Pop III and PBH mergers affects the statistical significance, assuming that there is a critical redshift,  $z_{\text{crit}} = 30$ , above which no astrophysical BBHs are expected to merge. The results were based on full Bayesian parameter estimation with a waveform model, IMRPhenomXPHM, which includes the effects of spin precession and higher-order modes (HoMs) [79–81]. In this paper, we show the importance of HoMs to the parameter estimation of the high redshift BBHs at  $z \geq 10$  in the context of PBH detections. We compare the Bayesian posteriors of the relevant parameters obtained by IMRPhenomXPHM and the similar waveform family without HoMs, IMRPhenomPv2 [82–84] to systematically study the improvement on measurements due to the HoM modeling in the waveform.

We first recap the details of our simulations and the settings of the parameter estimation in Sec. II. Then, we show whether and how IMRPhenomXPHM performs better when measuring redshift (Sec. III), as well as masses and spins (Sec. IV), for BBHs with different sets of the source-frame total mass, mass ratio, orbital inclination, and redshift. Finally, in Sec. V, we re-examine the estimation of the probability that a single source originated from PBHs using redshift measurements under different choices of  $z_{\text{crit}}$ , and discuss the possible implications of the mass and spin measurements for PBH detections.

## II. SIMULATION DETAILS

As in Ref. [1], we simulate BBHs at five different redshifts,  $\hat{z} = 10, 20, 30, 40$  and  $50$ . The hat symbol denotes the true value of a parameter here and throughout the paper. To encompass the detectable mass range, we choose the total masses in the source frame to be  $M_{\text{tot}} = 5, 10, 20, 40$ , and  $80 M_\odot$ , with mass ratios  $\hat{q} = 1, 2, 3, 4$  and  $5$ . Here, we define  $q \equiv m_1/m_2$  for  $m_1 > m_2$ , where  $m_1$  and  $m_2$  are the primary and secondary mass, respectively. For each mass pair, we further choose four orbital inclination angles,  $\hat{i} = 0$  (face-on),  $\pi/6, \pi/3$ , and  $\pi/2$  (edge-on). All simulated BBHs are non-spinning, as we expect that PBHs are born with negligible spins [16, 17, 85] and may be spun-up by accreting materials at later times [25, 26, 85, 86]. However, we do *not* assume zero spins when performing

parameter estimation of the source parameters and instead allow for generic spin-precession. For each of these 500 sources, the sky location and polarization angle are chosen to maximize the signal-to-noise ratio (SNR) for each source. The reference orbital phase and GPS time are fixed at 0 and 1577491218, respectively. The baseline detector network is a 40-km CE in the United States, 20-km CE in Australia, and ET in Europe. We only analyze simulated sources whose network SNRs are larger than 12. We use Planck 2018 Cosmology when calculating the luminosity distance  $d_L$  at a given redshift [87].

We employ a nested sampling algorithm [88, 89] packaged in BILBY [90] to obtain posterior probability densities. As we are only interested in the uncertainty caused by the loudness of the signal, we use a zero-noise realization [91] for the Bayesian inference and mitigate the offsets potentially caused by Gaussian fluctuations [92]. To ensure our results are free from the systematics due to the difference in the two waveform families, we use the same waveform family for both simulating the waveforms and calculating the likelihood. That is, we use the IMRPhenomXPHM (IMRPhenomPv2) waveform *template* to analyze the IMRPhenomXPHM (IMRPhenomPv2) simulated waveforms<sup>1</sup>. The low-frequency cut off in the likelihood calculations is 5 Hz for all sources.

As in Ref. [1], we first sample the parameter space with uniform priors on the detector-frame total mass,  $M_{\text{tot}}^D = M_{\text{tot}}(1+z)$ , between  $[0.5, 1.5]M_{\text{tot}}^D$ , and  $q$  between  $[1, 10]$ . The prior on redshift is uniform in the comoving rate density,  $\propto \frac{dV_c}{dz} \frac{1}{1+z}$ , between  $[z(\hat{d}_L/10), z(5\hat{d}_L)]$ . In Sec. V, we will revisit the physically motivated prior on redshift. We use uniform priors for other parameters: the sky position, the polarization angle, the orbital inclination, the spin orientations, the spin magnitudes, the arrival time and the phase of the signal at the time of arrival.

Then, we reweigh the posteriors into uniform prior on the source-frame primary mass,  $m_1$ , and the inverse mass ratio  $1/q$  (which is between  $[0.1, 1]$ ). Strictly speaking, the marginalized one-dimensional priors on  $m_1$  and  $1/q$  are not exactly uniform after the reweighing because the boundary of the square domain of  $(M_{\text{tot}}^D, q)$  transforms into a different shape according to the Jacobian. For example, the marginalized prior on the redshift and that on the inverse mass ratio have additional factors of  $1/(1+z)$  and  $q/(q+1)$ , respectively, upon the coordinate transformation. However, we find that such boundary effect has negligible effect on the posteriors. As we will discuss below, the degeneracy among different parameters and the scaling in  $p_0(z)$  is more significant.

<sup>1</sup> See Ref. [93] for the analysis of waveform systematics for the next-generation GW detectors.

### III. REDSHIFT MEASUREMENT IN PRESENCE OF HIGHER-ORDER MODES

Since each HoM has a different angular emission spectrum, including HoMs in the waveform model breaks the distance-inclination degeneracy characteristic of the dominant (2,2) harmonic mode [94, 95]. The interference of additional HoMs can result in amplitude modulation, similar to what can be induced by spin precession [80, 81, 96]. For example, in the top panel of Fig. 1 we show the Fourier amplitude of a BBH with  $(\hat{M}_{\text{tot}}, \hat{z}, \hat{q}) = (80 M_{\odot}, 30, 1)$  and  $\hat{i} = 0^\circ, 30^\circ, 60^\circ$  and  $90^\circ$  (blue, orange, green and red, respectively). To reduce the systematics between waveform families due to differences in precessing frame mapping, we compare IMRPhenomXPHM (solid lines) and IMRPhenomXP [79] (dotted lines) instead. The amplitude modulation of the waveforms with HoMs – which is stronger for inclination angles close to  $90^\circ$  – is apparent and helps improving the estimation of the distance and the inclination. By contrast, for the waveforms without HoMs the main effect of increasing the inclination angle is to reduce the Fourier amplitude, which qualitatively shows why the two parameters are partially degenerate when only the (2,2) mode is used<sup>2</sup>. The other contribution is the phase modulation in the later part of the waveform due to HoMs. To visualize this effect, we show the phase difference between IMRPhenomXP and IMRPhenomXPHM,  $\Delta\Phi(f)$ , in the bottom panel of Fig. 1. Whereas the (2,2) mode of the inspiral defines the waveform up to  $\approx 8$  Hz, after which the ringdown takes over, HoMs of the inspiral extend to higher frequencies. The interference of the HoMs and the (2,2) ringdown piles up a significant phase modulation, and hence improves the measurement of inclination.

Moreover, the parameters,  $q$ ,  $\iota$  and  $M_{\text{tot}}$ , determine the amplitude of each mode. The uncertainties of distance (and hence redshift) are thus sensitive to the values of  $(q, \iota, M_{\text{tot}})$  with other parameters fixed. In this section, we will quantify the variation of the redshift uncertainty due to each intrinsic parameter one at a time. We will also show which region of redshift gain the most from the presence of HoMs in the waveform model. In the following figures, blue (red) violins represent the posteriors obtained by IMRPhenomXPHM (IMRPhenomPv2).

#### A. Orbital inclination

We first discuss the role of orbital inclination in the redshift measurements using HoM waveforms. Waveform models which only contain (2, 2) mode suffer from the distance-inclination degeneracy of the mode, especially for nearly face-on ( $\iota \simeq 0$ ) systems whose amplitude scales as  $\sim (1 - \iota^2/2)/d_L$ . On the other hand, each HoM corresponds to spherical harmonics with a different angular

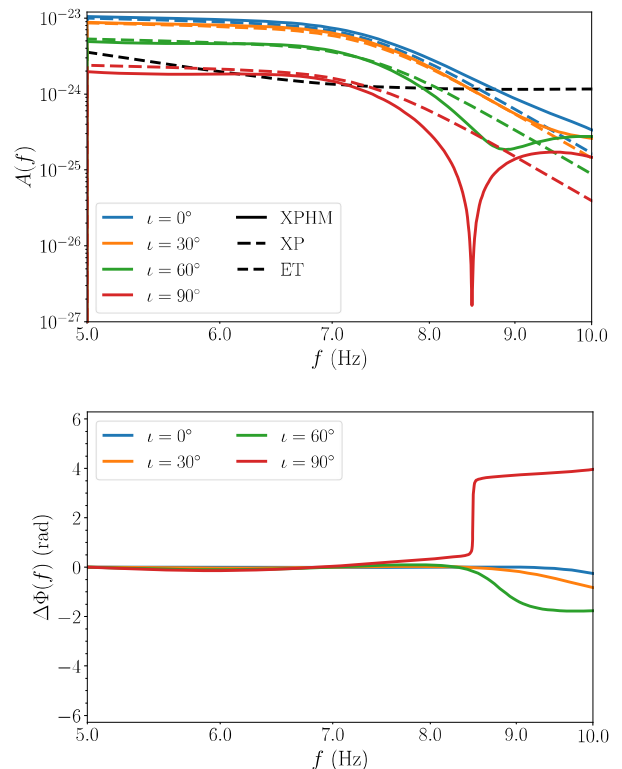


FIG. 1. Comparison between waveforms without HoMs (IMRPhenomXP) and with HoMs (IMRPhenomXPHM) for BBHs with  $(\hat{M}_{\text{tot}}, \hat{z}, \hat{q}) = (80 M_{\odot}, 30, 1)$  and  $\hat{i} = 0^\circ, 30^\circ, 60^\circ$  and  $90^\circ$  (blue, orange, green and red, respectively). *Top panel*: Strain amplitudes for IMRPhenomXPHM (solid lines) and IMRPhenomXP (dotted lines) projected on ET’s detector frame. *Bottom panel*: Phase difference between IMRPhenomXPHM and IMRPhenomXP at each frequency. In all systems, the right ascension angle, declination angle and polarization angle are  $110^\circ$ ,  $45^\circ$  and  $93^\circ$ , respectively.

response as a function of  $\iota$ . If the waveform models are sensitive to HoMs, measuring the relative amplitudes of the HoMs provides better constraints on the orbital inclination angle, and thus reduces the distance-inclination degeneracy.

We now quantify the improvement on the redshift measurements due to the presence of HoMs with varying inclination angles. In Fig. 2, we show the redshift posteriors obtained by the two waveform models for sources with  $(\hat{M}_{\text{tot}}, \hat{z}, \hat{q}) = (40 M_{\odot}, 30, 1)$  at  $\hat{i} = 0^\circ, 30^\circ, 60^\circ$  and  $90^\circ$ . Indeed, the redshift uncertainties are generally smaller in the cases of IMRPhenomXPHM than those of IMRPhenomPv2. The decrease in the uncertainties is about  $\sim 30\% - 50\%$ .

Notably, the lower bound of redshift uncertainties increases from  $z \sim 10$  in the cases of IMRPhenomPv2 to  $z \sim 20$  in the cases of IMRPhenomXPHM. This improvement due to HoMs is particularly interesting for determining the astrophysical or primordial origin of BBHs. If the redshift measurement of a system is precise enough to rule out the epoch of the astrophysical BBHs, one may even use a single measurement to identify the existence of pri-

<sup>2</sup> The degeneracy is worst at small inclination angles, see Sec. III A.

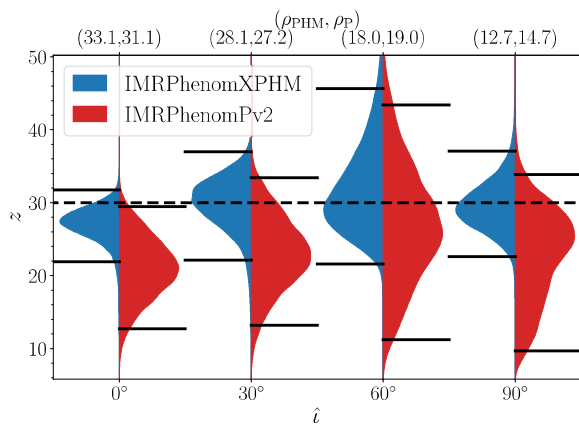


FIG. 2. Posteriors of redshift for sources with  $(\hat{M}_{\text{tot}}, \hat{z}, \hat{q}) = (40M_{\odot}, 30, 1)$  at  $\hat{i} = 0^\circ, 30^\circ, 60^\circ$  and  $90^\circ$ , obtained with HoM (blue, IMRPhenomXPHM) and without HoM (red, IMRPhenomPv2). The solid horizontal lines show the 95% credible intervals, whereas the dashed lines mark  $\hat{z}$ . Top axis shows the optimal SNR of IMRPhenomXPHM waveform,  $\rho_{\text{PHM}}$ , and that of IMRPhenomPv2 waveform,  $\rho_{\text{P}}$ . The detector network is CE-CES20-ET. We also note that the SNR does not necessarily increase with the addition of HoM because they may interfere destructively at large values of  $\hat{i}$ .

mordial BBH, as discussed in Ref. [1]. On the other hand, even if a single measurement is not conclusive enough, the improvement on redshift measurements reduces the required number of events to conduct a statistical analysis over a population of high-redshift BBHs [97, 98].

As  $\hat{i}$  increases, the SNR decreases with the amplitude of the dominant (2, 2) harmonic. One might expect the redshift uncertainty would then increase with  $\hat{i}$ . Indeed, as shown in Fig. 2, the uncertainty raises from  $\hat{i} = 0^\circ$  to  $\hat{i} = 60^\circ$  but shrinks when the system is edge on ( $\hat{i} = 90^\circ$ ). For the edge-on system, the  $\times$ -polarization content is very sensitive to small changes of  $\iota$ , which makes it possible to obtain better estimates of  $\iota$  and to break the distance-inclination degeneracy. The other feature worth-mentioning is the apparent bias in face-on systems. As discussed in Ref. [1], this is caused by the physical cut-off of the parameter space: an overestimation of the redshift cannot be compensated by the increase of  $\cos \iota$  beyond 1.

We also note that the HoM-improvements and features of the redshift uncertainties discussed above are similar for systems with other values of  $\hat{q}$  and  $\hat{M}_{\text{tot}}$ .

### B. Mass ratio

It is well known that the excitation of each HoM is sensitive to the mass ratio of a binary system. In particular, Ref. [99] identified the mass ratio dependence of each mode amplitude in Post-Newtonian (PN) theory, which was later found to be in a good agreement with the full numerical relativity simulations [100]. Broadly speaking, more HoMs are excited as the system is more

asymmetric in component masses. When the waveform model is sensitive to identify the presence (systems with more asymmetric masses) or the absence (systems with nearly equal masses), it can provide extra constraints on the parameter space along the degeneracy between inclination and distance. Thus, the redshift uncertainties are generally smaller when one uses the HoM-waveform template in the inference, even if the true waveform does not contain substantial HoM contents.

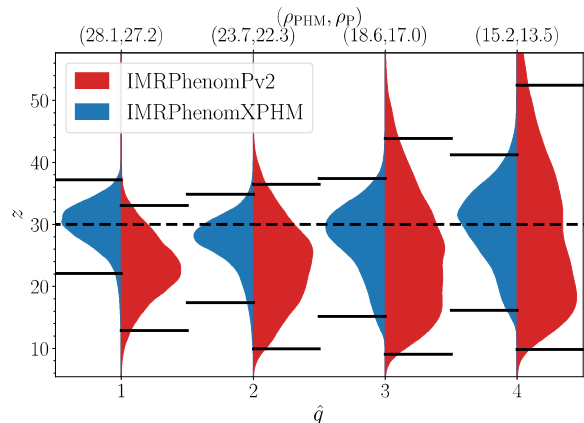


FIG. 3. Redshift measurements for sources with  $(\hat{M}_{\text{tot}}, \hat{z}, \hat{i}) = (40M_{\odot}, 30, 30^\circ)$  at  $\hat{q} = 1, 2, 3$  and 4. The format is the same as in Fig. 2.

In Fig. 3, we show the redshift posteriors obtained by the two waveform models for sources with  $(\hat{M}_{\text{tot}}, \hat{z}, \hat{i}) = (40M_{\odot}, 30, 30^\circ)$  at  $\hat{q} = 1, 2, 3$  and 4. First, for all mass ratios, the redshift uncertainties obtained by IMRPhenomXPHM decrease by  $\sim 20\%$  to  $\sim 40\%$  when compared to those obtained by IMRPhenomPv2. Second, the scaling between the uncertainties and the SNRs in the IMRPhenomXPHM is different from that in IMRPhenomPv2. While the increase in  $q$  leads to an increase in the redshift uncertainty due to the decrease in the SNR, it also excites more the HoMs and enrich the structure in the IMRPhenomXPHM waveform. The additional HoM contents may provide more constraining power to break the distance-inclination degeneracy. Hence, the redshift uncertainties obtained by IMRPhenomXPHM do not increase with SNR as fast as those obtained by IMRPhenomPv2.

### C. Total mass

Unlike mass ratio and inclination, the total mass does not change the HoM contents, i.e., it simply scales the overall amplitudes and frequencies of all modes. However, from the perspective of detection, it is a crucial parameter that determines the *detectability* of HoMs, which then affects the ability of using HoMs to break the distance-inclination degeneracy. HoMs have higher frequency, but weaker amplitudes, than the dominating (2, 2) mode. If the power of all HoMs is much weaker than the given



noise floor, only the (2,2) mode is detectable and the distance-inclination degeneracy still remains, regardless of the presence of HoMs in the waveform model.

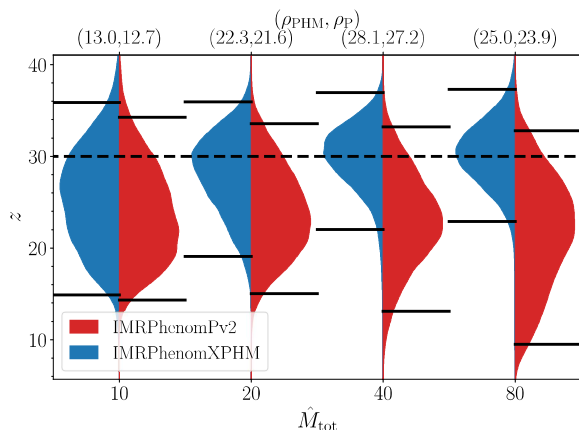


FIG. 4. Redshift measurements for sources with  $(\hat{q}, \hat{z}, \hat{i}) = (1, 30, 30^\circ)$  at  $\hat{M}_{\text{tot}} = 10, 20, 40$  and  $80 M_\odot$ . The format is the same as in Fig. 2.

As an example in Fig. 4, we show the posterior for the redshift obtained with the two waveform models for sources with  $(\hat{q}, \hat{z}, \hat{i}) = (1, 30, 30^\circ)$  at  $\hat{M}_{\text{tot}} = 10, 20, 30$  and  $40 M_\odot$ . Indeed, the redshift uncertainty for  $\hat{M}_{\text{tot}} = 10 M_\odot$  obtained by IMRPhenomXPHM is comparable to those obtained by IMRPhenomPv2. On the other hand, as  $\hat{M}_{\text{tot}}$  increases, the contribution of HoMs becomes significant and breaks the distance-inclination degeneracy. The redshift uncertainties in the presence of HoMs can be reduced by  $\sim 30 - 40\%$  when  $\hat{M}_{\text{tot}}$  increases from 40 to  $80 M_\odot$ . As  $\hat{M}_{\text{tot}}$  increases further, the waveform drifts out of the sensitive frequency band, and the signal is not detectable.

#### D. Redshift

Similar to the total mass, the redshift only scales the overall amplitudes of all modes. As the detector-frame total mass increases with the redshift, we expect the improvement on the redshift measurement to be larger at higher redshift. On the other hand, the SNR decreases as the redshift increases, and the overall uncertainties increase in both waveform models. These two trends can be seen in Fig. 5, in which we compare the posteriors of redshifts obtained by the two waveform models for sources with  $(\hat{M}_{\text{tot}}, \hat{q}, \hat{i}) = (40 M_\odot, 1, 30^\circ)$  at  $\hat{z} = 10, 20, 30, 40$ . As the redshift increases, the posteriors of redshift in the cases of IMRPhenomXPHM are centered at the true values, while those of IMRPhenomPv2 shift towards lower redshift. This is a combined effect of the redshift prior and the distance-inclination degeneracy. In the matter-dominated regime,  $1 \lesssim z \lesssim 1000$ , this prior scales as  $p_0(z) \sim (1+z)^{-5/2}$  and favors smaller redshift. Due to the distance-inclination degeneracy in IMRPhenomPv2, the posterior leans towards the region of larger inclination angle but smaller distance.

On the other hand, owing to the presence of HoMs, the posteriors obtained with IMRPhenomXPHM do not suffer from this degeneracy and hence are less influenced by the inverse power-law scaling in  $p_0(z)$ .

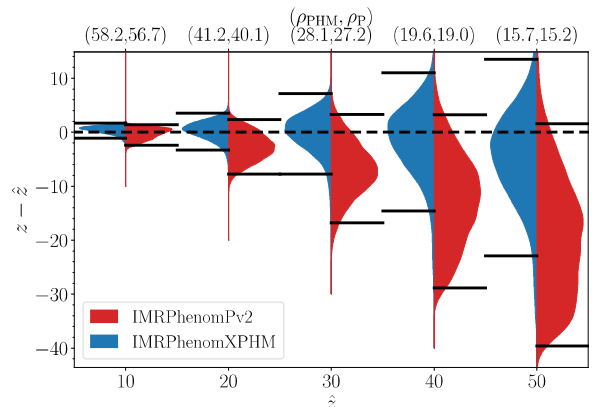


FIG. 5. Redshift measurements for sources with  $(\hat{M}_{\text{tot}}, \hat{q}, \hat{i}) = (40 M_\odot, 1, 30^\circ)$  at  $\hat{z} = 10, 20, 30, 40$  and  $50$ . We offset the posterior to the true redshift  $\hat{z}$ . The format is the same as in Fig. 2.

#### E. Correlation between distance, inclination and mass ratio

We end this section by discussing how the presence of HoM aids the measurement in  $(q, \iota, z)$ . We illustrate the two-dimensional (2D) posteriors among the pairs of  $(q, \cos \iota, z)$ , as shown in Fig. 6. In this example for the source with  $(\hat{M}_{\text{tot}}, \hat{z}, \hat{q}, \hat{i}) = (40 M_\odot, 40, 2, 60^\circ)$ , the 2D posteriors obtained by IMRPhenomXPHM (blue) show drastically different behaviors when compared to those obtained by IMRPhenomPv2 (red).

First, the 2D contours, and hence the marginalized posteriors, are more localized in IMRPhenomXPHM. In particular, the marginalized posteriors of  $1/q$  and  $\cos \iota$  do not rail towards the prior edge at  $q = \cos \iota = 1$ . Second, the contours in IMRPhenomPv2 posteriors have different structures than those in IMRPhenomXPHM posteriors. In the pair  $(1/q, \cos \iota)$ , the IMRPhenomXPHM posterior shows an anti-correlation, but the IMRPhenomPv2 posterior is uncorrelated. In the pair  $(\cos \iota, z)$ , the IMRPhenomXPHM posterior partially follows the correlation as in IMRPhenomPv2 posterior for  $\cos \iota \lesssim 0.6$ , and becomes anti-correlated  $\cos \iota \gtrsim 0.8$ . Similar situation happens in the pair  $(1/q, z)$ , in which the IMRPhenomXPHM posterior becomes uncorrelated as  $1/q$  increases to  $\sim 0.4$ . These features emerge from the different dependence of  $q$  and  $\iota$  in each HoM.

#### IV. MASS AND SPIN MEASUREMENT

In this section, we explore the impact of HoM on the improvement of measurements of masses and spins. These

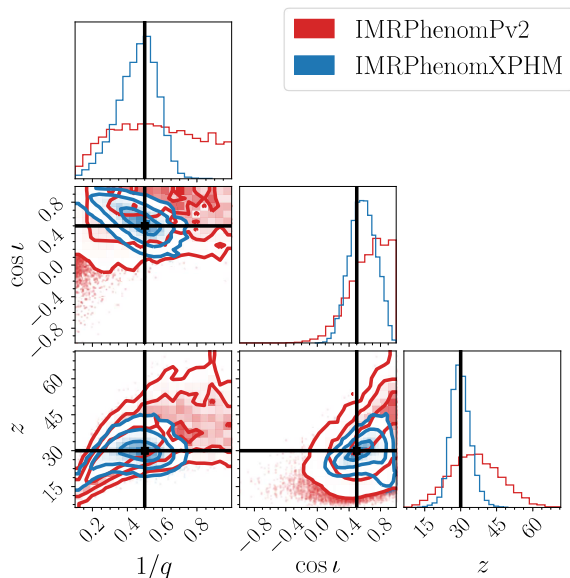


FIG. 6. Comparison of the posteriors among  $(1/q, \cos \iota, z)$  obtained by IMRPhenomPv2 (red) and IMRPhenomXPHM (blue) at  $(\hat{M}_{\text{tot}}, \hat{z}, \hat{q}, \hat{\iota}) = (40M_{\odot}, 40, 2, 60^{\circ})$ . The contours represent the boundaries of 68%, 95%, and 99.7% credible regions. The true values are indicated by the black solid lines.

intrinsic parameters can provide additional evidence for the (non)existence of PBHs, if they can be well measured. For example, the spins of PBHs formed in the standard scenario from the collapse of density perturbations generated during inflation [22] are expected to be below the percent level, see Refs. [16, 17]. The spins of PBHs are expected to remain negligible at  $z \gtrsim 30$  because there is not enough time for the BHs to gain angular momentum through accretion of surrounding materials. This prediction remain valid for  $z \gtrsim 10$  in the case of weak accretion [25], which we will take as a benchmark scenario in the following.

The mass distribution of a population of PBHs depends on the properties of the collapsing perturbations. A large class of models predicts a distribution that can be approximated with a log-normal shape, whose central mass scale and width are model dependent and not currently observationally constrained. If the masses of high-redshift BBHs are measured to be contradictory to the astrophysical predictions, these outliers can be smoking gun evidence for the existence of PBHs as well. The next section would be dedicated to the comparison with astrophysical populations.

We will first discuss the improvement on the measurement of the mass ratio  $1/q$ , then the source-frame primary mass  $m_1$ , and finally the effective spin  $\chi_{\text{eff}}$ .

## A. Mass ratio

From the example of the  $q - \iota - z$  joint measurement in Sec. III E, we expect that the presence of HoMs in the waveform model reduces the uncertainty in the mass ratio measurement. Such improvement will also affect the measurement of the primary mass, which will be explored in the next subsection.

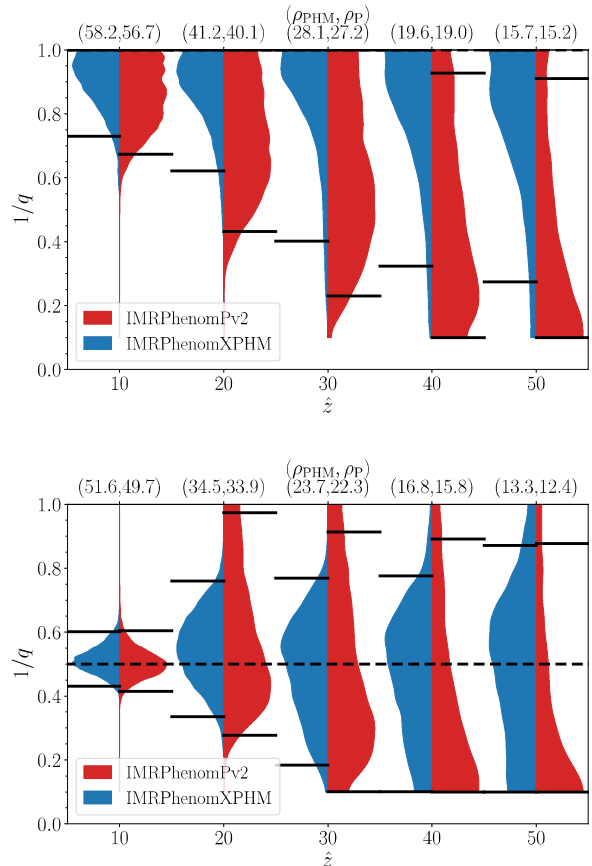


FIG. 7. Posteriors of mass ratio for sources with  $(\hat{M}_{\text{tot}}, \hat{\iota}) = (40M_{\odot}, 30^{\circ})$  and  $\hat{q} = 1$  (top panel) or 2 (bottom panel) at  $\hat{z} = 10, 20, 30, 40$  and 50, obtained by IMRPhenomPv2 (red) and IMRPhenomXPHM (blue). Other plot settings are the same as in Fig. 2.

In Fig. 7, we compare the posteriors of mass ratio obtained by the two waveform models for sources with  $(\hat{M}_{\text{tot}}, \hat{\iota}) = (40M_{\odot}, 30^{\circ})$  and  $\hat{q} = 1$  (top panel) or 2 (bottom panel) at  $\hat{z} = 10, 20, 30, 40$  and 50. Indeed, the uncertainties are generally smaller in the cases of IMRPhenomXPHM. The reduction of the uncertainties is more prominent when the redshift increases, because the detector-frame masses are larger and more HoMs are detectable. In particular, at  $\hat{z} \geq 40$ , the mass ratio is unconstrained in the cases of IMRPhenomPv2, or even slightly biased away from  $\hat{q}$ . Similar to the discussion in Sec. III D, this is caused by the combined effect of the scaling in the redshift prior and the correlation between  $(1/q, z)$  as shown in the IMRPhenomPv2 contours of Fig. 6. On the

other hand, the posteriors in the cases of IMRPhenomXPHM clearly show a peak around  $\hat{q}$ , i.e., consistent with the true value.

### B. Primary mass

In GW astronomy, the mass parameters measured directly are the detector-frame chirp mass (total mass) if the waveform is dominated by the inspiral (merger-ringdown) phase within the sensitive frequency band. Converting from the detector-frame chirp mass or total mass to the source-frame component masses, there are a factor of  $(1+z)$  and a Jacobian term as a function of  $q$ . Therefore, the improvement on both measurements of  $q$  and  $z$  propagate to the measurement of the source-frame primary mass.

In the upper panel of Fig. 8, we compare the posteriors of the source-frame primary mass obtained by the two waveform models for sources with  $(\hat{m}_1, \hat{m}_2, \hat{i}) = (20M_\odot, 20M_\odot, 30^\circ)$  at  $\hat{z} = 10, 20, 30, 40$  and 50. The uncertainty improves by  $\sim 40\%$  at  $\hat{z} = 10$  to  $\sim 60\%$  at  $\hat{z} = 50$ , owing to the presence of HoMs in the waveform which reduces the uncertainty in both the redshift and the mass ratio.

As the possible PBH masses are not restricted within the stellar mass region, we also show systems with a larger mass range,  $\hat{m}_1 = 80$  and  $125M_\odot$ , but at smaller redshifts in the lower panel of Fig. 8. The posterior of  $m_1$  for the systems with  $\hat{m}_1 = 80M_\odot$  at  $\hat{z} = 10$  (20) is well-constrained within a relative uncertainty of  $\sim 10\%$  ( $\sim 50\%$ ) in the cases of IMRPhenomXPHM, while those in the cases of IMRPhenomPv2 have  $\geq 5$  times larger uncertainties. Similarly, for the system with  $m_1 = 125M_\odot$ , the relative uncertainty of  $m_1$  is greatly reduced from  $\sim 130\%$  (IMRPhenomPv2) to  $\sim 15\%$  (IMRPhenomXPHM).

### C. Effective spin

In this subsection, we focus on the weakly-accreting scenario [25] and demonstrate if the zero spin can be well measured, and whether the measurement can be improved by the presence of HoMs in the waveform model. In Fig. 9, we compare the posterior of  $\chi_{\text{eff}}$  obtained by the two waveform models for zero-spin sources with  $(\hat{M}_{\text{tot}}, \hat{q}, \hat{i}) = (40M_\odot, 1, 30^\circ)$  at  $\hat{z} = 10, 20, 30, 40$  and 50. The uncertainties are comparable in both waveform models. We note that the posteriors in the cases of IMRPhenomXPHM are more asymmetric around 0, with larger probability masses in the negative  $\chi_{\text{eff}}$  region, unlike the trends shown in Ref. [101]. Hence, we conclude that the presence of HoMs in the waveform model only changes the morphology of the likelihood function along  $\chi_{\text{eff}}$ , and does not improve the measurement of the spin parameters.

We also note that it is generally harder to measure the spins of the systems when the redshift increases. This is

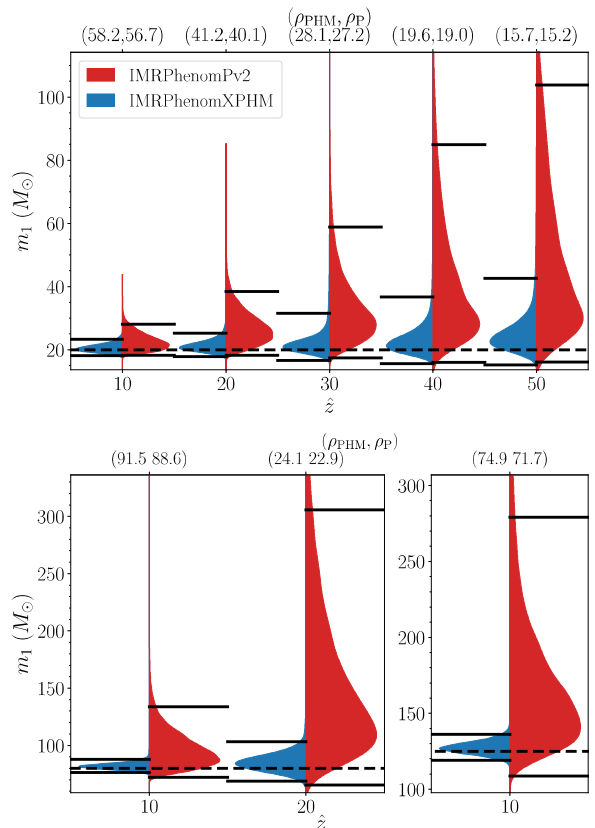


FIG. 8. Posteriors of the source-frame primary mass for different sources obtained by IMRPhenomPv2 (red) and IMRPhenomXPHM (blue). The parameters of the sources are  $(\hat{m}_1, \hat{m}_2, \hat{i}) = (20M_\odot, 20M_\odot, 30^\circ)$  at  $\hat{z} = 10, 20, 30, 40$  and 50 (upper panel),  $(\hat{m}_1, \hat{m}_2, \hat{i}) = (80M_\odot, 80M_\odot, 30^\circ)$  at  $\hat{z} = 10$  and 20 (lower left panel), and  $(\hat{m}_1, \hat{m}_2, \hat{i}) = (125M_\odot, 125M_\odot, 30^\circ)$  at  $\hat{z} = 10$  (lower right panel). Plot settings are the same as in Fig. 2.

because the spin effect first goes into the 1.5 PN *inspiral* phase, but the signal drifts to the lower frequency and most of the SNR is dominated by the *merger-ringdown* phase instead.

## V. IMPLICATIONS FOR THE PBH DETECTION

In the previous section, we have established that including HoMs in the waveform model improves the single measurement of the redshift and masses, while the uncertainty of effective spin remains unchanged. In this section, we discuss how the single-event measurement of the redshift, primary mass and effective spin obtained by IMRPhenomXPHM can be used to identify or infer the properties of PBHs.

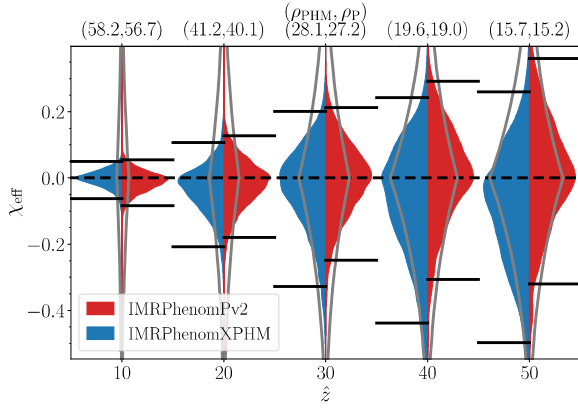


FIG. 9. Posteriors of effective spin for zero-spin sources with  $(\hat{M}_{\text{tot}}, \hat{q}, \hat{i}) = (40M_{\odot}, 1, 30^{\circ})$  at  $\hat{z} = 10, 20, 30, 40$  and  $50$ , obtained by IMRPhenomPv2 (red) and IMRPhenomXPHM (blue). Grey solid lines indicate the prior on  $\chi_{\text{eff}}$  sampled from the uniform prior on spin magnitudes, spin orientations, and  $1/q$ . For the sake of visualization, the areas of the violins are not normalized in common. Thus, the grey lines are only normalized to their corresponding violins and have different widths. Plot settings are the same as in Fig. 2.

### A. Redshift measurement

The redshift may be one of the most significant parameter in the identification of PBHs. This is because PBHs are formed much earlier than the astrophysical BHs. While the time of birth of the first BH is still uncertain, theoretical and simulation studies suggest that the astrophysical epoch of BBHs is about  $z \sim 30$  [66–69, 102–106].

In Refs. [1, 32, 107], the critical redshift to approximate when the merger rate density of Pop III BBHs turns off has been chosen to be  $z_{\text{crit}} = 30$ , i.e., the redshift region is *fully primordial* above  $z_{\text{crit}}$ . With such definition, we showed that the relative abundance of PBH and Pop III mergers can affect the significance of confirming the primordial origin of a single BBH detection. The heuristic prior  $p_{\text{tot}}$  based on the expected merger rate densities is then

$$p_{\text{tot}}(z|f_{\text{III}}^{\text{PBH}}) \propto \left[ f_{\text{III}}^{\text{PBH}} \frac{\dot{n}_{\text{PBH}}(z)}{\dot{n}_{\text{PBH}}(z_{\text{crit}})} + \frac{\dot{n}_{\text{III}}(z)}{\dot{n}_{\text{III}}(z_{\text{crit}})} \right] \frac{dV_c}{dz} \frac{1}{1+z}, \quad (1)$$

where

$$\dot{n}_{\text{III}}(z) \propto \begin{cases} \frac{e^{a_{\text{III}}(z-z_{\text{III}})}}{b_{\text{III}}+a_{\text{III}}e^{(a_{\text{III}}+b_{\text{III}})(z-z_{\text{III}})}} & \text{if } z < z_{\text{crit}} \\ 0 & \text{otherwise} \end{cases}, \quad (2)$$

is the phenomenological fit to the Pop III merger rate density based on the simulation study in Ref. [69, 97], with  $(a_{\text{III}}, b_{\text{III}}, z_{\text{III}}) = (0.66, 0.3, 11.6)$  from [97],

$$\dot{n}_{\text{PBH}}(z) \propto \left( \frac{t(z)}{t(0)} \right)^{-34/37}, \quad (3)$$

is the analytic PBH merger rate density obtained from the dynamics of early PBH binary formation [26, 70, 108–110] (with  $t(z)$  being the age of the Universe at  $z$ ), and

$$f_{\text{III}}^{\text{PBH}}(z_{\text{crit}}) \equiv \frac{\dot{n}_{\text{PBH}}(z_{\text{crit}})}{\dot{n}_{\text{III}}(z_{\text{crit}})}$$

is the ratio between the two merger rate densities at  $z_{\text{crit}}$ .

We also employed two statistical indicator in Ref. [1]. The first indicator is the probability of primordial origin,  $P_p$  as the fraction of the redshift posterior with  $z \geq z_{\text{crit}}$ ,

$$P_p(z_{\text{crit}}|f_{\text{III}}^{\text{PBH}}) = \frac{1}{Z(f_{\text{III}}^{\text{PBH}})} \int_{z_{\text{crit}}}^{\infty} \frac{p(z|d)}{p_0(z)} p_{\text{tot}}(z|f_{\text{III}}^{\text{PBH}}) dz, \quad (4)$$

where  $p(z|d)$  is the redshift posterior obtained with the default prior  $p_0(z) \propto dV_c/dz/(1+z)$  (uniform source-frame rate density), and  $Z(f_{\text{III}}^{\text{PBH}})$  is the evidence of the merger rate density model  $p_{\text{tot}}$  parameterized by  $f_{\text{III}}^{\text{PBH}}$ . We found that the best system in our simulation set,  $(\hat{M}_{\text{tot}}, \hat{q}, \hat{i}, \hat{z}) = (40M_{\odot}, 1, 60^{\circ}, 40)$ , i.e., the posterior mass has the most support at  $z \geq z_{\text{crit}}$ , can only provides mild evidence for its primordial origin. The second indicator is the Bayes factor between models differed by their priors evaluated at different  $f_{\text{III}}^{\text{PBH}}$ . As the estimation of the Bayes factor is sensitive to the sampling algorithm and computationally expensive, we do not repeat the statistical analysis using the Bayes factor. In the following, we relax the assumption of  $z_{\text{crit}} = 30$ , and explore how  $P_p$  varies as a function of  $z_{\text{crit}} \in [15, 40]$ .

First, we revisit the system  $(\hat{M}_{\text{tot}}, \hat{q}, \hat{i}, \hat{z}) = (40M_{\odot}, 1, 60^{\circ}, 40)$  and show  $P_p(z_{\text{crit}})$  evaluated at  $f_{\text{III}}^{\text{PBH}} = 100, 10, 1, 0.1$  and  $0.01$  in Fig. 10. A smaller  $f_{\text{III}}^{\text{PBH}}$  requires a lower  $z_{\text{crit}}$  to maintain  $P_p = 0.9$  (black dotted line). This is expected since the decrease in the prior volume of  $z \geq z_{\text{crit}}$  due to a smaller  $f_{\text{III}}^{\text{PBH}}$  can be compensated by lowering  $z_{\text{crit}}$  for a larger primordial region. In this example, even if  $f_{\text{III}}^{\text{PBH}} = 0.01$  at  $z_{\text{crit}} \sim 23$ , the redshift measurement still allows for  $P_p = 0.9$ .

Next, we choose the optimistic scenario,  $f_{\text{III}}^{\text{PBH}} = 100$ , and illustrate how  $P_p(z_{\text{crit}})$  differs for various sets of source parameters. We *pivot* the system  $(\hat{M}_{\text{tot}}, \hat{q}, \hat{i}, \hat{z}) = (40M_{\odot}, 1, 30^{\circ}, 30)$ , and vary the values of these four parameters one by one, as shown in each panel of Fig. 11. The intersection of the black dotted line and each colored line indicates the maximum  $z_{\text{crit}}$  to reach  $P_p = 0.9$  for each system. Most of the systems have the values of maximum  $z_{\text{crit}}$  above 20, except for the system at  $\hat{z} = 20$  which has a maximum  $z_{\text{crit}} \sim 18$ . The shift of maximum  $z_{\text{crit}}$  is a direct result of the change of the redshift uncertainties due to the change of  $\hat{i}, \hat{q}, \hat{M}_{\text{tot}}$  and  $\hat{z}$  as shown in Figs. 2, 3, 4 and 5, respectively.

### B. Mass measurement

The improvement on the primary mass measurement as discussed in Sec. IV B certainly helps the statistical



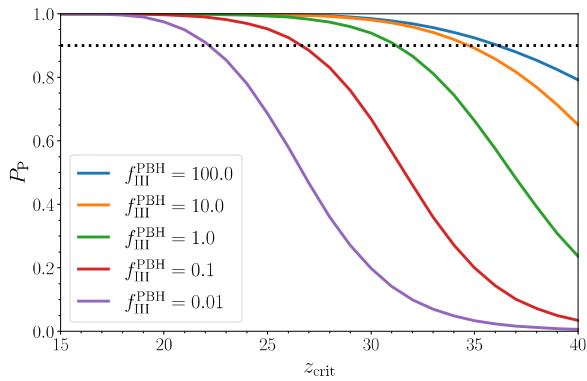


FIG. 10. Probabilities of a primordial origin  $P_p$  as a function of  $z_{\text{crit}}$  for the system  $(\hat{M}_{\text{tot}}, \hat{q}, \hat{i}, \hat{z}) = (40M_{\odot}, 1, 60^{\circ}, 40)$  evaluated at  $f_{\text{III}}^{\text{PBH}} = 100$  (blue), 10 (orange), 1 (green), 0.1 (red) and 0.01 (purple). The calculations are based on the IMRPhenomXPHM posteriors.

inference of the PBH mass spectrum (if they exist within the detectable mass range). Roughly speaking, the uncertainties of the population properties (which can be the median mass and variance of a log-normal mass spectrum in the context of PBHs) scale with the uncertainties of the single measurement, and inversely with the square root of the number of detections. A factor of two improvement on the mass measurement (as seen in Fig. 8) translates to a factor of four reduction of the required number of events to reach the same statistical uncertainties of the population properties.

Moreover, the improvement on the mass measurement may also increase the statistical power for the identification of PBHs whose masses are outside the astrophysically allowed values. Astrophysical BBHs originated from Pop I/II stars are not expected to have masses lying in the pair-instability supernova (PISN) mass gap ( $\sim 50 - 130M_{\odot}$ ) [111–113], unless the mergers consist of remnants of previous mergers in dense stellar clusters [114] or gas-rich environment [59]. Recent studies of BBHs originated from Pop III stars suggest that the mass gap may be narrowed to  $\sim 100 - 130M_{\odot}$  [71]. In both cases, a good measurement of  $m_1$  is valuable in both measuring the mass spectra of Pop III and PBH mergers, or serves as a possible indicator for the existence of PBHs provided that the Pop III mergers cannot fill up the mass gap efficiently at high redshifts. Given the model uncertainties in Pop III mergers, let us stick with the “standard” PISN mass gap scenario:  $\sim 50 - 130M_{\odot}$ . In Fig. 8, the mass uncertainties of the in-gap systems obtained by IMRPhenomXPHM lie within the mass gap, while those obtained by IMRPhenomPv2 do not. This shows the importance of HoMs for identifying outliers that are inconsistent with the astrophysical predictions, such as the existence of PBHs.

### C. Spin measurement

The spin spectrum of the Pop III BBHs is still highly uncertain, since both the initial conditions of the Pop III stars and the binary evolution under very low metallicity are yet to be understood. Pop III BBHs may have non-negligible aligned spins, i.e., the majority of the BBHs have  $\chi_{\text{eff}} \geq 0$  [71]. On the other hand, PBH binaries are dynamically formed. Even if each component PBH acquires a significant spin through accretion, the distribution of  $\chi_{\text{eff}}$  is expected to be symmetric around 0 [25]. This may be another signature to distinguish between Pop III and primordial BBH population at high redshift. In fact, such method has been proposed to measure the branching ratio between the formation channels of the dynamical capture and the isolated binary evolution using the LIGO/Virgo BBHs within  $z < 1$  [115–117].

As seen in Fig. 9, including HoMs does not improve the effective spin measurement. Also, the typical uncertainties of these high-redshift BBHs are comparable to those of the current detections [27, 118, 119]. Therefore, the required number of detections needed for distinguishing the formation channels may be  $\mathcal{O}(100)$ , similar to that predicted in previous studies [115, 116].

## VI. DISCUSSIONS

In this work, we have simulated BBHs merging at  $z \geq 10$  with different mass ratios, total masses, and inclinations. Performing full Bayesian parameter estimation with a waveform model that includes HoMs and spin precession, we quantified the uncertainties in redshifts, mass ratios, source-frame primary masses, and effective spins, as measured by a network of next-generation ground-based GW detectors. We compared the uncertainties obtained by a waveform model without HoMs, and found that adding HoMs to the waveform model can improve the measurements of redshifts and component masses by up to a factor of 5. Such improvements originate from the different dependence of mass ratio and inclination in the amplitude of each HoM, which helps breaking the (2, 2) distance-inclination degeneracy and constraining the mass ratio. Generally speaking, BBHs with more asymmetric mass ratios, more inclined orbit, or larger masses in the detector frame are more benefited by the HoMs. We note that the improvements are sensitive to the exact configuration of the BBH, which needs to generate large enough amplitudes of HoMs in order to break the degeneracy [120]. We also showed that including HoMs in the waveform models has no effect on the spin measurements for zero-spin sources.

We note that waveform systematics due to different descriptions of the spin precession dynamics are still present in the waveform families without HoMs, namely IMRPhenomPv2 and IMRPhenomXP [80, 81]. However, the improvements shown in this work are driven by the inclusion of HoMs, which breaks the distance-inclination

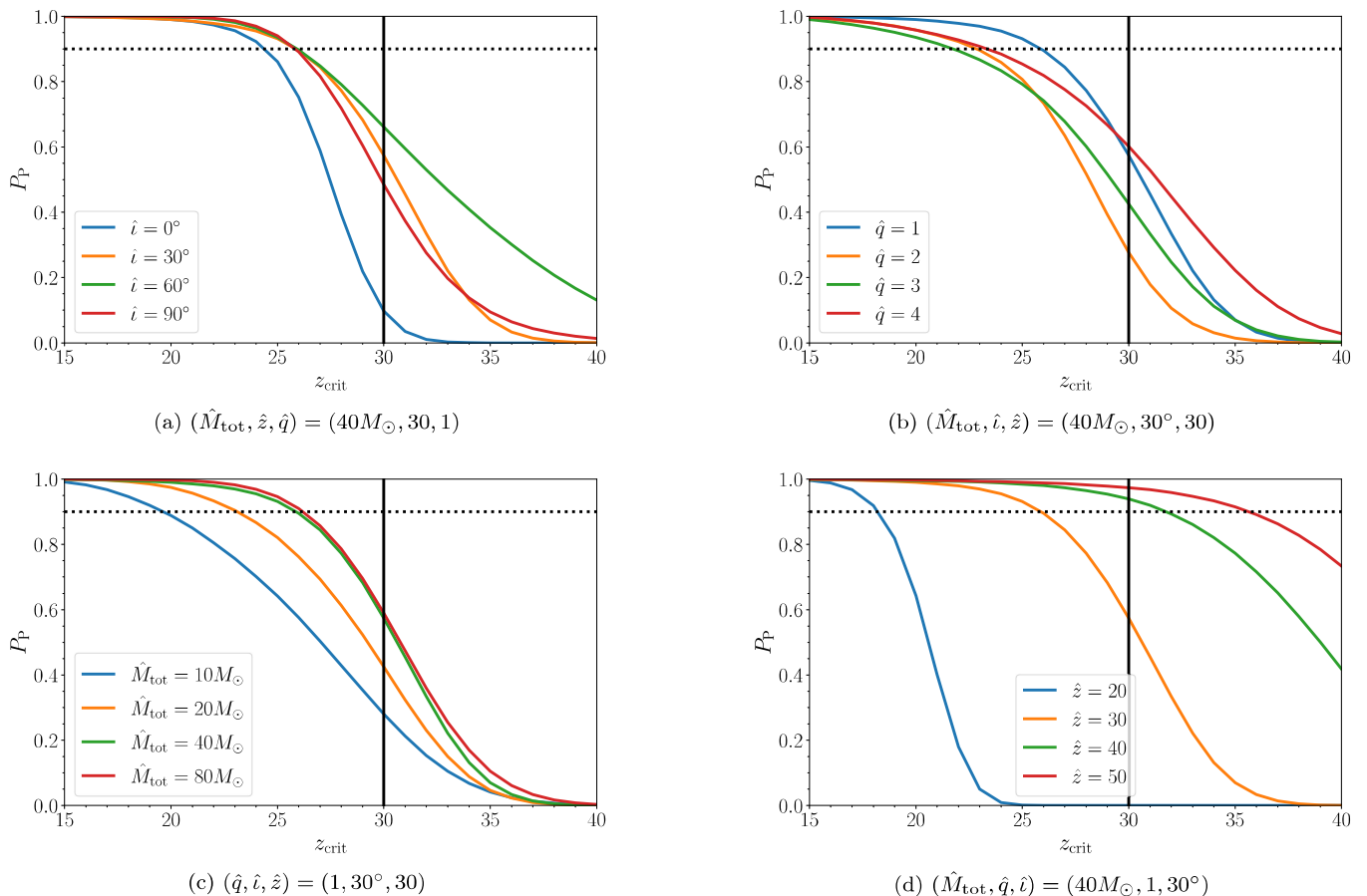


FIG. 11. Probabilities of a primordial origin  $P_p$  as a function of  $z_{\text{crit}}$  for the systems with (a)  $(\hat{M}_{\text{tot}}, \hat{q}, \hat{z}) = (40M_{\odot}, 1, 30)$  and  $\iota = 0^\circ$  (blue),  $30^\circ$  (orange),  $60^\circ$  (green) and  $90^\circ$  (red); (b)  $(\hat{M}_{\text{tot}}, \hat{q}, \hat{z}) = (40M_{\odot}, 30^\circ, 30)$  and  $\hat{q} = 1$  (blue), 2 (orange), 3 (green) and 4 (red); (c)  $(\hat{q}, \hat{z}) = (1, 30^\circ, 30)$  and  $\hat{M}_{\text{tot}} = 10$  (blue), 20 (orange), 40 (green) and  $80M_{\odot}$  (red); as well as (d)  $(\hat{M}_{\text{tot}}, \hat{q}, \hat{z}) = (40M_{\odot}, 1, 30^\circ)$  and  $z = 20$  (blue), 30 (orange), 40 (green) and 50 (red), all evaluated at  $f_{\text{III}}^{\text{PBH}} = 100$ . The calculations are based on the **IMRPhenomXPHM** posteriors. The choice of  $z_{\text{crit}} = 30$  is marked by the black solid line.

degeneracy (see Fig. 1), not by the detailed description of the spin dynamics. Therefore, we expect our results would remain unchanged if the systems have non-negligible spins. Given the improved uncertainties in redshifts, we revisit the evaluation of primordial probabilities, which depend on both the critical redshift that defines the epoch of astrophysical BBHs, and the relative abundance characterized by the rate density ratio between Pop III and PBH mergers at the critical redshift. With the best redshift measurements in our simulation set, one may ensure the primordial probability larger than 90% for a relative abundance  $f_{\text{III}}^{\text{PBH}}(z_{\text{crit}}) \geq 0.01$ , if the critical redshift is  $\gtrsim 20$ . We also explored how BBHs with different parameters react to the calculation of primordial probabilities. Assuming a large relative abundance  $f_{\text{III}}^{\text{PBH}}(z_{\text{crit}}) = 100$ , the minimum  $z_{\text{crit}}$  to achieve a primordial probability of 90% is  $\gtrsim 20$ , depending on the true redshifts of the systems mostly.

The improvements on the measurement of masses enable a better inference of the mass spectra of both the

Pop III and PBH mergers. While the measurements of effective spins remain mostly unchanged, the uncertainties are comparable to those of the current measurements. One may borrow the method of using the distribution of effective spins to distinguish these two high-redshift BBHs based on different formation scenarios as suggested by the existing literature. In any case, we expect the mass and spin measurements to provide additional evidence for identifying PBHs using high-redshift GW observations. We will investigate this avenue as a future work.

## VII. ACKNOWLEDGMENTS

We would like to thank Valerio De Luca for suggestions and comments. KKYN and SV are supported by the NSF through the award PHY-1836814. SC is supported by the Undergraduate Research Opportunities Program of Massachusetts Institute of Technology. The work of MM is supported by the Swiss National Science

Foundation and by the SwissMap National Center for Competence in Research. MB acknowledges support from the European Union’s Horizon 2020 Programme under the AHEAD2020 project (grant agreement n. 871158). BSS is supported in part by NSF Grant No. PHY-2207638, AST-2006384 and PHY- 2012083. SB is supported by NSF Grant No. PHY-1836779. BG is supported by the Italian Ministry of Education, University and Research within the PRIN 2017 Research Program Framework, n. 2017SYRTC. A.R. are supported by the Swiss National

Science Foundation (SNSF), project *The Non-Gaussian Universe and Cosmological Symmetries*, project number: 200020-178787. G.F. acknowledges financial support provided under the European Union’s H2020 ERC, Starting Grant agreement no. DarkGRA–757480, and under the MIUR PRIN and FARE programmes (GW-NEXT, CUP: B84I20000100001), and support from the Amaldi Research Center funded by the MIUR program “Dipartimento di Eccellenza” (CUP: B81I18001170001) and H2020-MSCA-RISE-2020 GRU.

- 
- [1] K. K. Y. Ng, S. Chen, B. Goncharov, U. Dupletsa, S. Borhanian, M. Branchesi, J. Harms, M. Maggiore, B. S. Sathyaprakash, and S. Vitale, On the Single-event-based Identification of Primordial Black Hole Mergers at Cosmological Distances, *Astrophys. J. Lett.* **931**, L12 (2022), [arXiv:2108.07276 \[astro-ph.CO\]](#).
  - [2] Y. B. Zel’dovich and I. D. Novikov, The Hypothesis of Cores Retarded during Expansion and the Hot Cosmological Model, *Soviet Astron. AJ (Engl. Transl. )*, **10**, 602 (1967).
  - [3] S. W. Hawking, Black hole explosions, *Nature* **248**, 30 (1974).
  - [4] G. F. Chapline, Cosmological effects of primordial black holes, *Nature* **253**, 251 (1975).
  - [5] B. J. Carr, The Primordial black hole mass spectrum, *Astrophys. J.* **201**, 1 (1975).
  - [6] P. Ivanov, P. Naselsky, and I. Novikov, Inflation and primordial black holes as dark matter, *Phys. Rev. D* **50**, 7173 (1994).
  - [7] J. Garcia-Bellido, A. D. Linde, and D. Wands, Density perturbations and black hole formation in hybrid inflation, *Phys. Rev. D* **54**, 6040 (1996), [arXiv:astro-ph/9605094](#).
  - [8] P. Ivanov, Nonlinear metric perturbations and production of primordial black holes, *Phys. Rev. D* **57**, 7145 (1998), [arXiv:astro-ph/9708224](#).
  - [9] S. Blinnikov, A. Dolgov, N. K. Porayko, and K. Postnov, Solving puzzles of GW150914 by primordial black holes, *JCAP* **1611**, 036, [arXiv:1611.00541 \[astro-ph.HE\]](#).
  - [10] Y. Ali-Haïmoud, Correlation Function of High-Threshold Regions and Application to the Initial Small-Scale Clustering of Primordial Black Holes, *Phys. Rev. Lett.* **121**, 081304 (2018), [arXiv:1805.05912 \[astro-ph.CO\]](#).
  - [11] V. Desjacques and A. Riotto, Spatial clustering of primordial black holes, *Phys. Rev. D* **98**, 123533 (2018), [arXiv:1806.10414 \[astro-ph.CO\]](#).
  - [12] G. Ballesteros, P. D. Serpico, and M. Taoso, On the merger rate of primordial black holes: effects of nearest neighbours distribution and clustering, *JCAP* **10**, 043, [arXiv:1807.02084 \[astro-ph.CO\]](#).
  - [13] A. Moradinezhad Dizgah, G. Franciolini, and A. Riotto, Primordial Black Holes from Broad Spectra: Abundance and Clustering, *JCAP* **11**, 001, [arXiv:1906.08978 \[astro-ph.CO\]](#).
  - [14] D. Inman and Y. Ali-Haïmoud, Early structure formation in primordial black hole cosmologies, *Phys. Rev. D* **100**, 083528 (2019), [arXiv:1907.08129 \[astro-ph.CO\]](#).
  - [15] V. De Luca, V. Desjacques, G. Franciolini, and A. Riotto, The clustering evolution of primordial black holes, *JCAP* **11**, 028, [arXiv:2009.04731 \[astro-ph.CO\]](#).
  - [16] V. De Luca, V. Desjacques, G. Franciolini, A. Malhotra, and A. Riotto, The initial spin probability distribution of primordial black holes, *JCAP* **05**, 018, [arXiv:1903.01179 \[astro-ph.CO\]](#).
  - [17] M. Mirbabayi, A. Gruzinov, and J. Noreña, Spin of Primordial Black Holes, *JCAP* **03**, 017, [arXiv:1901.05963 \[astro-ph.CO\]](#).
  - [18] T. Nakamura, M. Sasaki, T. Tanaka, and K. S. Thorne, Gravitational waves from coalescing black hole MA-CHO binaries, *Astrophys. J. Lett.* **487**, L139 (1997), [arXiv:astro-ph/9708060](#).
  - [19] K. Ioka, T. Chiba, T. Tanaka, and T. Nakamura, Black hole binary formation in the expanding universe: Three body problem approximation, *Phys. Rev. D* **58**, 063003 (1998), [arXiv:astro-ph/9807018](#).
  - [20] A. G. Polnarev and M. Y. Khlopov, COSMOLOGY, PRIMORDIAL BLACK HOLES, AND SUPERMASSIVE PARTICLES, *Sov. Phys. Usp.* **28**, 213 (1985).
  - [21] M. Y. Khlopov, Primordial Black Holes, *Res. Astron. Astrophys.* **10**, 495 (2010), [arXiv:0801.0116 \[astro-ph\]](#).
  - [22] M. Sasaki, T. Suyama, T. Tanaka, and S. Yokoyama, Primordial black holes—perspectives in gravitational wave astronomy, *Class. Quant. Grav.* **35**, 063001 (2018), [arXiv:1801.05235 \[astro-ph.CO\]](#).
  - [23] A. M. Green and B. J. Kavanagh, Primordial Black Holes as a dark matter candidate, *J. Phys. G* **48**, 043001 (2021), [arXiv:2007.10722 \[astro-ph.CO\]](#).
  - [24] G. Franciolini, *Primordial Black Holes: from Theory to Gravitational Wave Observations*, Ph.D. thesis, Geneva U., Dept. Theor. Phys. (2021), [arXiv:2110.06815 \[astro-ph.CO\]](#).
  - [25] V. De Luca, G. Franciolini, P. Pani, and A. Riotto, The evolution of primordial black holes and their final observable spins, *JCAP* **04**, 052, [arXiv:2003.02778 \[astro-ph.CO\]](#).
  - [26] V. De Luca, G. Franciolini, P. Pani, and A. Riotto, Primordial Black Holes Confront LIGO/Virgo data: Current situation, *JCAP* **06**, 044, [arXiv:2005.05641 \[astro-ph.CO\]](#).
  - [27] R. Abbott *et al.* (LIGO Scientific, Virgo), GWTC-2: Compact Binary Coalescences Observed by LIGO and Virgo During the First Half of the Third Observing Run, *Phys. Rev. X* **11**, 021053 (2021), [arXiv:2010.14527 \[gr-qc\]](#).

- [28] V. De Luca, V. Desjacques, G. Franciolini, P. Pani, and A. Riotto, GW190521 Mass Gap Event and the Primordial Black Hole Scenario, *Phys. Rev. Lett.* **126**, 051101 (2021), [arXiv:2009.01728 \[astro-ph.CO\]](#).
- [29] K. W. K. Wong, G. Franciolini, V. De Luca, V. Baibhav, E. Berti, P. Pani, and A. Riotto, Constraining the primordial black hole scenario with Bayesian inference and machine learning: the GWTC-2 gravitational wave catalog, *Phys. Rev. D* **103**, 023026 (2021), [arXiv:2011.01865 \[gr-qc\]](#).
- [30] G. Hütsi, M. Raidal, V. Vaskonen, and H. Veermäe, Two populations of LIGO-Virgo black holes, *JCAP* **03**, 068, [arXiv:2012.02786 \[astro-ph.CO\]](#).
- [31] A. Hall, A. D. Gow, and C. T. Byrnes, Bayesian analysis of LIGO-Virgo mergers: Primordial vs. astrophysical black hole populations, *Phys. Rev. D* **102**, 123524 (2020), [arXiv:2008.13704 \[astro-ph.CO\]](#).
- [32] V. De Luca, G. Franciolini, P. Pani, and A. Riotto, Bayesian Evidence for Both Astrophysical and Primordial Black Holes: Mapping the GWTC-2 Catalog to Third-Generation Detectors, *JCAP* **05**, 003, [arXiv:2102.03809 \[astro-ph.CO\]](#).
- [33] G. Franciolini, V. Baibhav, V. De Luca, K. K. Y. Ng, K. W. K. Wong, E. Berti, P. Pani, A. Riotto, and S. Vitale, Searching for a subpopulation of primordial black holes in LIGO-Virgo gravitational-wave data, *Phys. Rev. D* **105**, 083526 (2022), [arXiv:2105.03349 \[gr-qc\]](#).
- [34] S. Mukherjee and J. Silk, Can we distinguish astrophysical from primordial black holes via the stochastic gravitational wave background?, *Mon. Not. Roy. Astron. Soc.* **506**, 3977 (2021), [arXiv:2105.11139 \[gr-qc\]](#).
- [35] G. Franciolini, I. Musco, P. Pani, and A. Urbano, From inflation to black hole mergers and back again: Gravitational-wave data-driven constraints on inflationary scenarios with a first-principle model of primordial black holes across the QCD epoch, *arXiv e-prints*, [arXiv:2209.05959](#) (2022), [arXiv:2209.05959 \[astro-ph.CO\]](#).
- [36] G. Franciolini, R. Cotesta, N. Loutrel, E. Berti, P. Pani, and A. Riotto, How to assess the primordial origin of single gravitational-wave events with mass, spin, eccentricity, and deformability measurements, *Phys. Rev. D* **105**, 063510 (2022), [arXiv:2112.10660 \[astro-ph.CO\]](#).
- [37] E. D. Hall and M. Evans, Metrics for next-generation gravitational-wave detectors, *Class. Quant. Grav.* **36**, 225002 (2019), [arXiv:1902.09485 \[astro-ph.IM\]](#).
- [38] R. O’Shaughnessy, J. Bellovary, A. Brooks, S. Shen, F. Governato, and C. Christensen, The effects of host galaxy properties on merging compact binaries detectable by LIGO, *Mon. Not. Roy. Astron. Soc.* **464**, 2831 (2017), [arXiv:1609.06715 \[astro-ph.GA\]](#).
- [39] M. Dominik, K. Belczynski, C. Fryer, D. Holz, E. Berti, T. Bulik, I. Mandel, and R. O’Shaughnessy, Double Compact Objects I: The Significance of the Common Envelope on Merger Rates, *Astrophys. J.* **759**, 52 (2012), [arXiv:1202.4901 \[astro-ph.HE\]](#).
- [40] M. Dominik, K. Belczynski, C. Fryer, D. E. Holz, E. Berti, T. Bulik, I. Mandel, and R. O’Shaughnessy, Double Compact Objects II: Cosmological Merger Rates, *Astrophys. J.* **779**, 72 (2013), [arXiv:1308.1546 \[astro-ph.HE\]](#).
- [41] M. Dominik, E. Berti, R. O’Shaughnessy, I. Mandel, K. Belczynski, C. Fryer, D. E. Holz, T. Bulik, and F. Pannarale, Double Compact Objects III: Gravitational Wave Detection Rates, *Astrophys. J.* **806**, 263 (2015), [arXiv:1405.7016 \[astro-ph.HE\]](#).
- [42] S. de Mink and K. Belczynski, Merger rates of double neutron stars and stellar origin black holes: The Impact of Initial Conditions on Binary Evolution Predictions, *Astrophys. J.* **814**, 58 (2015), [arXiv:1506.03573 \[astro-ph.HE\]](#).
- [43] K. Belczynski, D. E. Holz, T. Bulik, and R. O’Shaughnessy, The first gravitational-wave source from the isolated evolution of two 40-100 Msun stars, *Nature* **534**, 512 (2016), [arXiv:1602.04531 \[astro-ph.HE\]](#).
- [44] S. Stevenson, A. Vigna-Gómez, I. Mandel, J. W. Barrett, C. J. Neijssel, D. Perkins, and S. E. de Mink, Formation of the first three gravitational-wave observations through isolated binary evolution, *Nature Commun.* **8**, 14906 (2017), [arXiv:1704.01352 \[astro-ph.HE\]](#).
- [45] M. Mapelli, N. Giacobbo, F. Santoliquido, and M. C. Artale, The properties of merging black holes and neutron stars across cosmic time, *Mon. Not. Roy. Astron. Soc.* **487**, 2 (2019), [arXiv:1902.01419 \[astro-ph.HE\]](#).
- [46] K. Breivik *et al.*, COSMIC Variance in Binary Population Synthesis, *Astrophys. J.* **898**, 71 (2020), [arXiv:1911.00903 \[astro-ph.HE\]](#).
- [47] S. S. Bavera, T. Fragos, Y. Qin, E. Zapartas, C. J. Neijssel, I. Mandel, A. Batta, S. M. Gaebel, C. Kimball, and S. Stevenson, The origin of spin in binary black holes: Predicting the distributions of the main observables of Advanced LIGO, *Astron. Astrophys.* **635**, A97 (2020), [arXiv:1906.12257 \[astro-ph.HE\]](#).
- [48] F. S. Broekgaarden, S. Justham, S. E. de Mink, J. Gair, I. Mandel, S. Stevenson, J. W. Barrett, A. Vigna-Gómez, and C. J. Neijssel, STROOPWAFEL: Simulating rare outcomes from astrophysical populations, with application to gravitational-wave sources, *Mon. Not. Roy. Astron. Soc.* **490**, 5228 (2019), [arXiv:1905.00910 \[astro-ph.HE\]](#).
- [49] S. F. Portegies Zwart and S. L. W. McMillan, Black Hole Mergers in the Universe, *ApJ* **528**, L17 (2000), [arXiv:astro-ph/9910061 \[astro-ph\]](#).
- [50] F. Antonini and M. Gieles, Merger rate of black hole binaries from globular clusters: theoretical error bars and comparison to gravitational wave data from GWTC-2, *Phys. Rev. D* **102**, 123016 (2020), [arXiv:2009.01861 \[astro-ph.HE\]](#).
- [51] F. Santoliquido, M. Mapelli, N. Giacobbo, Y. Bouffanais, and M. C. Artale, The cosmic merger rate density of compact objects: impact of star formation, metallicity, initial mass function and binary evolution, *Mon. Not. Roy. Astron. Soc.* **502**, 4877 (2021), [arXiv:2009.03911 \[astro-ph.HE\]](#).
- [52] C. L. Rodriguez, M. Morscher, B. Pattabiraman, S. Chatterjee, C.-J. Haster, and F. A. Rasio, Binary Black Hole Mergers from Globular Clusters: Implications for Advanced LIGO, *Phys. Rev. Lett.* **115**, 051101 (2015), [Erratum: *Phys. Rev. Lett.* **116**, 029901 (2016)], [arXiv:1505.00792 \[astro-ph.HE\]](#).
- [53] C. L. Rodriguez, S. Chatterjee, and F. A. Rasio, Binary Black Hole Mergers from Globular Clusters: Masses, Merger Rates, and the Impact of Stellar Evolution, *Phys. Rev. D* **93**, 084029 (2016), [arXiv:1602.02444 \[astro-ph.HE\]](#).
- [54] C. L. Rodriguez and A. Loeb, Redshift Evolution of the Black Hole Merger Rate from Globular Clusters,



- Astrophys. J. Lett.* **866**, L5 (2018), [arXiv:1809.01152 \[astro-ph.HE\]](#).
- [55] U. N. Di Carlo, N. Giacobbo, M. Mapelli, M. Pasquato, M. Spera, L. Wang, and F. Haardt, Merging black holes in young star clusters, *Mon. Not. Roy. Astron. Soc.* **487**, 2947 (2019), [arXiv:1901.00863 \[astro-ph.HE\]](#).
  - [56] K. Kremer, M. Spera, D. Becker, S. Chatterjee, U. N. Di Carlo, G. Fragione, C. L. Rodriguez, C. S. Ye, and F. A. Rasio, Populating the upper black hole mass gap through stellar collisions in young star clusters, *Astrophys. J.* **903**, 45 (2020), [arXiv:2006.10771 \[astro-ph.HE\]](#).
  - [57] I. Bartos, B. Kocsis, Z. Haiman, and S. Márka, Rapid and Bright Stellar-mass Binary Black Hole Mergers in Active Galactic Nuclei, *Astrophys. J.* **835**, 165 (2017), [arXiv:1602.03831 \[astro-ph.HE\]](#).
  - [58] S.-X. Yi and K. Cheng, Where Are the Electromagnetic-wave Counterparts of Stellar-mass Binary Black Hole Mergers?, *Astrophys. J. Lett.* **884**, L12 (2019), [arXiv:1909.08384 \[astro-ph.HE\]](#).
  - [59] Y. Yang *et al.*, Hierarchical Black Hole Mergers in Active Galactic Nuclei, *Phys. Rev. Lett.* **123**, 181101 (2019), [arXiv:1906.09281 \[astro-ph.HE\]](#).
  - [60] Y. Yang, I. Bartos, Z. Haiman, B. Kocsis, S. Márka, and H. Tagawa, Cosmic Evolution of Stellar-mass Black Hole Merger Rate in Active Galactic Nuclei, *Astrophys. J.* **896**, 138 (2020), [arXiv:2003.08564 \[astro-ph.HE\]](#).
  - [61] M. Gröbner, W. Ishibashi, S. Tiwari, M. Haney, and P. Jetzer, Binary black hole mergers in AGN accretion discs: gravitational wave rate density estimates, *Astron. Astrophys.* **638**, A119 (2020), [arXiv:2005.03571 \[astro-ph.GA\]](#).
  - [62] H. Tagawa, Z. Haiman, and B. Kocsis, Formation and Evolution of Compact Object Binaries in AGN Disks, *Astrophys. J.* **898**, 25 (2020), [arXiv:1912.08218 \[astro-ph.GA\]](#).
  - [63] H. Tagawa, B. Kocsis, Z. Haiman, I. Bartos, K. Omukai, and J. Samsing, Mass-gap Mergers in Active Galactic Nuclei, *Astrophys. J.* **908**, 194 (2021), [arXiv:2012.00011 \[astro-ph.HE\]](#).
  - [64] H. Tagawa, Z. Haiman, I. Bartos, and B. Kocsis, Spin Evolution of Stellar-mass Black Hole Binaries in Active Galactic Nuclei, *Astrophys. J.* **899**, 26 (2020), [arXiv:2004.11914 \[astro-ph.HE\]](#).
  - [65] J. Samsing, I. Bartos, D. D’Orazio, Z. Haiman, B. Kocsis, N. Leigh, B. Liu, M. Pessah, and H. Tagawa, Active Galactic Nuclei as Factories for Eccentric Black Hole Mergers, *Arxiv e-print* (2020), [arXiv:2010.09765 \[astro-ph.HE\]](#).
  - [66] T. Kinugawa, K. Inayoshi, K. Hotokezaka, D. Nakauchi, and T. Nakamura, Possible Indirect Confirmation of the Existence of Pop III Massive Stars by Gravitational Wave, *Mon. Not. Roy. Astron. Soc.* **442**, 2963 (2014), [arXiv:1402.6672 \[astro-ph.HE\]](#).
  - [67] T. Kinugawa, A. Miyamoto, N. Kanda, and T. Nakamura, The detection rate of inspiral and quasi-normal modes of Population III binary black holes which can confirm or refute the general relativity in the strong gravity region, *Mon. Not. Roy. Astron. Soc.* **456**, 1093 (2016), [arXiv:1505.06962 \[astro-ph.SR\]](#).
  - [68] T. Hartwig, M. Volonteri, V. Bromm, R. S. Klessen, E. Barausse, M. Magg, and A. Stacy, Gravitational Waves from the Remnants of the First Stars, *Mon. Not. Roy. Astron. Soc.* **460**, L74 (2016), [arXiv:1603.05655 \[astro-ph.GA\]](#).
  - [69] K. Belczynski, T. Ryu, R. Perna, E. Berti, T. Tanaka, and T. Bulik, On the likelihood of detecting gravitational waves from Population III compact object binaries, *Mon. Not. Roy. Astron. Soc.* **471**, 4702 (2017), [arXiv:1612.01524 \[astro-ph.HE\]](#).
  - [70] M. Raidal, C. Spethmann, V. Vaskonen, and H. Veermäe, Formation and Evolution of Primordial Black Hole Binaries in the Early Universe, *JCAP* **02**, 018, [arXiv:1812.01930 \[astro-ph.CO\]](#).
  - [71] A. Tanikawa, T. Yoshida, T. Kinugawa, A. A. Trani, T. Hosokawa, H. Susa, and K. Omukai, Merger Rate Density of Binary Black Holes through Isolated Population I, II, III and Extremely Metal-poor Binary Star Evolution, *Astrophys. J.* **926**, 83 (2022), [arXiv:2110.10846 \[astro-ph.HE\]](#).
  - [72] K. Hijikawa, A. Tanikawa, T. Kinugawa, T. Yoshida, and H. Umeda, On the population III binary black hole mergers beyond the pair-instability mass gap, *Mon. Not. Roy. Astron. Soc.* **505**, L69 (2021), [arXiv:2104.13384 \[astro-ph.HE\]](#).
  - [73] B. P. Abbott *et al.* (LIGO Scientific), Exploring the Sensitivity of Next Generation Gravitational Wave Detectors, *Class. Quant. Grav.* **34**, 044001 (2017), [arXiv:1607.08697 \[astro-ph.IM\]](#).
  - [74] D. Reitze *et al.*, Cosmic Explorer: The U.S. Contribution to Gravitational-Wave Astronomy beyond LIGO, *Bull. Am. Astron. Soc.* **51**, 035 (2019), [arXiv:1907.04833 \[astro-ph.IM\]](#).
  - [75] M. Evans *et al.*, A horizon study for cosmic explorer science, observatories, and community, [dcc.cosmicexplorer.org/CE-P2100003/public](#) (2021).
  - [76] M. Punturo *et al.*, The Einstein Telescope: A third-generation gravitational wave observatory, *Class. Quant. Grav.* **27**, 194002 (2010).
  - [77] M. Maggiore *et al.*, Science Case for the Einstein Telescope, *JCAP* **03**, 050, [arXiv:1912.02622 \[astro-ph.CO\]](#).
  - [78] F. Iacovelli, M. Mancarella, S. Foffa, and M. Maggiore, Forecasting the detection capabilities of third-generation gravitational-wave detectors using GWFAST, *arXiv e-prints* (2022), [arXiv:2207.02771 \[gr-qc\]](#).
  - [79] G. Pratten *et al.*, Computationally efficient models for the dominant and subdominant harmonic modes of precessing binary black holes, *Phys. Rev. D* **103**, 104056 (2021), [arXiv:2004.06503 \[gr-qc\]](#).
  - [80] G. Pratten, S. Husa, C. Garcia-Quiros, M. Colleoni, A. Ramos-Buades, H. Estelles, and R. Jaume, Setting the cornerstone for a family of models for gravitational waves from compact binaries: The dominant harmonic for nonprecessing quasicircular black holes, *Phys. Rev. D* **102**, 064001 (2020), [arXiv:2001.11412 \[gr-qc\]](#).
  - [81] C. García-Quirós, M. Colleoni, S. Husa, H. Estellés, G. Pratten, A. Ramos-Buades, M. Mateu-Lucena, and R. Jaume, Multimode frequency-domain model for the gravitational wave signal from nonprecessing black-hole binaries, *Phys. Rev. D* **102**, 064002 (2020), [arXiv:2001.10914 \[gr-qc\]](#).
  - [82] M. Hannam, P. Schmidt, A. Bohé, L. Haegel, S. Husa, F. Ohme, G. Pratten, and M. Pürrer, Simple Model of Complete Precessing Black-Hole-Binary Gravitational Waveforms, *Phys. Rev. Lett.* **113**, 151101 (2014), [arXiv:1308.3271 \[gr-qc\]](#).
  - [83] S. Husa, S. Khan, M. Hannam, M. Pürrer, F. Ohme, X. Jiménez Forteza, and A. Bohé, Frequency-domain gravitational waves from nonprecessing black-hole bina-

- ries. I. New numerical waveforms and anatomy of the signal, *Phys. Rev. D* **93**, 044006 (2016), [arXiv:1508.07250 \[gr-qc\]](#).
- [84] S. Khan, S. Husa, M. Hannam, F. Ohme, M. Pürrer, X. Jiménez Forteza, and A. Bohé, Frequency-domain gravitational waves from nonprecessing black-hole binaries. II. A phenomenological model for the advanced detector era, *Phys. Rev. D* **93**, 044007 (2016), [arXiv:1508.07253 \[gr-qc\]](#).
- [85] E. Bianchi, A. Gupta, H. M. Haggard, and B. S. Sathyaprakash, Small Spins of Primordial Black Holes from Random Geometries: Bekenstein-Hawking Entropy and Gravitational Wave Observations, *arXiv* (2018), [arXiv:1812.05127 \[gr-qc\]](#).
- [86] V. De Luca, G. Franciolini, P. Pani, and A. Riotto, Constraints on Primordial Black Holes: the Importance of Accretion, *Phys. Rev. D* **102**, 043505 (2020), [arXiv:2003.12589 \[astro-ph.CO\]](#).
- [87] N. Aghanim *et al.* (Planck), Planck 2018 results. VI. Cosmological parameters, *Astron. Astrophys.* **641**, A6 (2020), [arXiv:1807.06209 \[astro-ph.CO\]](#).
- [88] J. Skilling, Nested sampling for general Bayesian computation, *Bayesian Analysis* **1**, 833 (2006).
- [89] J. S. Speagle, DYNESTY: a dynamic nested sampling package for estimating Bayesian posteriors and evidences, *MNRAS* **493**, 3132 (2020), [arXiv:1904.02180 \[astro-ph.IM\]](#).
- [90] G. Ashton *et al.*, BILBY: A user-friendly Bayesian inference library for gravitational-wave astronomy, *Astrophys. J. Suppl.* **241**, 27 (2019), [arXiv:1811.02042 \[astro-ph.IM\]](#).
- [91] M. Vallisneri, Use and abuse of the Fisher information matrix in the assessment of gravitational-wave parameter-estimation prospects, *Phys. Rev. D* **77**, 042001 (2008), [arXiv:gr-qc/0703086](#).
- [92] C. L. Rodriguez, B. Farr, V. Raymond, W. M. Farr, T. B. Littenberg, D. Fazi, and V. Kalogera, Basic Parameter Estimation of Binary Neutron Star Systems by the Advanced LIGO/Virgo Network, *Astrophys. J.* **784**, 119 (2014), [arXiv:1309.3273 \[astro-ph.HE\]](#).
- [93] M. Pürrer and C.-J. Haster, Gravitational waveform accuracy requirements for future ground-based detectors, *Phys. Rev. Res.* **2**, 023151 (2020), [arXiv:1912.10055 \[gr-qc\]](#).
- [94] S. A. Usman, J. C. Mills, and S. Fairhurst, Constraining the Inclinations of Binary Mergers from Gravitational-wave Observations, *Astrophys. J.* **877**, 82 (2019), [arXiv:1809.10727 \[gr-qc\]](#).
- [95] H.-Y. Chen, S. Vitale, and R. Narayan, Viewing angle of binary neutron star mergers, *Phys. Rev. X* **9**, 031028 (2019), [arXiv:1807.05226 \[astro-ph.HE\]](#).
- [96] T. A. Apostolatos, C. Cutler, G. J. Sussman, and K. S. Thorne, Spin induced orbital precession and its modulation of the gravitational wave forms from merging binaries, *Phys. Rev. D* **49**, 6274 (1994).
- [97] K. K. Y. Ng, S. Vitale, W. M. Farr, and C. L. Rodriguez, Probing multiple populations of compact binaries with third-generation gravitational-wave detectors, *Astrophys. J. Lett.* **913**, L5 (2021), [arXiv:2012.09876 \[astro-ph.CO\]](#).
- [98] K. K. Y. Ng, G. Franciolini, E. Berti, P. Pani, A. Riotto, and S. Vitale, Constraining High-redshift Stellar-mass Primordial Black Holes with Next-generation Ground-based Gravitational-wave Detectors, *Astrophys. J. Lett.* **933**, L41 (2022), [arXiv:2204.11864 \[astro-ph.CO\]](#).
- [99] L. Blanchet, G. Faye, B. R. Iyer, and S. Sinha, The Third post-Newtonian gravitational wave polarisations and associated spherical harmonic modes for inspiralling compact binaries in quasi-circular orbits, *Class. Quant. Grav.* **25**, 165003 (2008), [Erratum: *Class. Quant. Grav.* **29**, 239501 (2012)], [arXiv:0802.1249 \[gr-qc\]](#).
- [100] S. Borhanian, K. G. Arun, H. P. Pfeiffer, and B. S. Sathyaprakash, Comparison of post-Newtonian mode amplitudes with numerical relativity simulations of binary black holes, *Class. Quant. Grav.* **37**, 065006 (2020), [arXiv:1901.08516 \[gr-qc\]](#).
- [101] K. K. Y. Ng, S. Vitale, A. Zimmerman, K. Chatziioannou, D. Gerosa, and C.-J. Haster, Gravitational-wave astrophysics with effective-spin measurements: asymmetries and selection biases, *Phys. Rev. D* **98**, 083007 (2018), [arXiv:1805.03046 \[gr-qc\]](#).
- [102] K. Inayoshi, R. Hirai, T. Kinugawa, and K. Hotokezaka, Formation pathway of Population III coalescing binary black holes through stable mass transfer, *Mon. Not. Roy. Astron. Soc.* **468**, 5020 (2017), [arXiv:1701.04823 \[astro-ph.HE\]](#).
- [103] B. Liu and V. Bromm, The Population III origin of GW190521, *Astrophys. J. Lett.* **903**, L40 (2020), [arXiv:2009.11447 \[astro-ph.GA\]](#).
- [104] B. Liu and V. Bromm, Gravitational waves from Population III binary black holes formed by dynamical capture, *Mon. Not. Roy. Astron. Soc.* **495**, 2475 (2020), [arXiv:2003.00065 \[astro-ph.CO\]](#).
- [105] T. Kinugawa, T. Nakamura, and H. Nakano, Chirp Mass and Spin of Binary Black Holes from First Star Remnants, *Mon. Not. Roy. Astron. Soc.* **498**, 3946 (2020), [arXiv:2005.09795 \[astro-ph.HE\]](#).
- [106] A. Tanikawa, H. Susa, T. Yoshida, A. A. Trani, and T. Kinugawa, Merger rate density of Population III binary black holes below, above, and in the pair-instability mass gap, *Astrophys. J.* **910**, 30 (2021), [arXiv:2008.01890 \[astro-ph.HE\]](#).
- [107] V. De Luca, G. Franciolini, P. Pani, and A. Riotto, The minimum testable abundance of primordial black holes at future gravitational-wave detectors, *JCAP* **11**, 039, [arXiv:2106.13769 \[astro-ph.CO\]](#).
- [108] M. Raidal, V. Vaskonen, and H. Veermäe, Gravitational Waves from Primordial Black Hole Mergers, *JCAP* **09**, 037, [arXiv:1707.01480 \[astro-ph.CO\]](#).
- [109] Z.-C. Chen and Q.-G. Huang, Merger Rate Distribution of Primordial-Black-Hole Binaries, *Astrophys. J.* **864**, 61 (2018), [arXiv:1801.10327 \[astro-ph.CO\]](#).
- [110] Z.-C. Chen and Q.-G. Huang, Distinguishing Primordial Black Holes from Astrophysical Black Holes by Einstein Telescope and Cosmic Explorer, *JCAP* **08**, 039, [arXiv:1904.02396 \[astro-ph.CO\]](#).
- [111] K. Belczynski *et al.*, The Effect of Pair-Instability Mass Loss on Black Hole Mergers, *Astron. Astrophys.* **594**, A97 (2016), [arXiv:1607.03116 \[astro-ph.HE\]](#).
- [112] M. Spera and M. Mapelli, Very massive stars, pair-instability supernovae and intermediate-mass black holes with the SEVN code, *Mon. Not. Roy. Astron. Soc.* **470**, 4739 (2017), [arXiv:1706.06109 \[astro-ph.SR\]](#).
- [113] S. E. Woosley, Pulsational Pair-Instability Supernovae, *Astrophys. J.* **836**, 244 (2017), [arXiv:1608.08939 \[astro-ph.HE\]](#).
- [114] C. L. Rodriguez, P. Amaro-Seoane, S. Chatterjee, and F. A. Rasio, Post-Newtonian Dynamics in Dense Star Clusters: Highly-Eccentric, Highly-Spinning, and Re-

- peated Binary Black Hole Mergers, *Phys. Rev. Lett.* **120**, 151101 (2018), [arXiv:1712.04937 \[astro-ph.HE\]](#).
- [115] S. Vitale, R. Lynch, R. Sturani, and P. Graff, Use of gravitational waves to probe the formation channels of compact binaries, *Class. Quant. Grav.* **34**, 03LT01 (2017), [arXiv:1503.04307 \[gr-qc\]](#).
  - [116] B. Farr, D. E. Holz, and W. M. Farr, Using Spin to Understand the Formation of LIGO and Virgo’s Black Holes, *Astrophys. J. Lett.* **854**, L9 (2018), [arXiv:1709.07896 \[astro-ph.HE\]](#).
  - [117] R. Abbott *et al.* (LIGO Scientific, Virgo), Population Properties of Compact Objects from the Second LIGO-Virgo Gravitational-Wave Transient Catalog, *Astrophys. J. Lett.* **913**, L7 (2021), [arXiv:2010.14533 \[astro-ph.HE\]](#).
  - [118] B. Abbott *et al.* (LIGO Scientific, Virgo), GWTC-1: A Gravitational-Wave Transient Catalog of Compact Binary Mergers Observed by LIGO and Virgo during the First and Second Observing Runs, *Phys. Rev. X* **9**, 031040 (2019), [arXiv:1811.12907 \[astro-ph.HE\]](#).
  - [119] R. Abbott *et al.* (LIGO Scientific, VIRGO, KAGRA), GWTC-3: Compact Binary Coalescences Observed by LIGO and Virgo During the Second Part of the Third Observing Run, ArXiv e-print (2021), [arXiv:2111.03606 \[gr-qc\]](#).
  - [120] C. Mills and S. Fairhurst, Measuring gravitational-wave higher-order multipoles, *Phys. Rev. D* **103**, 024042 (2021), [arXiv:2007.04313 \[gr-qc\]](#).